

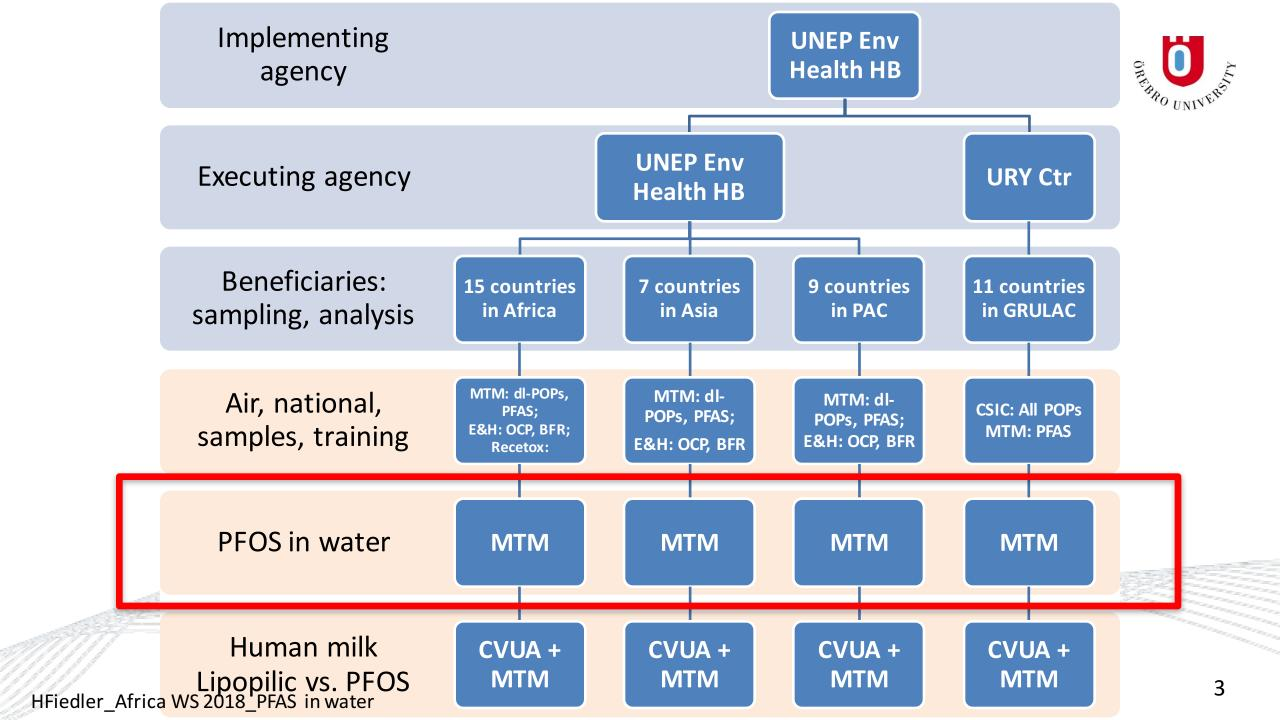
Monitoring of PFOS in water Africa region

Dr. Heidelore Fiedler
Professor, Örebro University, School of Science and Technology
MTM Research Centre
SE-701 82 Örebro, Sweden
E-mail: heidelore.fiedler@oru.se

Content



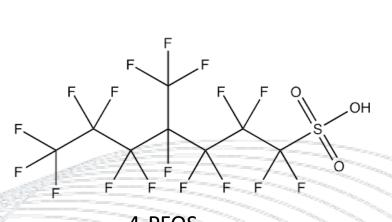
- Context
- Sampling
 - Procedures and status of samples received
- Analysis
 - Sample preparation and instrumental analysis
- Results
- Proposal
- Conclusions

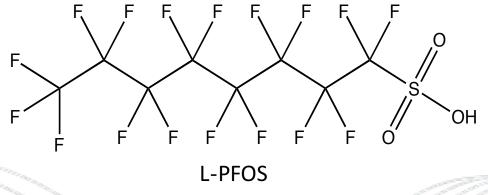


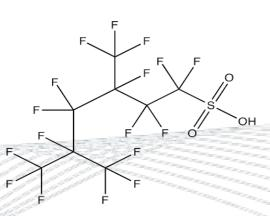
PFOS was listed in annex B in 2009



POP	Identity
Perfluorooctane sulfonic acid (PFOS)	 Single anionic compound with one linear (L-PFOS) and 89 branched isomers (theoretically; 11 found in the environment – status 2009)
	 Manufacture of PFOS via electrochemical fluorination generates mostly linear isomeric configuration, 21%-35% of the PFOS are branched isomers.







SOP for water sampling and PFAS analysis



- UNEP/GEF project 'Establishing the Tools and Methods to Include the Nine New POPs into the Global Monitoring Plan', GEF 4B97
- Laid down the frame:
 - Large rivers, estuaries
 - Dipping into water (no passive samplers)
 - 4-times per year
 - L- and br-PFOS for analysis





PFAS analysis in water for the Global Monitoring Plan of the Stockholm Convention

Set-up and guidelines for monitoring

Jana Weiss, Jacob de Boer, Urs Berger, Derek Muir, Ting Ruan, Alejandra Torre, Foppe Smedes, Branislav Vrana, Fabrice Clavien, Heidelore Fiedler

> Chemicals Branch United Nations Environment Programme (UNEP) Division of Technology, Industry and Economics


> > Genev

April 2015

Surface water monitoring steps

OREMPO UNIVERSI

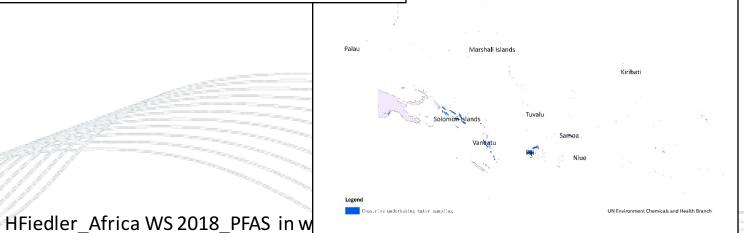
- SOP for water sampling prepared
- Highlight details in the script, and
- Verify presence of HDPE bottles in each country
 - Shipment of bottles by MTM
 - Storage of the bottles (kept in PS box and plastic bag)
 - Bucket, rope
 - Sampling on-site
 - Storage in fridge (not freezer)
 - Shipment of HDPE bottles

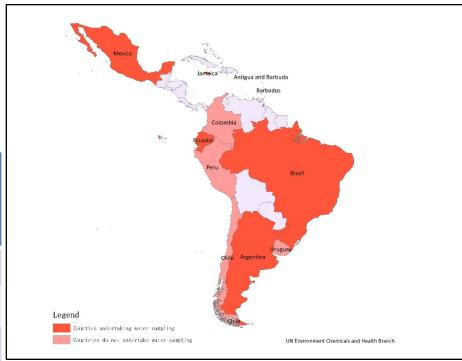


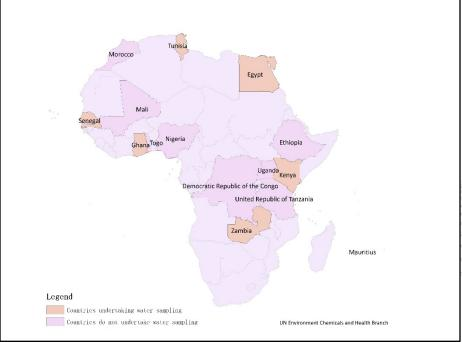
Water sampling in UNEP/GEF GMP2 projects



Project	# water sampling countries	# countries in project
Africa	6	15
Asia	2	7
Pacific Isl.	9	9
GRULAC	5	11







Sampling arrangements in 2017 (n=22) and 2018



Assignment of san	npling bottl	es for each country	No. analyses
			per year
Bottle A:	Samples	For PFOS in expert back-up laboratory	4
	1-8	PFOS (L and br)	
Bottle B	Samples	For PFOS in expert back-up laboratory	4
	1-8	PFOS (L and br)	
bottle a:	Samples	For PFOS in national laboratory	4
	1-8	PFOS (L and br)	
bottle b	Samples	For PFOS in national laboratory	4
	1-8	PFOS (L and br)	
Codes:			
Green		Analysis in expert back-up laboratory	
No Fill		Analysis in national laboratory	
Yellow		Groups of chemicals recommended for analysis	
Bottle A/bottle a		For analysis in expert back-up/national laboratory	
Bottle B/bottle b		Retained sample to be kept in the national laboratory	

Arrangements in 2018:

- no Bottles B
- no bottles b
- 1 field blank

Africa: National analysis for PFOS anticipated in Egypt and Tunisia

PFOS analysis training to be held in 2nd part of 2018

Water sampling procedures



- All water samples will be analysed by MTM Research Centre, Örebro University,
 Sweden;
- MTM Centre will:
 - Provide containers for sampling of surface water (1000 mL) and instructions
 - Clean the bucket by filling and emptying several times
 - Rinse the HDPE bottle two times with river/sea water
 - Fill one bottle (Bottle A) with water from the bucket
 - [Prepare one retained sample in Bottle B in the same way]
 - Analyse the water samples for L-PFOS, br-PFOS to report total PFOS

Example of HDPE bottles for water sampling





HFiedler Africa WS 2018 PFAS in water



Custom's letter







Shipment was successful: All boxes/bottles received





Note



Whom it may concern for customs clearance

Dr. Heidelore Fiedler, School of Science and Technology; Örebro University

Coordinator of UNEP/GMP2 project for water sampling

Materials for UN capacity building project

Recipient: Ministry of National Resources and Environment - Samoa

Örebro University, MTM Research Centre is implementing a capacity building project for the United Nations Environment Programme (UNEP) and is shipping empty plastic bottles to the above-mentioned partner institution. The plastic bottles will be used for water sampling according to a UNEP-approved

Technical description of the materials:

- 2 sterile bottle made of high density polyethylene (HDPE) (1 L)

The content of this shipment does not pose any threat to human health. The total commercial value of the content is EUR 5 maximum (EUR 2.50 for each HDPE bottle).

To avoid further delays, my contact information is listed below.

Hridle

Professor of Chemistry Örebro University, School of Science and Technology Fakultetsgatan 1 SE-701 82 Örebro, Sweden Tel.: +46 (13) 303-153 Mobile phone: +46 (72) 5785129 E-mail: Heidelore.fiedler@oru.se

HFiedler_Africa WS 2018_PFAS in wate

Sampling procedure



- Upon arrival at the sampling location, remove the aluminium foil from the bucket. Rinse the bucket at least three times with sea/lake/river water from the sampling site;
- Fill-up the first two bottles (labelled as Bottle 'A' and Bottle 'B') with water from the bucket and discard the water from the bottles;
- Repeat once more;
- Take a fresh new water sample with the bucket and this time fill the two plastic bottles (labelled as Bottle 'A' and Bottle 'B') until the neck of the bottle; keep these fillings as the sample, and seal the bottles carefully with the cap; put it bag in the PE plastic bag;
- Store the bottles in the plastic container and place the ice packs. Close the container until arrival at the laboratory;
- Repeat the above steps if samples are needed for the national laboratory (labelled as bottle 'a' and bottle 'b').
- After sampling, store the bucket in the PE bag it came in;
- Please record additional parameters such as in relation to location, sampling personnel, etc.

Sampling materials



Sampling equipment: Metal bucket (20 L/10 L)

Clean plastic bottles, HDPE (1 L)

Plastic bag for sampling bottle

Plastic container for transport of bottles

PE plastic bag for transport of bucket

Ice (packs)

Rope/pole



Personnel / auxiliary materials:

Gloves Log book

Water-proof pen





Preparation of bucket (by national laboratory in the laboratory)



10 L/20 L metal bucket (clean)

Wrap the mouth of the bucket with aluminium foil (see photo) and place the clean bucket into a PE plastic bag until use

Repeat this procedure before each sampling event



The label is a unique identifier for the following:

Country = Egypt

Sample to be analysed in the international expert laboratory (MTM) since all letters related to the country are capitalized and bottle is 'A' (= for shipment and analysis)

Sampling date = end of season 1 in the year 2017 = 31 March 2017

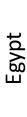
Practical issues - sampling







Tunisia





Jamaica



HFiedler Africa WS 2018 PFAS in water



Water monitoring progresses well and smoothly;

- New HPDE sampling bottles were sent by MTM in April for 2018 campaign;
- No obstacles at customs;
- "Issue": requirement of "open" water could not be maintained in Mongolja.

15

National information, e.g., Tunisia and Zambia



Sampling code	Site/Location	GPS coordinates of site (latitude/longitude)	Bottle	Weather observation	Water temperature (°C)		persons who ok sampling	Sampling date	Time - from:	Time - to:	Place where sample stored until analysis	_	Shipment date to laboratory
ZMB-A (2017-1)	Kafue/Zambezi	15° 56′ 60.2 S	Α	Clear sky with few clouds, no	26.3	CHRISPIN	CHRISTOPHER	2-Apr-2017	14:30	15:00	ZAMBIA ENVIRONMENTAL	Fridge	5-Apr-2017
ZMB-B (2017-1)	Confluence	28° 54′ 85.6 E	В	rain	20.5	SIMWANZA	KANEMA	2-Apr-2017	14.50	15.00	MANAGEMENT	riiuge	
ZMB-A (2017-2)	Kafue/Zambezi		A					20 lun 2017					
ZMB-B (2017-2)	Confluence		В					30-Jun-2017					

Nom de site	Туре	Type d'échantillonnage	Longitude	Latitude	Altitude
Oued Madjerda	Eau de surface	Instantané	010° 08′24.2″E	37° 01′ 16.6″ N	± 4 m
Sur le pont de Kalaat Andalous					

Present status of water samples (2017)

Africa: All samples received

Country name	ISO_3	Campaig	n 1	Campa	ign 2	Camp	paign 3	Campaig	n 4	Blank	Sul	ototal
		Sample ID	Date arrived	Date arrived	#	target						
Africa		6	6	6	6	6	6	6	6	3	24	24
Egypt	EGY	EGY-A (2017-1)	2017-12-20	EGY-A (2017-2)	2017-12-20	EGY-A (2017-3)	2017-12-20	EGY-A (2017-4)	2018-01-05	2018-01-05	4	4
Ghana	GHA	GHA-A (2017-1)	2017-05-03	GHA-A (2017-2)	2017-07-12	GHA-A (2017-3)	2017-10-09	GHA-A (2017-4)	2018-01-15	2018-01-15	4	4
Kenya	KEN	KEN-A (2017-1)	2017-10-25	KEN-A (2017-2)	2017-10-25	KEN-A (2017-3)	2017-10-25	KEN-A (2017-4)	2018-06-14		4	4
Senegal	SEN	SEN-A (2017-1)	2017-06-31	SEN-A (2017-2)	2017-06-31	SEN-A (2017-3)	2017-12-28	SEN-A (2017-4)	2017-12-28		4	4
Tunisia	TUN	TUN-A (2017-1)	2018-01-11	TUN-A (2017-2)	2018-01-11	TUN-A (2017-3)	2018-01-11	TUN-A (2017-4)	2018-01-11	2018-01-11	4	4
Zambia	ZMB	ZMB-A (2017-1)	2017-04-10	ZMB-A (2017-2)	2017-07-12	ZMB-A (2017-3)	2017-10-13	ZMB-A (2017-4)	2018-01-08		4	4
Asia		2	1	2	1	2	2	2	2	1	6	8
Mongolia	MNG	MNG-A (2017-1)	2017-07-24	MNG-A (2017-2)	2017-07-24	MNG-A (2017-3)	2017-10-24	MNG-A (2017-4)	2018-05-16		4	4
Vietnam	VNM	VNM-A (2017-1)	Void	VNM-A (2017-2)	Void	VNM-A (2017-3)	2017-10-23	VNM-A (2017-4)	2018-01-15	2018-01-15	2	4
Pacific Islands		9	2	9	1	9	5	9	4	2	12	36
Fiji	FJI	FJI-A (2017-1)	Void	FJI-A (2017-2)	Void	FJI-A (2017-3)	Void	FJI-A (2017-4)	2018-01-24		1	4
Kiribati	KIR	KIR-A (2017-1)	2018-07-05	KIR-A (2017-2)	Void	KIR-A (2017-3)	2018-07-05	KIR-A (2017-4)	2018-07-05		3	4
Marshall Islands	MHL	MHL-A (2017-1)	Void	MHL-A (2017-2)	Void	MHL-A (2017-3)	Void	MHL-A (2017-4)			0	4
Niue	NIU	NIU-A (2017-1)	Void	NIU-A (2017-2)	Void	NIU-A (2017-3)	2017-12-08	NIU-A (2017-4)			1	4
Palau	PLW	PLW-A (2017-1)	2017-04-10	PLW-A (2017-2)	2017-07-24	PLW-A (2017-3)	2017-10-05	PLW-A (2017-4)			3	4
Samoa	WSM	WSM-A (2017-1)	Void	WSM-A (2017-2)	Void	WSM-A (2017-3)	Void	WSM-A (2017-4)			0	4
Solomon Islands	SLB	SLB-A (2017-1)	Void	SLB-A (2017-2)	Void	SLB-A (2017-3)	2018-05-11	SLB-A (2017-4)	2018-05-11	2018-05-11	2	4
Tuvalu	TUV	TUV-A (2017-1)	Void	TUV-A (2017-2)	Void	TUV-A (2017-3)	Void	TUV-A (2017-4)	2018-02-13	2018-02-13	1	4
Vanuatu	VUT	VUT-A (2017-1)	Void	VUT-A (2017-2)	Void	VUT-A (2017-3)	2017-11-15	VUT-A (2017-4)			1	4
GRULAC		5	5	5	5	5	5	5	5	1	20	20
Argentina	ARG	ARG-A (2017-1)	2017-04-03	ARG-A (2017-2)	2017-07-11	ARG-A (2017-3)	2017-10-24	ARG-A (2017-4)	2018-03-14		4	4
Brazil	BRA	BRA-A (2017-1)	2017-04-24	BRA-A (2017-2)	2017-07-18	BRA-A (2017-3)	2017-10-13	BRA-A (2017-4)	2018-01-26		4	4
Ecuador	ECU	ECU-A (2017-1)	2017-06-08	ECU-A (2017-2)	2017-09-04	ECU-A (2017-3)	2017-10-26	ECU-A (2017-4)	2018-02-06		4	4
Jamaica	JAM	JAM-A (2017-1)	2017-04-10	JAM-A (2017-2)	2017-07-11	JAM-A (2017-3)	2017-10-05	JAM-A (2017-4)	2018-01-10	2018-01-10	4	4
Mexico	MEX	MEX-A (2017-1)	2017-04-10	MEX-A (2017-2)	2017-07-11	MEX-A (2017-3)	2017-10-09	MEX-A (2017-4)	2018-01-08		4	4
		22	14	22	13	22	18	22	17	7	62	88
		Target	actual	Target	actual	Target	actual	Target	actual		7	<mark>′0%</mark>

Present status of water samples (2018)



TUN and ZMB already sent 2 samples

Country name	ISO_3	Campaig	gn 1	Campa	ign 2	Cam	paign 3	Campai	gn 4	Blank	Sul	btotal
		Sample ID	Date arrived	Date arrived	#	target						
Africa		6	4	6	2	6	0	6	0	1	6	24
Egypt	EGY	EGY-A (2018-1)		EGY-A (2018-2)		EGY-A (2018-3)		EGY-A (2018-4)			0	4
Ghana	GHA	GHA-A (2018-1)	2018-04-09	GHA-A (2018-2)		GHA-A (2018-3)		GHA-A (2018-4)			1	4
Kenya	KEN	KEN-A (2018-1)	2018-06-14	KEN-A (2018-2)		KEN-A (2018-3)		KEN-A (2018-4)			1	4
Senegal	SEN	SEN-A (2018-1)		SEN-A (2018-2)		SEN-A (2018-3)		SEN-A (2018-4)			0	4
Tunisia	TUN	TUN-A (2018-1)	2018-05-09	TUN-A (2018-2)	2018-07-19	TUN-A (2018-3)		TUN-A (2018-4)		2018-07-19	2	4
Zambia	ZMB	ZMB-A (2018-1)	2018-04-09	ZMB-A (2018-2)	2018-07-10	ZMB-A (2018-3)		ZMB-A (2018-4)			2	4
Asia		2	2	2	0	2	0	2	0	0	2	8
Mongolia	MNG	MNG-A (2018-1)	2018-05-16	MNG-A (2018-2)		MNG-A (2018-3)		MNG-A (2018-4)			1	4
Vietnam	VNM	VNM-A (2018-1)	2018-04-26	VNM-A (2018-2)		VNM-A (2018-3)		VNM-A (2018-4)			1	4
Pacific Islands		9	3	9	2	9	0	9	0	1	5	36
Fiji	FJI	FJI-A (2018-1)		FJI-A (2018-2)		FJI-A (2018-3)		FJI-A (2018-4)			0	4
Kiribati	KIR	KIR-A (2018-1)		KIR-A (2018-2)		KIR-A (2018-3)		KIR-A (2018-4)			0	4
Marshall Islands	MHL	MHL-A (2018-1)		MHL-A (2018-2)		MHL-A (2018-3)		MHL-A (2018-4)			0	4
Niue	NIU	NIU-A (2018-1)		NIU-A (2018-2)		NIU-A (2018-3)		NIU-A (2018-4)			0	4
Palau	PLW	PLW-A (2018-1)		PLW-A (2018-2)		PLW-A (2018-3)		PLW-A (2018-4)			0	4
Samoa	WSM	WSM-A (2018-1)		WSM-A (2018-2)		WSM-A (2018-3)		WSM-A (2018-4)			0	4
Solomon Islands	SLB	SLB-A (2018-1)	2018-05-11	SLB-A (2018-2)		SLB-A (2018-3)		SLB-A (2018-4)			1	4
Tuvalu	TUV	TUV-A (2018-1)	2018-05-02	TUV-A (2018-2)	2018-07-10	TUV-A (2018-3)		TUV-A (2018-4)		2018-07-10	2	4
Vanuatu	VUT	VUT-A (2018-1)	2018-05-16	VUT-A (2018-2)	2018-07-18	VUT-A (2018-3)		VUT-A (2018-4)			2	4
GRULAC		5	5	5	3	5	0	5	0	0	8	20
Argentina	ARG	ARG-A (2018-1)	2018-04-23	ARG-A (2018-2)	2018-07-10	ARG-A (2018-3)		ARG-A (2018-4)			2	4
Brazil	BRA	BRA-A (2018-1)	2018-04-13	BRA-A (2018-2)		BRA-A (2018-3)		BRA-A (2018-4)			1	4
Ecuador	ECU	ECU-A (2018-1)	2018-07-05	ECU-A (2018-2)	2018-07-18	ECU-A (2018-3)		ECU-A (2018-4)			2	4
Jamaica	JAM	JAM-A (2018-1)	2018-04-13	JAM-A (2018-2)	2018-07-10	JAM-A (2018-3)		JAM-A (2018-4)			2	4
Mexico	MEX	MEX-A (2018-1)	2018-05-02	MEX-A (2018-2)	The sales	MEX-A (2018-3)		MEX-A (2018-4)			1	4
		22	14	22	7	22	0	22	0	2	21	88
1 1 1 1 1 1 1 1 1 1 1 1 1 1 1 1 1 1 1		Target	actual	Target	actual	Target	actual	Target	actual		2	24%

Chemical analysis



- Water samples were first ultrasonicated for 10 min and transferred to a beaker;
- 4 mL of methanol (MeOH) added to the original bottle to remove any PFOS that might have adsorbed onto the wall of the bottle;
- 4 mL of MeOH was collected and split equally to a polypropylene beaker (PP) containing 500 mL of the
 water sample for extraction and the original bottle contained the remaining 500 mL of the water
 samples;
- Solid phase extraction (SPE) cartridge with weak anion exchange capacity (Oasis WAX cartridge, 150 mg, 30 μm, Waters, MA, USA) was used for extracting PFOS in the water samples;
- Extraction procedure followed ISO method (ISO25101)
 - Before extraction, 0.1 pg of mass-labelled internal standard was spiked into the sample; whereas 0.1
 pg of mass-labelled recovery standard was spiked into the sample before instrumental analysis.

Instrumental analysis

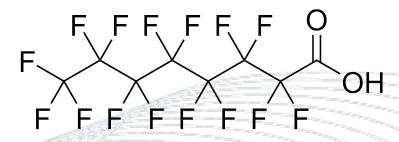


- Separation and quantification of PFOS was performed on liquid chromatograph coupled to a tandem mass spectrometer (Acquity Ultra Performance Liquid Chromatograph (UPLC) and a Xevo TQ S mass spectrometer, Waters, MA, USA) in negative ionization mode;
- Reversed phase column (Waters BEH column, 100 x 2.1, 1.7 μ m) was used for chromatographic separation; the column temperature was kept at 50 $^{\circ}$ C.
 - Mobile phases were A: 2 mM ammonium acetate (70/30: Water/MeOH) and B: 2 mM ammonium acetate in MeOH.
- Standards of PFOS containing L- and br-PFOS (3,4,5-, 6,2 PFOS) used for quantification;
- Two procedure blanks were conducted in each batch of extraction and recoveries of PFOS in the samples were $90\% \pm 20\%$.

Next POPs? Analytes and matrices

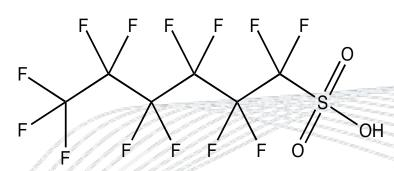


	Air	Human Milk	Human Blood	Water		
Perfluorooctanesulfonic acid (PFOS)	PFOS (linear and branched PFOS)					
	POPs under review for listing					
Perfluorooctanoic acid (PFOA)	PFOA PFOA PFOA					
Perfluorohexanesulfonic acid (PFHxS)	PFHxS	PFHxS	PFHxS	PFHxS		



Perfluorooctanoicacid

HFiedler_Africa WS 2018_PFAS in water



Perfluorohexane sulfonic acid

PFAS considered for listing in Stockholm Convention



- PFOA and PFHxS under review by the POPRC
- Listing into annexes A/B possible:
 - PFOA at COP-9 in 2019
 - PFHxS at COP-10 in 2021
- Proposal:
 - MTM Research Centre to expand the present analytes (L- and br-PFOS) by PFOA and PFHxS to have early information as to (possible) new POPs
 - Have input into the GMP guidance documents as to the congeners and isomers to be analyzed
 - To be included into future interlab assessments
 - Countries to make an informed decision at COPs.

Analytical standards



Native compounds

Solution A		Conc. g/mL	
Human milk Water (others)	BrPFOSK (L-PFOS)	1	For training and priority analysis, Stockholm Convention
	L-PFOSA	1	
	L-PFOA	1	
	L-PFBS	1	
	L-PFHxS	1	
	L-PFDS	1	
	PFBA	1	
	PFPeA	1	F
	PFHxA	1	Extra package for
	PFHpA	1	human milk/biota and
	PFNA	1	water
	PFDA	1	
	PFUdA	1	
	PFDoA	1	
	PFTrDA	1	
	PFTDA	1	
	6:2 FTS	1	
Product Coc e:	UNEP-PFAS-SOLN. A		

Solution B	,	Conc. g/mL	
Air	N-MeFOSA	2	
	N-EtFOSA	2	For training and
	N-MeFOSE	2	analysis of air samples
	N-EtFOSE	2	
			The second secon
Product Code:	UNEP-PFAS-SOLN. B		The state of the s

Labelled compounds

Extraction Mix A		Conc. g/mL
	M8PFOS	1
	M8FOSA-I	1
	M8PFOA	1
	M3PFBS	1
	M3PFHxS	1
	MPFBA	1
	M5PFPeA	1
	M5PFHxA	1
	M4PFHpA	1
	M9PFNA	1
	M6PFDA	1
	M7PFUdA	1
	MPFDoA	1
	M2PFTeDA	1
	M2-6:2 FTS	1
Product Code:	UNEP-PFAS-EXT. A	

Extraction mix B		Conc. g/mL
	d-N-MeFOSA	2
The state of the s	d9-N-EtFOSE	2
The state of the s		
Product Code:	UNEP-PFAS-EXT. B	

Labelled compounds

Injection mix A		Conc. g/mL
	MPFOS	1
	M2PFOA	1
	MPFHxS	1
	M3PFBA	1
	M3PFPeA	1
	MPFHxA	1
	MPFNA	1
	MPFDA	1
	MPFUdA	1
Product Code:	UNEP-PFAS-INJ.A	

Injection mix B		Conc. g/mL
	d-N-EtFOSA-M	2
	d7-N-MeFOSE	2
Product Code:	UNEP-PFAS-INJ.B	

Conclusions



- Proposed methods (as per guidance documents) proved successful and applicable;
- Water sampling in Africa progresses (very) well;
- No issues with customs, sample receipt at MTM Örebro University on-track;
- Analytical methods for L- and br-PFOS robust and established; amended to include more PFAS;
- Indicative water samples from all regions have been analyzed:
 - L- and br-PFOS were found in all samples
 - In general, concentrations are low with a maximum of 3.24 ng/L for total PFOS (2.46 ng/L for L-PFOS and 0.77 ng/L for br-PFOS)
- Last sampling date will be at/around 2018-12-31;
- Proposal to include the PFAS candidates PFOA and PFHxS into analysis at no additional costs for the Africa UNEP/GEF GMP2 project.



Thank you

HFiedler_Africa WS 2018_PFAS in water