Cover note

Introduction

The second session of the United Nations Environment Assembly in May 2016 approved the following strategic planning documents:

- Medium-Term Strategy for 2018-2021 to describe the key challenges and issues in the global environment, how UN Environment Programme coordinates actions and resources to build on its strengths, respond to lessons learned, and through a business model, use pivot points to multiply the effectiveness of effort. Using outcome maps, the medium-term strategy outlines the logical chain of results to move from the situation at the time of development to outcomes and impacts in 2030, in line with the Sustainable Development Goals and Agenda 2030.
- Programme of Work & Budget for 2018–2019 to build on the Medium-Term Strategy, setting out sub-programmes with associated operational strategies, key outputs, budgets and targets for the first two years of implementation.

In line with the strategic planning cycle initiated with the approval of the current Medium-Term Strategy in 2016, the second session of the United Nations Environment Assembly of UN Environment Programme also requested, in Resolution 20, paragraph 21, that UN Environment Programme develops a Programme of Work for 2020-2021, based on the approved Medium-Term Strategy 2018-2021 and building on the Programme of Work 2018-2019.

This document presents a draft Programme of Work for 2020-2021 builds on the previous version discussed with the Committee of Permanent Representatives in September 2018. It now also includes performance targets, key deliverables, and more detail on the budget.

1

UNITED NATIONS

EP

United Nations Environment Assembly of the United Nations Environment Programme UNEP/EA.4/4 Distr.: General x March 2019 Original: English



United Nations Environment Assembly of the United Nations Environment Programme Second session Nairobi, xx March 2019 Item 5 (c) of the provisional agenda* Medium-term strategy, programme of work and budget, and other administrative and budgetary issues: proposed programme of work and budget for the biennium 2020–2021

Proposed programme of work and budget for the biennium $2020\hbox{--}2021$

Report of the Executive Director

Summary

The present report sets out the proposed programme of work and budget for the biennium 2020–2021, reflecting the outcome of consultations with the Committee of Permanent Representatives to the United Nations Environment Programme. Without prejudice to further work that might be undertaken by the Committee of Permanent Representatives on this matter, the proposed programme of work and budget are being submitted to the United Nations Environment Assembly for its consideration.

Contents

	Report of the Executive Director	2
I.	Report of the Executive Director	4
	A. Overall orientation	4
	B. Overview of resources	
II.	Policymaking organs	
III.	Executive direction and management	
IV.	Programme of work	27
	Climate change	3(
	Resilience to disasters and conflicts	
	Healthy and productive ecosystems	
	Environmental governance.	
	Chemicals, waste and air quality	
	Resource efficiency	62
	Environment under review.	
V.	Programme management and support	
	Outputs Error! Booki	nark not defined.
	Recommendations of the United Nations Board of Auditors	
	Error! Bookmark not defined.	
	Evaluation plan for the period 2020_2021	120

I. Introduction

0. The Executive Director of the United Nations Environment Programme (UNEP) hereby submits the programme of work for the biennium 2020–2021 for approval by the United Nations Environment Assembly to the UN Environment Programme at its fourth session, in March 2019. The programme of work is guided by the medium-term strategy for the period 2018–2021. Whereas the medium-term strategy provides a long-term perspective (through outcomes mapped to 2030, with a strategic focus on the 2018–2021 period), the programme of work for the biennium 2020–2021 provides the detailed elements of what the UN Environment Programme will deliver during the second half of the strategy and how performance will be measured.

A. Overall orientation

- 1. The UN Environment Programme is responsible for leading and coordinating action on environmental matters within the United Nations system. The mandate for the UN Environment Programme derives from General Assembly resolution 2997 (XXVII). The governing body of the UN Environment Programme further clarified the mandate of the UN Environment Programme in its decision 19/1, setting out the Nairobi Declaration on the Role and Mandate of the United Nations Environment Programme, which was subsequently endorsed by the General Assembly in the annex to its resolution S/19-2 in 1997, and further reaffirmed by resolutions 53/242 in 1999 and 66/288 and 67/213 in 2012.
- 2. The UN Environment Programme will, within its mandate, promote environmental sustainability while contributing to a balanced integration of the economic, social and environmental dimensions of sustainable development. In September 2015, in resolution 70/1, the General Assembly adopted the outcome document of the United Nations summit for the adoption of the post-2015 development agenda, "Transforming our world: the 2030 Agenda for Sustainable Development". The synthesis report of the United Nations Secretary-General on the post-2015 agenda" The road to dignity by 2030: ending poverty, transforming all lives and protecting the planet", points to a strategic shift in sustainable development for a "truly universal and transformational course". This strategic shift also acknowledges the integrated nature of the challenges that countries face (e.g., gender equality, unemployment, income inequality, social exclusion, lack of environmental safeguards) and defines a new paradigm for sustainable development in which the environment is no longer treated in a silo.
- 3. The Second Session of UN Environment Assembly convened in May 2016 and adopted a resolution on "Delivering on the 2030 Agenda for Sustainable Development," Where the universal membership UN Environment Assembly committed to contributing to the effective implementation of the environmental dimension of the 2030 Agenda for Sustainable Development in an integrated manner, through setting the global environmental agenda, providing overarching policy guidance and defining policy responses to address emerging environmental challenges, undertaking policy review, dialogue and exchange of experiences, fostering partnerships for achieving environmental goals and resource mobilization. The second session of the UN Environment Assembly considered and guided UN Environment Programmes's alignment of its strategic planning with the 2030 Agenda and its 17 SDGs through the Medium Term for 2018-21 which forms the framework for this Programme of Work and Budget. Thus, setting out a critical role for both the UN Environment Assembly and the UN Environment Programme in supporting countries to achieve the environmental dimension of sustainable development.
- 4. The medium-term strategy for the period 2018–2021 builds on the outcome document of the United Nations Conference on Sustainable Development, "The future we want", and the 2030 Agenda for Sustainable Development adopted in September 2015. The medium-term strategy puts people at the centre of sustainable development, promoting human well-being and meeting the needs of present and future generations without degrading the environment or exceeding the planet's regenerative capacity. Science is fundamental in providing answers to address some of the most pressing sustainability issues of the twenty-first century. Strengthening the science-policy interface in a consistent way across the SDGs to inform society of the risks as well as the opportunities of new developments is therefore at the heart of the work of the UN Environment Programme and embedded across this Programme of Work The medium-term strategy for the period 2018–2021 provides a stepping stone towards a vision of 2030 in which men, women and children live on a healthier planet.

General Assembly resolution 66/288, annex.

- In order to achieve this ambitious 2030 vision, the UN Environment Programme will, as the leading global environmental authority, promote the coherent implementation of the environmental dimension of sustainable development within the United Nations system and serve as an authoritative advocate for the sustainable development within the United Nations system and serve as an authoritative advocate for the global environment. The UN Environment Programme will also meet the particular needs of regions and countries by tailoring work to address their diverse environmental challenges, from addressing their varying vulnerability to climate change and disasters to improving ecosystem health, resource efficiency and air quality. Such activities will also help countries in implementing the environmental dimension of the 2030 Agenda, the resolutions of the United Nations Environment Assembly, the multilateral environmental agreements and the plans, resolutions and decisions of their conferences of the parties, as well as internationally agreed global environmental goals. ² The medium-term strategy for the period 2018–2021 also takes into account regional priorities and emerging issues identified through global and regional forums; ³ the Global Environment Outlook (GEO) process and onther assessments; the UN Environment Programme environmental foresight process; and consultations with major groups and stakeholders. The strategy aims to make the most of the comparative advantage of the UN Environment Programme, which is to provide an environmental lens through which to view, understand and advise on sustainable development.
- $6. \quad \text{The UN Environment Programme will deliver this work within the context of seven priority areas for the biennium 2020–2021:}$

 - Climate change; Resilience to disasters and conflicts; Healthy and productive ecosystems;

 - (d)
 - Environmental governance; Chemicals, waste and air quality; (e)
 - (f) Resource efficiency; Environment under review

Lessons Learnt

As outlined above, this Programme of Work and Budget for 2020-2021 forms the second biennium of the Medium Term Strategy 2018-2021, which set out the overall strategic direction and expected accomplishments. However, there have been a number of improvements in 2020-2021 building on lessons

Climate change. Ecosystem-based adaptation will continue to be central to UN Environment Programme's work on climate resilience, as guided by United Nations Environment Assembly Resolution 1/8. With only approximately 17 per cent of global climate finance directed towards ecosystem-based adaptation, the focus will be to accelerate adaptation solutions and measure adaptation effectiveness. To achieve this, UN Environment Programme together with Dutch, Japanese and other governments established the Global Centre of Excellence on Adaptation. In addition, UN Environment Programme will scale up work on innovative financing mechanisms, building on previous success. The work on natural mitigation will also be expanded beyond forests to include peatlands as well as others.

asters and conflicts. Previously the subprogramme had two streams of work on risk reduction and Disasters and connicts. Previously the supprogramme nad two streams of work on risk reduction and recovery. One lesson learnt is the need to be more responsive to country needs in supporting their journey to resilience, with increasing demand for post crisis assessments. We now have three streams of work, where the recovery stream has been split into short recovery and longer-term rehabilitation. In addition, our risk reduction component has expanded to pay particular attention to addressing the causes and consequences of environmental security, through work geared towards understanding and identifying emerging environmental

Healthy and productive ecosystems. The 2030 impact for the subprogramme is to promote healthy ecosystems in order to provide a secure supply of ecosystem services and goods for human wellbeing.

Building on lessons from UN Environment Programme's performance management, this subprogramme will take on a more integrated approach to ecosystem management - which will better position the subprogramme

² These are also known as global environmental goals. The compilation of these goals is ongoing and is available at

These are also known as global environmental goals. The compilation of these goals is ongoing and is available at http://geg.informea.org.

Including the Addis Ababa Action Agenda of the Third International Conference on Financing for Development, Islanbul Programme of Action for the Least Developed Countries for the Decade 2011–2020, Vienna Programme of Action for Landlocked Developing Countries for the Decade 2014–2024 and the SIDS Accelerated Modalities of Action (SAMOA) Pathway.

to support countries in delivering the 2030 Agenda. The subprogramme has shifted from the sectoral approach where focus was on terrestrial and aquatic production, marine issues and enabling environment, to two streams focusing on the short and long term. In the short to medium term, UN Environment Programme will strengthen tools such as the inclusive wealth index, to support countries in valuing their natural capital. In the longer term, UN Environment Programme will provide curricula to universities on ecosystem management thinking, so that future graduates would have the capability to make decisions that embed ecosystem management thinking leading to the 2030 impact.

Environmental governance. For the subprogramme to be better positioned to integrate its work and support country delivery, there needs to be more coherent national work on United Nations Development Assistance Frameworks, Law and Powerly and Environment initiatives and environmental sustainability.

Chemicals, waste and air quality. The subprogramme has responded to Member States' request to include air quality as a key issue. In addition, key elements of the outcome document of the third United Nations Environment Assembly on pollution have been embedded into the subprogramme. Furthermore, the entry into force of the Minamata Convention on Mercury on 16 August 2017 and the Kigali Amendment on 1 January 2019 are major milestones towards the sound management of chemicals, waste and improving air quality, and have also been incorporated into the subprogramme for 2020-2021.

Resource efficiency. The alignment to the Sustainable Development Goals has been further strengthened down to the indicator level since this subprogramme directly delivers on a range of indicators. While the overall results framework, expressed through the expected accomplishments and associated indicators, remains largely unchanged, several adjustments to the indicators and units of measure have been undertaken to strengthen overall results and impact monitoring. Several sectoral indicators under Expected Accomplishment (b) have been merged so as to rationalize reporting. However, progress for various sectors will be tracked and reported in a disaggregated manner. Several units of measure have been adjusted to better integrate with Sustainable Development Goal indicators.

Environment under review. The subprogramme tweaked some of the indicators to focus more on the Sustainable Development Goals since the approval of the global indicator framework in 2017.

C. Overview of resources

- 7. The proposed overall budget, comprising the Environment Fund, trust and earmarked funding, global trust funds, programme support costs and the regular budget of the United Nations is \$910 million. The budget for 2020–2021 proposes a reduction in staff costs under Environment Fund resources of \$6.2 million compared to the 2018-2019 budget.
- 8. The proposed budget provides for increases in earmarked funding of 77 million and global trust funds funding of 110 million. The projected increases align with historical trends in income and expenditures that enabled UN Environment Programme not only to deliver on its mandates but also to exceed many targets in the previous biennium. Thus, the level of ambition of the programme of work for the biennium 2020–2021 represents a more realistic alignment between the expected income and income to be realized over those years. The projected increase in earmarked funding will generate additional programme support resources of \$5 million, which will cover the additional operational costs required to support the management of these funds.
- 9. Table 1 (a) shows the high-level budget by funding source. The figures for the regular budget appropriation have been revised in line with General Assembly resolution72/263 which allocated an amount of 39,603,700 to UN Environment Programme for the 2018-2019 biennium. This level of appropriation factored the abolishing of one P-2 position.

Table 1 (a) Total financial resource requirements by funding category: 2018-2019 and 2020–2021

	Financial Resources (thousands of United States dollars)				
Category	2018-2019	Changes	2020-2021		
A. Environment fund					
Post	118,200	(6,200)	112,000		
Non-post	138,800	(62,400)	76,400		
Fund Programme reserve	14,000	(2,400)	11,600		
Subtotal A	271,000	(71,000)	200,000		
B. Trust and earmarked funds					
Post	205.000	77.000	108,900		
Non-post	305,000	77,000	273,100		
Subtotal B	305,000	77,000	382,000		
C. Global trust funds					
Post	140,000	110,000	33,900		
Non-post	140,000	110,000	216,100		
Subtotal C	140,000	110,000	250,000		
D. Programme support costs					
Post	33,000	5,000	20,900		
Non-post	33,000	5,000	17,100		
Subtotal D	33,000	5,000	38,000		
E. Regular Budget					
Post	36,170	-	36,170		
Non-post	3,434	-	3,434		
Subtotal E	39,604	-	39,604		
Total (A+B+C+D+E)	788,604	121,000	909,604		

Notes: The 2020-2021 budget provides breakdown by post and non-post category for all funding sources as compared to only the Environment Fund and Regular Budget in 2018-2019.

Table 1 (b) provides information on projected staffing by funding sources. The figures for 2018-2019
are those approved by the United Nations Environment Assembly, except for the regular budget, which has
been revised in the light of General Assembly resolution 72/263.

Table 1 (b) Total human resource requirement by funding category: 2018–2019 and 2020-2021

Category -	Staffing resources (number of posts)				
Calegory	2018-2019	Changes	2020-2021		
A. Environment Fund	426	(4)	422		
B. Trust and earmarked funds	195	179	374		
C. Global trust funds	62	72	134		
D. Programme support costs	76	14	90		
E. Regular budget	116	(3)	113		
$Total\;(A+B+C+D+E)$	875	258	1,133		

- 11. Overall, the budget will increase by 121 million (15 per cent) in 2020-2021 over 2018-2019. The Environment Fund budget is decreased to \$200 million while the major budget increases are expected from earmarked funds from 304.6 million to 382 million in 2020-2021 as well as from Global trust funds by \$110 million, to bring the new total in 2020-2021 to \$250 million.
- 12. Notably, the budget for the Corporate Services Division will decrease by \$2.8 million under the Environment Fund; however, due to projected expansion of support needed for the increased level of activities as a result of real growth under earmarked and glob al funds, its overall budget across the remaining funding sources would increase by 4.88 million and thus bringing the net increase to \$2.08 million. The provision for programme support for the United Nations Office at Nairobi and the United Nations Office at Geneva are budgeted at the level of 2018 actual bills while considering that the inflationary effect should be offset by equivalent efficiency gains. The programme reserve decreased by \$2.4 million in line with the overall decrease in the Environment Fund budget but is still maintained to provide flexibility for additional programmatic needs arising in the course of the biennium.
- $13. \quad Table 2 \ presents \ UN \ Environment \ Programme \ overall \ resource \ requirements \ and \ changes \ by funding source \ and \ by \ budget \ component \ for \ the \ 2020-2021 \ biennium, \ and \ comparisons \ with \ the \ approved \ 2018-2019 \ budget.$

Table 2 Resource requirements by budget component: UN Environment Programme (Thousands of United States dollars)

	Environme	ent Fund	Trust and Earn	narked Funds	GEF Tru	st Funds	Programme s	support cost	Regular	budget	Total Bu	dg :t
	2018-2019	2020-2021	2018-2019	2020-2021	2018-2019	2020-2021	2018-2019	2020-2021	2018-2019	2020-2021	2018-2019	2020-2021
A. Policymaking organs	1,700	4,000	ē	400	-	=	=	20	93	93	1,793	4,513
B. 1. Executive direction and management	7,800	8,000	600	2,100		=	400	100	5,722	5,722	14,522	15,922
B.2. UNSCEAR	-	_	400	_	-	-	-	-	1,521	1,521	1,921	1,521
Sub Total A+B	9,500	12,000	1,000	2,500		-	400	120	7,336	7,336	18,236	21,956
C. Programme of work												
Climate change	32,300	23,000	112,600	144,800	29,500	83,500	3,200	7,200	3,722	3,722	181,322	262,222
Resilience to disasters and conflicts	21,500	14,800	24,600	20,200	-	-	2,400	1,000	2,619	2,619	51,119	38,619
 Healthy and Productive Ecosystems 	41,800	28,800	39,600	42,400	80,500	112,500	3,400	2,100	4,397	4,397	173,005	190,197
4. Environmental governance	35,900	24,800	32,800	41,600	-	500	2,400	2,100	7,705	7,705	75,497	76,705
Chemicals, wastes and air Quality	32,300	23,800	38,400	61,100	24,300	46,000	2,400	3,000	3,041	3,041	100,757	136,941
6. Resource efficiency	39,600	28,800	41,000	60,700	-	-	2,300	3,000	3,357	3,357	85,941	95,857
7. Environment under Review	29,300	20,400	14,100	7,300	2,300	3,300	1,000	400	5,523	5,523	52,223	36,923
Subtotal C	232,700	164,400	303,100	378,100	136,600	245,800	17,100	18,800	30,363	30,363	719,863	837,463
D.Fund Programme Reserve	14,000	11,600				-	-	-			14,000	11,600
Subtotal Total Programme of Work(C+D) E. Programme Management & Other	246,700	176,000	303,100	378,100	136,600	245,800	17,100	18,800	30,363	30,363	733,863	849,063
Corporate services	6,900	7,980	900	1,400	3,400	4,200	13,500	9,231	1,905	1,905	26,605	24,716
UNON/UNOG bills	6,650	4.020	-	,			2,000	5,180			8,650	9,200
Umoja & GSDM Costs	-	-,020				-	2,000	3,469			-	3,469
After Service Health Insurance	1,250	-						1,200			1,250	1,200
Subtotal E	14,800	12,000	900	1,400	3,400	4,200	15,500	19,080	1,905	1,905	36,505	38,585
Total (A+B+C+D+E)	271,000	200,000	305,000	382,000	140,000	250,000	33,000	38,000	39,604	39,604	788,604	909,604
Percentage of the total	34.4%	22.0%	38.7%	42.0%	17.8%	27.5%	4.2%	4.2%	5.0%	4.4%	100%	100.0%

Notes: Figures may vary slightly due to rounding off

Results-based budgeting

- 14. In order to set and achieve realistic targets in the programme of work, and to ensure that resources are appropriate for the level of ambition, similarly to the 2018-2019 biennium, UN Environment Programme has applied a results-based budgeting approach in drafting its Environment Fund budget for the biennium 2020-20214.
- 15. Through the application of results-based budgeting, UN Environment Programme continues to achieve improvements in its management processes. Budgets are clearly aligned to results that are internally and externally visible, so providing increased accountability and transparency with regard to how budgets are formulated and implemented. The implementation of results-based budgeting also improved the project management skills of the responsible managers, leading to a more efficient use of resources.
- 16. The starting point for developing the budget was to identify the mandates of UN Environment Programme, the results required to fulfil those mandates and the historical trends in income and expenditure, in order to achieve results with environment fund, extrabudgetary, and global trust funds (GEF & GCF). This planning included any strengthened or new mandates, priority areas or renewed emphasis, such as pollution, as per the resolutions adopted by United Nations Environment Assembly III in December 2017. One specific example of major landmarks over the period was the entry into force of Minamata Convention in August 2017. At regional level, the first binding regional agreement to protect the rights of access to information, public participation and access to information, public participation and access to usite in environmental matters (Principle 10 of the Rio Declaration on Environment and Development) was adopted by the Latin American and Caribbean countries. The next step was to plug in regular budget funding for core staff positions that focus on substantive issues, as determined by the General Assembly and the Environment Assembly. These include: coordination of environmental programmes within the United Nations system, at both global and regional levels; advice, as appropriate, to intergovernmental bodies of the United Nations system, and, upon request, to Member States (especially in developing countries); effective cooperation, with relevant scientific and other professional communities worldwide; mediu m-range palanning for UN Environment Programme programmes; and reporting on environmental matters to the Environment Assembly. Previous approvals by the General Assembly also provided part of the resources required for servicing the governing body of UN Environment Programme, the programme programme programmes and administration, including coordination development.
- 17. The historical data enabled using ratios to establish credibility in the budget and check for reasonableness in the requirements. Previous programme performance reports clearly show that a subprogrammes represent a percentage of the Programme of Work by funding source. Since ratios reflect a relationship between two or more elements or accounts, a base amount by subprogramme and funding source was extracted against the budget envelopes. Further, these amounts were validated and adjusted against the identified mandates and priority areas. The newly established staffing tables approved in 2018, formed the basis for aligning staff positions to the subprogrammes and determining their associated costs, by funding source, in terms of salaries and operational requirements. The provision for non-staff budgets by funding source and subprogrammes, reflect historical expenditure trends while taking into consideration new mandates and resource mobilization efforts being made in line with the new strategy approved in 2017. Consequently, this approach allowed transparent and accurate provisions starting from the budget envelopes down to each subprogrammes, funding source and budget category.
- The budget levels for each subprogramme are explained below:
- 19. Climate change. Funding for climate change from extrabudgetary resources remains healthy as a result of large increases in income in previous years. This reflects the strong interest and support via earmarked resources by Member States and donors in this area shaped by the Paris Agreement and

⁴ Results-based budgeting is a process in which (a) programme formulation revolves around a set of predefined objectives and expected results; (b) expected results justify the resource requirements which are derived from and linked to outputs required to achieve the results; (c) actual performance in achieving results is measured by objective performance in dicators. See Office of Internal Oversight Services, 22 September 2008, p. 3.

informed by UN Environment Programme-led assessments such as the Emissions Gap Report and the Adaptation Gap Report series. Funding for climate change work is going through transition as Global Environment Fund 7 is likely to have a smaller allocation for climate change whereas UN Environment Programme has a growing pipeline of projects under the Green Climate Fund. UN Environment Programme has a pipeline of Green Climate Fund projects worth \$236 million of which \$48 million has been approved by the Green Climate Fund Board. In line with the previous biennium, UN Environment Programme has multiplied core resources, such as Environment Fund, by catalysing 12.5 times more earmarked resources. While this multiplier effect is expected to continue UN Environment Programme experiences some challenges ensuring that the extra-budgetary project portfolio delivers on the indicators of the Programme of Work.

- 20. Resilience to disasters and conflicts. This subprogramme has historically relied on extrabudgetary resources for its post-crisis work, reflecting the ability of UN Environment Programme to raise funds through appeals and earmarked contributions in the aftermath of emergency situations. However, given the adoption of the Sendai Framework for Disaster Risk Reduction 2015–2030, with which the subprogramme is closely aligned, some core capacities and some of the risk reduction work should be funded from the Environment Fund. The subprogramme has not traditionally secured much funding from GEF owing to the GEF eligibility criteria and the fact that disasters and conflicts are not a focal area of GEF.
- 21. Healthy and productive ecosystems. The subprogramme has traditionally benefited from the GEF and extrabudgetary funding. Similar to the previous biennium, the budget for 2020–2021 is aligned with these historical trends in income and expenditure from these sources. Given the centrality of healthy and productive ecosystems to the 2030 Agenda, the results warrant a projected increase in resources. This reflects both a short-term approach to better value ecosystems combined with a long-term approach of the subprogramme to move considerations for healthy and productive ecosystems from the periphery to the centre of the economy.
- 22. Environmental governance. The subprogramme has traditionally relied on a combination of project-specific extrabudgetary earmarked funding, and Environment Fund for the conduct of its core activities. However, the latter has not fully materialised but has been complemented by extrabudgetary resources provided by Member States to support the environmental governance subprogramme at large or specific priorities within it. Environmental governance remains central to delivering on the core mandate of UN Environment Programme and on a growing number of UN Environment Assembly Resolutions. Thus, the subprogramme must be able to rely, in addition to its regular budget, on stable and predictable resources from the Environment Fund as well as on an increased overall budget to be able to support the implementation of Agenda 2030 and address specific areas of global concern.
- 23. Chemicals, waste and air quality. This subprogramme has traditionally been successful in raising funding from extrabudgetary and GEF resources. As such, the budget for these funding sources remains high as in previous biennia. These sources of funding were often earmarked to particular areas, such as mercury, intergovernmental and multi-stakeholder processes on chemicals and waste and the implementation of the Strategic Approach to International Chemicals Management. Other areas of the subprogramme have been less well funded, in particular in new areas emerging from United Nations Environment Assembly 3 Resolutions.
- 24. Resource efficiency. The subprogramme has traditionally seen a higher income than the budget planned for earmarked resources. Much of the 2030 Agenda focuses on countries' ability to make the transition towards sustainable consumption and production patterns, decoupling economic growth from unsustainable resource use and negative environmental impacts while improving human well-being. Earmarked contributions are therefore greater than had previously been planned. While Environment Fund resources appear to be decreasing, this is balanced by increases in extrabudgetary resources, reflecting general trends in income.
- 25. Environment under review. Given that it represents part of the core area of work of UN Environment Programme, responding to a central mandate of the Programme to keep the environment under review, this subprogramme should ideally benefit from a strong core of Environment Fund resources. The

subprogramme has not traditionally attracted large volumes of extrabudgetary resources and the Environment Fund and regular budget funding are therefore proportionately high for this subprogramme in comparison with others.

Prioritisation of Funds

- 26. The UN Environment Programme income is not entirely predictable, in terms both of timing and value; the results-based budget is therefore developed against a background of a somewhat uncertain financial environment. In addition, over 50 per cent of the Programme's projected budget relates to project funding through earmarked and Global trust fund income, which could create an imbalance across the subprogrammes that would only come to light once the programme of work was being implemented. In order to manage this risk during implementation, as well as prioritize where resources should be allocated, UN Environment Programme has identified the following principles to guide decision-making:
- (a) Areas relating to the core mandate, such as the science-policy interface and environmental governance, will be prioritized;
- (b) Regional elements will be prioritized given that the UN Environment Programme strategy is to enhance its technical capacity at the regional level in order to better assist Member States and stakeholders, upon request;
- (c) With regard to the availability of alternative sources of funding, areas for which project funding has already been secured will not be prioritized.

Budget formulation for 2020-2021

27. The UN Environment Programme funding strategy envisages that the Environment Fund and regular budget should finance the backbone and essential ability of the UN Environment Programme screariat to carry out its core functions and implement its medium-term strategies through its programmes of work, while earmarked funding should focus on strengthening the activities that support those core functions.

Environment Fund

28. The Environment Fund leverages Member States' investments into a pooled resource to ensure the delivery of results of environmental initiatives in the programme of work. The UN Environment Programme recognizes the steps taken by Member States to strengthen core funding against the background of a challenging economic climate; however, the realised income trends have been lower than the planned activities. Therefore in 2020-2021 the UN Environment Programme has realigned the planned activities in a realistic approach and proposed a budget reduction from US\$271 in 2018-2019 to US\$200 in 2020-2021. In drawing up the Environment Fund budget, Environment Assembly resolution 1/15, by which it required UN Environment Programme to stay within a \$122 million celling for staff costs for the biennium 2020-2021, has been taken into account. In this regard, the UN Environment Programme is tracking the amount it is spending on posts versus non-post. The aim is to ensure that relatively more funding is allocated for programme delivery (i.e. non-post) versus staff costs. The reduction in staff costs should be viewed not only in terms of number of posts but rather monetary value while taking into considerations grades and their relevant salary scales. Moreover, the UN Environment Programme is expecting the deployment of

SAccording to the principles of the VISC 2018-2019, which are aligned with the decision of the Governing Council establishing VISC, member states are requested to contribute at least at the level of the UN Assessed Scale would warrant and/or to retain their previous high level of contributions. This means that in a reduced budget scenario, VISC would remain the same for anybody who previously contributed more than the UN assessed scale as applied to the new budget. However, those member states who were contributing less than suggested by the UN assessed scale as applied to new budget, would have a smaller VISC. This would create further imbalance between highest contributors and others who are expected to contribute more than their current level.

Umoja next generation module which includes a new tool and processes in formulation, allocation funds and projects across the organization. The new module is expected to empower even more the UN Environment Programme's Programme Managers in formulating their Project Portfolios, output and costing in a more efficient and effective manner therefore reducing efforts and eliminating redundant processes previously maintained outside Umoja. The same would provide a coherent linkage between both Project management and financials leading to more transparency and better reporting for both UN Environment Programme management and Donors. The same module is providing an extension with respect to Implementing Partner selection and management at the UN Environment Programme which is expected to speed up the selection process and providing full audit trail of the process therefore achieving high standards of transparency. Furthermore, the UN Environment Programme is constantly monitoring the progress and expected outcome of both the Global Service Delivery Model and reform of the UN Development System, taking into consideration its impact with respect to transactional administrative processes such as human resources administration, accounts payable and payroll.

Earmarked funds

- 29. Earmarked funds refer to all sources of funds other than the United Nations regular budget and the Environment Fund that directly support the programme of work. The projected total earmarked budget of \$382 million in 2020-2021 is based on historical trends and is necessary to enable the UN Environment Programme to deliver on its mandates at a level of ambition commensurate with the income the Programme has witnessed in previous biennia. The UN Environment Programme has considered historical income and used annual expenditures as a proxy for annual figures. Data on annual income is not available because a considerable amount of the 2020-2021 estimated earmarked resources are not covered by long-term agreements or confirmed pledges, making it difficult at the time of formulation of the programme budget to estimate the volume of earmarked contributions.
- 30. Donors and partners may choose to provide earmarked contributions to the UN Environment Programme if they so wish, either supplementing their contributions to the Environment Fund with more targeted resources or funding specific work if their policies do not allow them to directly support the Environment Fund. In some cases, this creates an imbalance in the resource distribution among the subprogrammes compared to the approved programme of work. Earmarked support is also provided to areas of the UN Environment Programme work that have been identified as high priority, which match the policy priorities of a specific Government or partner. In order to ensure that the earmarked funding complements the regular budget allocations of the United Nations to the UN Environment Programme and the Environment Fund in the implementation of the programme of work, Member States and other donors and partners are encouraged to provide their funding at the programme level, rather than tightly earmarking it at the project level. The UN Environment Programme is developing more flexible instruments and avenues to that end and is also improving its funding gap analysis so that it can provide better advice to donors and partners on the Programme's funding agap analysis so that it can provide
- 31. Furthermore, in line with the UN Environment Programme funding strategy, the secretariat is seeking to expand the donor base and generate support for UN Environment Programme from non-traditional sources such as the private sector and other non-governmental sources. However, these are considered complementary sources of funding and cannot replace the support provided by Member States

Global Environment Facility and the Green Climate Fund

32. The estimated budgetary figures for GEF funding are based on average annual expenditure. Data on annual income is not available because GEF funding is provided and recorded in full for multi-year projects in accordance with International Public Sector Accounting Standards, at the time of project

⁶ This work is at very early stages. The aim is to identify programme areas and/or geographic areas that could be supported by multiple funding partners. Trust funds and possibly other instruments would be set for enabling the delivery of specific results at, e.g. expected accomplishment level, to fulfil the requirements of the funding partners while providing the organization adequate flexibility for efficient, effective and balanced delivery.

approval. The allocation of this funding between years is not available within UMOJA. Consequently, the annual expenditure data is used as a proxy for income.

- 33. The proposed budgets for GEF are based on expenditures on approved projects. From a results-based budgeting approach, GEF estimates are based on historical trends in portfolio expenditure. UN Environment Programme's portfolio of GEF projects under implementation is currently valued at \$62.5 million. Based on historical data and current portfolio value, the proposed project delivery in 2020-2021 is \$172 million.
- 34. The Green Climate Fund projects are similarly recorded in full at the time of signature of the Funded Activity Agreements, in accordance with International Public Sector Accounting Standards. UN Environment Programme's current portfolio of Green Climate Funds projects under implementation is \$48million; with a project pipeline of \$108 million.\textsuperscript{Taking into account the timelines for project approval in the Green Climate Fund, and assuming a successful replenishment of the Fund, the budget for proposed project delivery is USD 78 million in 2020-21.

Regular budget appropriation and the Environment Fund

35. As part of the UN Secretary General's reform the Regular budget for 2020-2021 will be prepared on an annual basis. Notwithstanding to these changes, the UN Environment Programme will be still present a biennial rolling budgets for inclusion in this POW. It is important to note that 2018-2019 budget has been reduced by one P-2 position.

Resource mobilization

- 36. Reaching the targeted budget level of the Environment Fundremains a challenge. In the 2014–2015 biennium, the gap between budget (\$245 million) and income (\$166 million) amounted to \$79 million (32 per cent of the budget). The biennium saw an \$11 million (7 per cent) increase in the amount received compared to the previous biennium. In the 2016-2017 biennium the budget was increased by \$26million (1194) to USD 271 million whilst income received amounted to \$135 million leaving a gap of \$135 million (50 per cent of the budget) between budget and income. At the same time the earmarked funding has increased. Whilst it has enabled the organisation to achieve good results in the priority areas of the funding partners, it has left other core areas of the programme of work underfunded and only partially implemented.
- 37. To address the shortfalls and improve the balance between core and non-core income a new resource mobilisation strategy for 2018-2021 was adopted in November 2017 in line with the UN Environment Assembly Resolution 2/20. The strategy is based on a clear definition of the organisation's comparative advantage, focused understanding the purpose and needs for various funding sources, more aggressive and targeted outreach to current and potential funding partners as well as strong communication. The outcome document of foit-20, in which Member States committed themselves to providing secure, stable, adequate and increased financial resources to UN Environment Programme remains the underpinning principle of the strategy together with the expectation of close collaboration between the member states and the secretariat in the strategy implementation.

 $^{^7}$ Portfolio of approved projects (\$236 million) minus withdrawn projects and those being reworked for consideration by the GCF Board at the end of 2019 or early 2020.

by me st.CF. Board at the end of 2019 or early 2020.

8 As part of the UN Secretary General's reform, On December 24th 2017, the General Assembly adopted resolution 72/266 "Shifting the management paradigm in the United Nations", based on the Secretary General's report and its review by relevant bodies, including the Advisory Committee on Administrative and Baogdeary Questions *report number 72/and the 5th 2018 committee the programme is no longer required to prepare a Strategic Framework document for the period 2020-21. This is now replaced by an Annual Budget and Performance Decument. The document includes the following sections, for each sub programme: a budget for the year 2020, a performance report for the year 2018 and a 2019 baseline.

38. Following discussions with Members States, the UN Environment Programme has developed a 2020–2021 budget level for the Environment Fund which the Secretariat considers ambitious but realistic. It is expected that with tighter scrutiny and focus of environment fund allocation towards core functions, the budget will be sufficient to deliver the backbone of the programme of work and provide adequate guidance and overall direction to the organisation.

II. Policymaking organs and stakeholder engagement

- 39. The United Nations Environment Assembly is the governing body of UN Environment Programme. It meets biennially and has a United Nations system-wide mandate to take strategic decisions, provide political guidance on the work of the United Nations system in the area of the environment and promote a strong science-policy interface.
- 40. The Committee of Permanent Representatives, as a subsidiary body of the United Nations Environment Assembly, provides policy advice to the Assembly, contributes to the preparation of the agendas for its sessions and the draft decisions it will consider, and oversees the implementation of the resolutions and of the Programme of Work once adopted. The Committee holds its regular one-day meetings on a quarterly basis, and meets in open-ended form every two years, prior to the session of the Assembly. The open-ended meetings, which are five days in duration, are held in Nairobi and include the participation of both Nairobi-based delegates and of representatives from capitals and members of the Committee of Permanent Representatives who are based in locations outside Nairobi. The UN Environment Programme governing structure also includes an annual five-day meeting of the subcommittee of the Committee of Permanent Representatives, which meets with the purpose to review the medium-term strategy and programme of work and budget. In addition, one- or half-day Subcommittee meetings are held once or twice a month to consider particular issues in-depth, as needed and upon request.
- 41. The Environment Assembly is further mandated to ensure the active participation of all relevant stakeholders, particularly those from developing countries. As a means of enhancing the participation of Major Groups and Stakeholders and their contribution to the intergovernmental decision-making process, a multi-stakeholder dialogue is organized during the high-level segment of the Environment Assembly session. This dialogue complements the global Major Groups and Stakeholders Forum, which takes place prior to each session of the Environment Assembly. It is preceded by regional consultative meetings with civil society whose inputs and perspectives are provided to the Committee of Permanent Representatives and eventually to the Assembly through statements and an official meeting document.
- 42. The Secretariat of Governing Bodies provides secretariat support to the Environment Assembly and its subsidiary body, the Committee of Permanent Representatives. The Secretariat also serves as the main interface for external relations with representatives of the UN Environment Programme governing bodies, and with representatives of Major Groups and Stakeholders, and it is responsible for promoting gender parity for meetings and activities supported by the Secretariat.
- 43. The United Nations Environment Assembly provides a unique platform through which different stakeholders can work together to achieve solutions to our global and interconnected environmental challenges. Effective communication around the theme of the United Nations Environment Assembly and other environmental issues catalyses global attention and action. Governments, civil society and private sector realize that many solutions to environmental challenges will require working closer together in partnerships moving away from the notion of incremental change to transformational change.
- 44. Public-private and other forms of partnerships have the capacity to promote and spur innovation and leverage new technologies that can then be scaled up or replicated for wider impact. The Secretariat continues to promote, support and oversee such partnerships, with a view to contribute to the implementation of the Environment Assembly resolutions and the Programme of Work (as also highlighted and reported under specific sections of each subprogramme).

Objectives for the biennium, expected accomplishments, indicators of achievement and performance measures

Objective: To provide leadership in setting the global environmental agenda and policy coordination in the work of the United Nations system, and to support the implementation of the UN Environment Programme of Work

Work		_
Expected	Indicators of achievement	
accomplishments		
(a) Environment	(i) Increased media (online, print and	December 2017 (baseline):
Assembly attracts	broadcast) and social media coverage and	(a) coverage in 3,800 media outlets
significant interest from	reach on environmental issues during and	(b) 11,160 media mentions;
key decision-makers and	following Environment Assembly session and	(c) TBD social media
stakeholders	thematic campaign around the Environment	(d) 7 editorials published in top tier
	Assembly theme that mobilizes governments	outlets;
	and civil society to act on environmental	(e) 2.5 million pledges for action
	issues	(f) 1 campaign
	Units of measure:	December 2019 (expected): +10%
	(a)Number of media outlets covering the	Progress expected by December
	Environment Assembly and theme;	2020: +10% (TBD)
	(b) Number of media mentions;	Progress expected by December
	(c) Social media metrics related to	2021: +10% (TBD)
	Environment Assembly issues;	Data sources and analysis plan:
	(d) Editorials in top tier outlets;	Communication Division
	(e) Number of governments and civil society	monitoring metrics, independent
	engaging in the issue	media monitoring metrics and
	(f) Number of thematic Assembly campaign.	campaign evaluations
	(ii) Increased engagement of Member States	December 2017 (baseline):
	in and following the UN Environment	(a) 1186
	Assembly sessions	(b) 1
	Units of measure:	(c) 1
	(a) Number of government delegates	December 2019 (expected):
	participating at Environment Assembly	(a) +114 (1300)
	(b) Ministerial Outcome Document adopted	(b) 1
	by consensus	(c) I
	(c) Report on level of implementation of	December 2021:
	resolutions adopted by the Environment	(a) +214 (1400)
	Assembly	(b) 1
		(c) 1
		Data sources and analysis plan:
		Assembly participants' registry,
		United Nations Environment
		Assembly outcome documents;
		Annual Reports on the
		implementation of resolutions to the Committee of Permanent
	(iii) Increased interest and participation of	Representatives
	civil society and private sector representatives	Representatives
	in the UN Environment Assembly	December 2017 (baseline):
	Units of measure:	(a) 711
	(a) Number of representatives from the civil	(b) 367
	society participating in the UN Environment	December 2019 (expected):
	Assembly (disaggregated by sex)	(a) +39 (750)
	(b) Number of representatives from the	(b) +55 (422)
	private sector participating in the UN	December 2021:
	Environment Assembly	a) +59 (770)
		(b) +118 (485)
		Data sources and analysis plan:
		United Nations Environment

	(iv) Increased interest of Major Groups and stakeholders in the UN Environment Programme Unit of measure:	Assembly accreditation records, Report on participation of civil society and private sector representatives attending the Assembly; Assembly participants' registry
	Number of Major Groups and stakeholders organisations accredited to the UN Environment Programme.	December 2017 (baseline): 427 December 2019 (expected): + 73 (500)
	and the second s	Progress expected by December 2020: +123 (550) December 2021: +173 (600) Data sources and analysis plan: Major Groups and stakeholders accreditation records
	(v) Percentage increase of surveyed partners in Governments and in the United Nations system that rate as useful the Environment Assembly in drawing attention to important global environmental issues Unit of measure: Percentage of surveyed Government officials	December 2017 (baseline): 64 percent December 2019 (expected): +20 per cent (80 per cent) December 2020: +2 per cent (82 per cent) December 2021: +2 percent (84 per
	and partners expressing satisfaction on the utility of the Environment Assembly in drawing attention to global environmental issues	cent) Data sources and analysis plan: Survey of Governments and partners
(b) Partnerships that catalyse action and commitment through the Environment Assembly	(i) The number of meetings that engage the private sector in the run-up to the UN Environment Assembly Unit of measure:	December 2017 (baseline): 4 December 2019 (expected): +1 (5) December 2021: +2 (6) Data sources and analysis plan:
and its resolutions	The number of meetings with outcomes that feed into the Environment Assembly.	Governance Affairs Office administration records

 $\label{thm:control} \begin{tabular}{ll} Table 4 (a) \\ \hline \textbf{Financial resource requirement by funding category: policymaking organs} \\ \hline \end{tabular}$

		Financial Resources (thousands of United States d	
Category	2018-2019	Changes	2020-2021
A. Environment fund			
Post	800	2,000	2,800
Non-post	900	300	1,200
Subtotal A	1,700	2,300	4,000
B. Trust and earmarked funds			
Post	-	200	200
Non-post	-	200	200
Subtotal B	-	400	400
C. Global trust funds			
Post		-	-
Non-post		-	-
Subtotal C	-	•	-
D. Programme support costs			
Post	-	-	-
Non-post	-	20	20
Subtotal D		20	20
E. Regular Budget			
Post	73	-	73
Non-post	20	-	20
Subtotal E	93	-	93
Total (A+B+C+D+E)	1,793	2,720	4,513

Table 4 (b)
Human resource requirement by funding category: policymaking organs

Category	Staffing resources (number of posts) 2018-2019 Changes 2020-2021			
A. Environment Fund	4	8	12	
B. Trust and earmarked funds	-	1	1	
E. Regular budget	3	-	3	
Total (A + B + C + D + E)	7	9	16	

 $\it Note$: Figures may vary slightly due to rounding off.

III. Executive direction and management

- 45. Executive direction and management sets out how UN Environment Programme will exert leadership, management and oversight in delivering results. In the 2020-21 biennium and the period leading up to it, there will be a focus on: being more efficient, results oriented, managing risks, fostering innovation, talent management and clearer communication.
- 46. Executive Direction and Management is provided by the Executive Office with support from the Independent Evaluation Office and the Policy and Programme Division. The Executive Office provides overall leadership on programmatic and administrative matters. This includes development and delivery of the Medium-term Strategy and its related Programmes of Work as mandated by the UN Environment Assembly and as set out in the compact between the Executive Director and the Secretary-General.
- 47. The Evaluation Office is an independent unit reporting directly to the Executive Office and is responsible for implementing the evaluation workplan by conducting and managing independent evaluations. It also provides analysis of findings and lessons for management.
- 48. The Executive Office aims to build long-term partnerships with other organizations and businesses that foster innovation and trust, internationally, regionally and nationally. Transformative partnerships will be built on common principles and values, a shared vision and shared goals, placing people and the planet at the centre of sustainable development. For example, development banks, health organizations and others can build on the work of UN Environment Programme to improve environmental sustainability and to accrue benefits in the economic and social dimensions of sustainable development.
- 49. A results orientated approach will be prioritized in UN Environment Programme and build lessons learned. The Executive Office will improve internal systems, process and accountability to ensure human and financial resources in UN Environment Programme are fully aligned to deliver the results in the Programme of Work ad Budget 2020-2021. In ad dition, mechanisms will be strengthened to foster a results-orientated culture, promote empowerment and implement results-based management.
- 50. With new uncertainties always on the horizon, UN Environment Programme is exposed to physical, financial and political risks but also to significant reputational risks. It is pertinent for the organization to identify and respond to these in a timely manner. The Executive Office, with support from the Policy and Programme Division, will ensure appropriate controls are in place to identify, reduce and manage risk through an effective corporate risk management framework.
- 51. A world that is rapidly changing with new ideas at every corner also presents new opportunities for improvement. The Executive Office will work closely with the Senior Management Team to provide leadership in identifying and accelerating innovation across the organization; using technology and new thinking to deliver greater impact in what we do while also achieving efficiencies in how we work.
- 52. In the current global financial context, it is pertinent for UN Environment Programme to demonstrate that it is fit for purpose. The Executive Office, with support from Senior Management Team, will identify internal efficiency measures aimed at making UN Environment Programme a more lean, efficient and effective organization.
- 53. The Executive Office also has overall responsibility within the United Nations System for providing guidance on environmental issues. This guidance should consider assessments of the causes and effects of environmental challenges, as well as emerging issues of global and regional significance. The Executive Office will catalyse international action to bring about a coordinated response both within the United Nations system and between the United Nations and other partners. This will be executed through system-wide processes, such as the Environment Management Group and those conducted through the Chief Executives Board for Coordination and its subsidiary bodies. The Executive Director may also identify

⁹ The full evaluation plan can be found at Annex IV

areas of advocacy and political outreach to frame and steer elements of the Programme of Work in a manner that is more understandable to the public, partners and donors; for example, on marine litter, pollution green finance etc. These areas of advocacy and political outreach are underpinned by UN Environment Programme's core science policy work and fall within the purview of the Programme of Work. In addition, UN Environment Programme will integrate the priorities of the multilateral environmental agreements into these processes to enable the United Nations system to respond to environmental issues in a coordinated manner.

 $54. \ \ \, \text{The table below provides the overall objectives and expected accomplishments for the Programme's leadership.}$

Objectives for the biennium, expected accomplishments, indicators of achievement and performance

Objective of the organization: To provide leadership in the environmental dimension of sustainable development and balanced integration and coherence of environmental issues in the United Nations system and in the delivery of the programme of work.

Indicators of achievement secretariat (a) Integration of environmental assues in the United Nations system and in the delivery of the secretariat (a) Integration of environmental targets and indicators in policies, plans and indicators in policies, plans and integrationally agreed goals, the 2303 Agenda and the Sustainable Development Goals

Integration of environmental targets and indicators in policies, plans and indicators in Policies (TiBD) Progress expected by December 2017 (baseline): 0

Progress expected by December 2020; +2 (TBD) Progress expected by December 2020; +2 (TBD) Progress expected by December 2020; +2 (TBD) Progress expected by December 2021; TBD)

environmental targets and indicators in their policies, plans and strategies at corporate management level

December 2017 (baseline): 0 Progress expected by December 2019: +2 (TBD) Progress expected by December 2020*: +2 (TBD) Progress expected by December 2021: TBD

2021: TBD

Data sources and analysis plan:
Greening the Blue report for the
inclusion of environmental
considerations in corporate policies
and plans. Supplemented by a
survey of United Nations entities
through the United Nations New
York interagency office, where
apopropriate.

appropriate. December 2017 (baseline): 85 per Percentage increase of surveyed UN Environment Programme partners in Governments and in the United Nations system that rate the usefulness of UN Environment cent

cent
Progress expected by December
2019: +2 per cent (87 per cent)
Progress expected by December
2020: +4 per cent (91 per cent)
Progress expected by December
2021: TBD

Data sources and analysis plan: Survey of Governments and partners

(b) UN Environment Programme programmes and products are considered useful by Governments and partners in the United Nations

(c) Strengthened strategic regional

(c) Strengthened strategic regional presence and coherent programme of work delivery with partners contributing to integrated implementation of environmental policies and priorities in each region

Program me products and programmes as satisfactory programmes as sat Unit of measure: Unit of measure:
Percentage of partners in
Governments and in the United
Nations system providing a rating
of satisfactory on usefulness of UN
Environment Programme products
and programmes (including on the
work of the Environmental
Management Group and
Sustainable United Nations).
(i) Increase in encentage of Sustamable United Nations).

(i) Increase in percentage of
Governments in each region that
rate UN Environment Programme
support to countries as coherent and
of quality
Unit of measure:

Unit of measure:
Percentage of Governments in each
region providing a rating of
satisfactory on the quality and
coherence of UN Environment
Programme support
(ii) Increase in the number of
settingships at the sational partnerships at the national, subregional and regional levels, that support, including through South-South cooperation, an integrated approach in the implementation of the UN Environment Programme programme of work

December 2019 (expected): +5 (19 December 2019 (expected): +5 (15 per cent of survey respondents). Progress expected in December 2020: +5 per cent (24 per cent of survey respondents). Progress expected in December 2021: TBD Data sources and analysis plan: Survey of Governments December 2017 (baseline): 30 December 2019 (expected): +12 (42). Progress expected in December 1019 (expected): +12 (42).

December 2017 (baseline): 14 per

Progress expected in December 2020: +12 (54) Progress expected in December 2021: TBD Data sources and analysis plan:

(d) Strengthened accountability of UN Environment Programme as a

results-based programme

Unit of measure: Number of partnerships at national, subregional and regional levels involved in implementing an integrated approach relevant to UN Environment Programme

Environment Programme programme of work (i) Percentage of accepted audit and investigation recommendations that are fully implemented Unit of measure: Percentage of audit and investigation recommendations acted upon

(ii) Increase in the number of UN

(ii) Increase in the number of UN Environment Programme senior management decisions informed by business intelligence data and performance information Unit of measure:

Number of issues decided upon by the UN Environment Programme senior management team that are derived from business intelligence data or performance information (iii) Increase in the percentage of evaluations providing a rating of "satisfactory" or higher for project performance Unit of measure:

Percentage of evaluations providing a rating of "satisfactory" or higher for higher

(iv) Increase in the percentage of accepted evaluation recommendations implemented within the time frame defined in the implementation plan Unit of measure:

Percentage of accepted evaluation recommendations implemented within the time frame defined in the implementation plan

Survey of partnerships

December 2017 (baseline): 86 per cent December 2019 (expected): +2 per December 2019 (expected): +2 per cent (88 per cent)
Progress expected by December 2020: +1 per cent (89 per cent)
Progress expected by December 2020: +1 per cent (89 per cent)
Progress expected by December 2021: +1 per cent (90 per cent)
Data sources and analysis plan:
Review of recommendations with relevant audit and investigation bodies
December 2017 (baseline): 1
December 2019 (expected): +1 (2)
Progress expected by December 2020: +2 (4)
Progress expected by December Progress expected by December Progress expected by December 2020: +2 (4)

2020: +2 (4)
Progress expected by December
2021: +2 (6)
Data sources and analysis plan:
Minutes of UN Environment
Programme senior management
team meetings December 2017 (baseline): 69 per

cent December 2019 (expected): +2 per December 2019 (expected): +2 per cent (71 per cent)
Progress expected by December 2020: +2 per cent (73 per cent)
Progress expected by December 2021: +2 per cent (75 per cent)
Progress expected by December 2021: +2 per cent (75 per cent)
Pata sources and analysis plan:
Project evaluation reports,
subprogramme evaluation reports,
Biannual synthesis report
December 2017 (baseline): 80 per cent (number of accented cent (number of accepted recommendations closed as "compliant" or closed with "no further action required" as a percentage of the total number of

precenting of the total number of recommendations that have reached their implementation deadline) December 2019 (expected): «3 per cent (83 per cent) Progress expected by December 2020: +1 per cent) Progress expected by December 2020: +1 per cent (84 per cent) Progress expected by December 2020: +2 per cent (84 per cent) Progress expected by December 2021: +2 per cent (85 per cent) Data sources and analysis plan: Evaluation progress report to the UN Environment Programme Executive Director and Deputy Executive Director and Deputy Executive Director of December 2017 (baseline): TBD

(v) Annual reduction of GHG

23

emissions from UN Environment Programme's staff travel Operations Unit of measure: Reduction in GHG emissions from Un Environment staff travel, Operations, in tons of Carbon Dioxide Equivalent (tons CO2)

December 2019 (expected): 3%
Progress expected in December
2020: -3%
Progress expected in December
2021: -3% (-6%)
Data sources and analysis plan:
Data on GHG emissions regularly
monitored as part of UN
Environment Programme's
environmental management plan
and reported as part of an Annual
UN Environment Programme's
environmental management
system's progress report and
UN Environment Assembly report
December 2017 baseline: 1
December 2017 baseline: 1
December 2019 expected progress:
+1 (2)
Progress expected in December
2020: +1 (3)
Progress expected in December
2011: +0 (3)
Progress expected in December
2011: +1 (2011)

(vi) Number of context specific
Environment management systems
implemented by regional or other
outposted offices that result in
concrete environmental
management measures
Unit of measure:
Number of UN Environment
Programme offices (including
regional and outposted offices) that
undertake specific environmental
management measures pursuant to
their environmental management
systems

their environmental management systems (vii) UN Environment Programme Climate Neutrality through procure ment of Certificates of Emission Reduction (CER) Unit of measure: Years of climate neutrality of all UN Environment Programme's climate emissions.

December 2017 (baseline): 9 December 2019 (expected): +2 (11) Progress expected in December 2020: +1 (12) Progress expected in December 2021: +1 (13)

Progress expected in December 2021: +1 (4)

55. The budget for executive direction and management has been separated from that for policymaking organs to enhance clarity. No new staffing is proposed.

 $\label{thm:control} Table \ 5 \ (a) \\ \textbf{Financial resource requirement by funding category: executive direction and management}$

	Financial Resources (thousands of United States dollars)			
Category	2018-2019	Changes	2020-2021	
A. Environment fund				
Post	3,700	2,700	6,400	
Non-post	4,100	(2,500)	1,600	
Subtotal A	7,800	200	8,000	
B. Trust and earmarked funds				
Post	600	1.500	2,000	
Non-post	000	1,500	100	
Subtotal B	600	1,500	2,100	
C. Global trust funds				
Post	=	-	-	
Non-post	-	-	-	
Subtotal C	-	-		
D. Programme support costs				
Post	400	(300)	-	
Non-post	400	(300)	100	
Subtotal D	400	(300)	100	
E. Regular Budget				
Post	5,643	-	5,643	
Non-post	80	-	80	
Subtotal E	5,722	-	5,722	
Total (A+B+C+D+E)	14.522	1,400	15,922	

Note: Figures may vary slightly due to rounding off.

 $\label{thm:control} Table \ 5 \ (b)$ Human resource requirement by funding category: executive direction and management

_	Staffing resources (number of posts)			
Category	2018-2019	Changes	2020-2021	
A. Environment Fund	16	12	28	
B. Trust and earmarked funds	-	7	7	
C. Global trust funds	-	-	-	
D. Programme support costs	1	(1)	-	
E. Regular budget	16	(1)	15	
$Total\;(A+B+C+D+E)$	33	17	50	

(v) Programme of work

- 56. The proposed work budgeted for under the seven subprogrammes for 2020-2021 is \$837.46 million. This targeted budget encompasses an Environment Fund requirement of \$164.4 million (excluding fund programme reserve), total trust and earmarked fund requirements of \$378.1 million, an estimated requirement of \$18.8 million from programme support costs, estimated requirements of \$30.36 million from the regular budget of the United Nations and an estimated Global trust funds budget of \$245.8 million.
- 57. UN Environment Programme will deliver on the results of the 2030 Agenda in a holistic and coherent manner. Set out below is how each subprogramme links to the indicators and targets of the Sustainable Development Goals, both at impact and indicator levels. In addition, the table in Annex I lists the impact level indicators and targets of the Sustainable Development Goals that UN Environment Programme will contribute to as a whole.

Gender Considerations

The 2030 Agenda for Sustainable Development and its accompanying Sustainable Development Goals lay out the vision: to achieve gender equality and the empowerment of all women and girls by 2030. Gender equality is integral to Agenda 2030 and is both an enabler and accelerator for achieving all sustainable development goals. This is not limited to Sustainable Development Goal 5 (on gender equality) alone. In the 2020-2021 biennium, UN Environment Programme will - through its programmes and projects- continue to design and implement tangible gender sensitive interventions to achieve transformative and sustainable gender equality results, that will contribute towards the achievement of the Sustainable Development Goals.

Gender equality and women's empowerment is recognized as a cross-cutting priority across all aspects of UN Environment Programme's work an d is guided by the Policy and Strategy for Gender Equality and the Environment. The Policy and Strategy emphasizes that gender equality is an important cross-cutting concern for all the sustainable development goals, including the environment-related ones. This necessitates promoting men and women's participation in all environmental protection and sustainable development activities. Further, giving women voice and agency can be transformative in all levels of environmental management.

Approach to indicators and UN Environment Assembly Resolutions

Environmental challenges are complex and multi-dimensional. This is reflected in the integrated and indivisible nature of the 2030 Agenda, which balances environmental, economic and social dimensions of sustainable development. The environmental agenda is as much integrated within its own arena as it is across dimensions. Issues are connected thematically across subprogrammes, as well as across geographical areas. Similarly, UN Environment Programme's response is often integrated.

In order to improve the Programme of Work 2020-2021, each subproramme sets out how Sustainable Development Goal indicators are positioned both at impact and indicator level and how UN Environment Assembly resolutions are aligned. In addition, there are references to other globally agreed environmental goals. The placing of an indicator, resolution or goal within the context of a subprogramme does not indicate exclusivity. However, most cut across the entire Programme. For example, resolution 3/8 on preventing and reducing air pollution to improve air quality is 'housed' within subprogramme 5 on chemicals, waste and air quality, but is equally relevant to all the other subprogrammes. All cross-cutting Sustainable Development Goal indicators and resolutions can be found in Annexes I and II respectively.

Indicators are always an 'indication' of work and do not always represent the full picture, for example the capturing of an appropriate balance between attribution and contribution. There is also merit in maintaining the same indicators as it provides a longitudinal view of performance that Member Sates often ask for. If indicators keep changing every programming period, performance over time cannot be measured. Given that the 2020-2021 Programme of Work and Budget is within the framework of the 2018-21 Medium Term Strategy, it is important to have a degree of consistency to measure performance within the Medium-Term Strategy period. With this context of performance measurement and accountability, the indicators in the 2020-21 Programme of Work and Budget are the same where appropriate, to the ones Member States approved in the 2018-2019 Programme of Work and Budget.

All performance indicators mentioned in the subprogrammes refer to contribution or support by UN Environment Programme. In some cases, where the recently adopted Sustainable Development Goals global indicator framework was similar to that of UN Environment Programme, the Sustainable Development Goal indicators have been adopted. In such cases it should also be clear that the Sustainable Development Goal indicators are for Member States to achieve, though they will be attributed through UN Environment Programme Support. In many cases, the environmental indicators from the Sustainable Development Goals global indicator framework do not have a data set or agreed methodology on quantification (i.e. tier III indicators), hence in such instances they would not be appropriate to use.

South-South Cooperation

The Rio+20 Conference of 2012 identified South-South Cooperation as a key enabling tool for developing countries to progress towards environmental sustainability. In 2005, the 23rd session of the UN Environment Programme Governing Council adopted the Ball Strategic Plan for Technology Support and Capacity-building. Under this plan, the UN Environment Programme was requested to strengthen its South-South Cooperation strategy as a means of implementing the Strategic Plan. Thus, UN Environment Programme's role is to disseminate knowledge, facilitate information sharing, technology transfer and capacity building among countries, to support them IN achieving the environmental dimension of the 2030 Agenda. Within this framework UN Environment Programme will:

- Promote further integration of South-South Cooperation across UN Environment Programme System policy, programming and partnership activities;
- Strengthen at all levels, organization-wide efforts on South-South Cooperation engagement as well as institutional capacities:

UNEP/EA.4/4

- Promote UN system inter-agency linkages while monitoring and following-up on strategic and
 political issues related to South-South Cooperation and Triangular Cooperation;
- Engage with the UN Office for South-South Cooperation and other multilateral system entities
 including international organizations, civil societies, academia, private sectors and others to leverage
 partnerships in support of South-South Cooperation and Triangular Cooperation; and
- Support the transfer of innovative Southern development solutions and recommendations to development partners to support implementation of the Buenos Aires Plan of Action.
- $58.\,$ The proposed work for 2020–2021 includes the results expected from seven subprogrammes as follows:

Subprogramme 1 Climate change

Objective of the organization: countries increasingly transition to low-emission economic development pathways, and enhance their adaptation and resilience to climate change

Relevant impact level Sustainable Development Goal indicators¹⁰ Adaptation: 13.1 Strengthen resilience and adaptive capacity to climate-related hazards and natural disasters in all countries 13.1.1 Indicator: Number of deaths, missing persons and directly affected persons attributed to disasters per 100,000 population (Tier II, custodian agency: UNISDR)

15.3 By 2030, combat desertification, restore degraded land and soil, including land affected by desertification, drought and floods, and strive to achieve a land degradation-neutral world. Indicator: 15.3.1 Proportion of land that is degraded over total land area (Tier III, custodian agency: UNCCD)

Mitigation: 7.1 By 2030, ensure universal access to affordable, reliable and modern energy services. 7.1.1 Proportion of population with access to electricity (Tier I. custodian agency: World Bank)7.12 Proportion of population with primary reliance on clean fuels and technology (Tier I. custodian agency: WHO)

7.2 By 2030, increase substantially the share of renewable energy in the global energy mix. Indicators: 7.2.1 Renewable energy share in the total final energy consumption (possible custodian agency: UNSD, IEA, IRENA, Tier I),

7.3 By 2030, double the global rate of improvement in energy efficiency. 7.3.1 Energy intensity measured in terms of primary energy and GDP (Tier I, custodian agencies: UNSD, IEA)

9.4 By 2030, upgrade infrastructure and retrofit industries to make them sustainable, with increased resource-use efficiency and greater adoption of clean and environmentally sound technologies and industrial processes, with all countries taking action in accordance with their respective capabilities. Indicator: 9.4.1 CO2 emission per unit of value added (Tier I, custodian agency: UNIDO, IEA)

14.3 Minimize and address the impacts of ocean acidification, including through enhanced scientific cooperation at all levels. *Indicator: 14.3.1 Average marine acidity (pH) measured at agreed suite of representative sampling stations (Tier III, custodian agency:* IOC-UNESCO)

REDD+: 15.1 By 2020, ensure the conservation, restoration and sustainable use of terrestrial and inland freshwater ecosystems and their services, in particular forests, wetlands, mountains and drylands, in line with obligations under international agreements. Indicator 15.1.1 Forest area as a proportion of total land area (Tier I. custodian agency: FAO)

15.2 By 2020, promote the implementation of sustainable management of all types of forests, halt deforestation, restore degraded forests and substantially increase afforestation and reforestation globally. 15.2.1 Progress towards sustainable forest management (Tier III, extending none; 16.0).

Relevant United Nations Environment Assembly resolutions

retorestation gionaity. 15.2.1 Progress towards sustainable porest management (14er III, custodian agency: FAO) United Nations Environment Assembly Resolution 1/8 - Ecosystem-based adaptation United Nations Environment Assembly Resolution 2/6 - Supporting the Paris Agreement United Nations Environment Assembly Resolution 3/5 - Investing in innovative environmental solutions for accelerating the implementation of the Sustainable Development Goals

¹⁰ The Paris Agreement is the principal guiding document for the Climate Change subprorgamme but as it does not provide agreed indicators a specific reference to the Paris Agreement cannot be made in this section. UN Environment Programme will continue to follow closely the deliberations on Articles 13 (transparency framework) and 14 (stock-taking) of the Paris Agreement and, as and when clear indicators are agreed upon, under the UNFCCC process, these can be brought into our results framework and reporting to member states.

Expected accomplishments of the secretariat	Indicators of achievement	Targets	Relevant Global Sustainable Development Indicators
(a) Countries increasingly advance their national adaptation plans which integrate ecosystem-based adaptation	countries supported by UN Environment Programme with institutional arrangements in place to coordinate national adaptation plans Unit of measure: Number of countries that have improved institutional arrangements in place Data so plan: Nationo UNINCC reports evidenc which i put in p nationa adaptat submitt Framev	December 2019 (expected): +10 (10) ¹¹ Progress expected by December 2020: +5 (15) Progress expected by June 2021: +0 (15) Progress expected by December 2021: +5 (20) Data sources and analysis	SDG 13.2.1 Number of countries that have communicated the establishment or operationalization of an integrated policy/strategy/plan which increases their ability to adapt to the adverse impacts of climate change, and foster climate resilience and low greenhouse gas emissions development in a manner that does not threaten food production (including a national adaptation plan, nationally determined contribution, national update report or other (Tier III, UNFCCC)
	(ii) Increase in the number of countries that have technical capacity to integrate ecosystem-based management into national adaptation plans Unit of measure: Number of countries that have increase increase increase increase dechnical capacity to implement ecosystem-based adaptation ¹²	December 2017 (baseline): TBD December 2019 (expected): +10 (10) Progress expected by December 2020: +10 (20) Progress expected by June 2021: +5 (25) Progress expected by June 2021: +5 (25) Data sources and analysis plan: National submissions to UNFCCC and project progress reports that provide evidence of the degree to which technical capacities have been strengthened, adaptation communications and national adaptation plans submitted to the Framework Convention on Climate Change	13.3.1 Number of countries that have integrated mitigation, adaptation, impact reduction and early warning into primary, secondary and tertiary curricula (Tier III, UNFCCC, OIS-UNESCO) 13.3.2 Number of countries that have communicated the strengthening of institutional, systemic and individual capacity-building to implement adaptation, mitigation and technology transfer, and development actions (Tier III, UNFCCC, OIS-UNESCO)

¹¹ Baselines will be adjusted based on progress achieved in the period 2018–2019.
¹² The capacity will be assessed based on the following three key criteria: (i) adaptation options including ecosystem-based adaptation are identified; (ii) adaptation options including ecosystem-based adaptation are prioritized; (iii) implementation of adaptation options including ecosystem-based adaptation has started.
Related to Sustainable Development Goal 13, target 13.3: improve education, awareness-raising and human and institutional capacity on climate change mitigation, adaptation, impact reduction and early warning.

(iii) Increase in the number of countries that are ready to access or that have accessed climate change adaptation finance to implement adaptation plans¹³ Unit of measure:

(b) Countries increasingly

(b) Countries increasingly adopt and/or implement low greenhouse gas emission development strategies and invest in clean technologies

(a) Number of countries that have received finance readiness support (b) Number of countries with

approved projects under different funds for adaptation

energy and/or cleaner technologies

December 2017 (baseline):

(a) TBD (b) TBD

December 2019 (expected): (a) +6 (6) (b) +4 (4)

Progress expected by December 2020: (a) +5 (11) (b) +5 (9)

Progress expected by June 2021: (a) +5 (16)

(b) +5 (14)

Progress expected by December 2021: (a) +5 (21) (b) +5 (19)

Data sources and analysis

plan:
Project approval letters

received from donor countries, boards or councils of available climate change funds (e.g. Least Developed Countries Fund, Special Climate Change Fund, Adaptation Fund, Green Climate Fund)

(i) Increase in the number of December 2017 (baseline): (i) Increase in the number of countries supported by UN Environment Programme that make progress in adopting and/or implementing low greenhouse gas emission development plans, strategies and/or policies ¹⁴ Unit of measure: TBD

December 2019 (expected): +35 (35) Progress expected by December 2020: +5 (40)

Progress expected by June 2021: +5 (45)

Number of countries that have adopted or are implementing plans, strategies or policies on energy efficiency, renewable

Progress expected by December 2021: +10 (55) Data sources and analysis plan: Project progress reports, national communications and nationally determined contributions (NDCs) to the

Framework Convention on Climate Change; Framework Convention on Climate Change synthesis reports on national communications and NDCs

(ii) Increase in climate finance

13.a.1 Mobilized amount o United States dollars per year between 2020 and 2025 accountable towards the \$100 billion commitment (Tier III, UNFCCC, OECD) 13.b.1 Number of least 13.b.1 Number of least developed countries and small island developing States that are receiving specialized support, and amount of support, including finance, technology and capacity-building, for mechanisms for raising capacities for effective climate change-related planning and management, including management, including focusing on women, youth and local and marginalized

communities (Tier III, OHRLLS, Regional Commissions, AOSIS, SIDA, Samoa Pathway)

13.a.1 Mobilized amount of

SDG 13.2.1 Number of SDG 13.2.1 Number of countries that have communicated the establishment or operationalization of an integrated policy/strategy/plan which increases their ability to increases their ability to adapt to the adverse impacts of climate change, and foster climate resilience and low resilience and low greenhouse gas emissions development in a manner that does not threaten food production (including a national adaptation plan, nationally determined contribution, national communication, biennial update report or other (Tier III, UNFCCC)

13.a.1 Mobilized amount of

¹³ Getting ready to access climate finance means that countries have received readiness support to prepare for direct access and develop project pipelines. This applies primarily to financing from the Adaptation Fund and the Green Climate Fund.
¹⁴ Related to sustainable development goal 7, target 7.3: by 2030, double the global rate of improvement in energy efficiency; target 7.2: by 2030, increase substantially the share of renewable energy in the global energy mix.

invested by countries or institutions for clean energy, energy efficiency and/or amount of decarbonized assets

Unit of measure:

(a) Dollar amount invested by countries or institutions for clean energy, energy efficiency (b) Dollar amount of decarbonized assets

December 2017 (baseline): (a) (\$TBD million)

(b) (\$TBD billion) Progress expected by December 2019:

(a) +\$100 million (100) (b) +\$100 billion (100)

Progress expected by December 2020:

(a) +\$50 million (150) (b) +\$50 billion (150)

Progress expected by June 2021:

(a) +\$0 million (150)

(b) +\$0 billion (150) Progress expected by December 2021: (a) +\$50 million (200) (b) +\$50 billion (200)

Data sources and analysis

Annual reports from institutions on measuring and disclosing the volume of decarbonized assets

Progress expected by December 2017 (baseline): TBD

Progress expected by December 2019: +20 (20) Progress expected by December 2020: +2 (22) Progress expected by June 2021: +2 (24)

Progress expected by December 2021: +2 (26) Data sources and analysis

plan: United Nations Collaborative

United Nations Collaborative Programme on Reducing Emissions from Deforestation and Forest Degradation in Developing Countries (UN-REDD Programme) progress reports, Framework Convention on Climate Change submissions that provide evidence of finance received for the (policies and measures) implementation and verified emission reductions from

United States dollars per year between 2020 and 2025 accountable towards the \$100 billion commitment (Tier III, UNFCCC, OECD)

(i) Increase in the number of countries that have secured finance, including performance-based finance, for the implementation of REDD-plus¹⁵ policies and measures¹⁶ (c) Countries increasingly adopt and implement forest-friendly policies and measures that deliver quantifiable emissions reductions as well as social and environmental benefits

Unit of measure:

Number of countries that have Number of countries that have secured performance-based finance for REDD-plus that is consistent with the Framework Convention on Climate Change methodological guidance on REDD-plus (such as the Green Climate Fund)

13.b.1 Number of least developed countries and small island developing States that are receiving specialized support, and amount of support, and amount of support, including finance, technology and capacity-building, for mechanisms for raising capacities for effective climate change-related planning and management, including focusing on women, youth and local and marginalized communities (Tier III, OHRLLS, Regional Commissions, AOSIS, SIDA, Samoa Pathway) States that are receiving

¹⁵ REDD-plus refers to activities relating to reducing emissions from deforestation and forest degradation in developing countries and the role of conservation, sustainable management of forests and enhancement of forest carbon stocks in developing countries.
¹⁶ Related to Sustainable Development Goal 15, target 15.a: mobilize and significantly increase financial resources from all sources to conserve and sustainably use biodiversity and ecosystems.

(ii) Increase in the number of countries that demonstrate quantifiable ability to generate social and environmental (non-carbon) benefits from REDD+ implementation Unit of measure:

Unit of measure:
Number of countries that have operationalized ability to measure social and environmental non-carbon benefits

REDD-plus; progress reports on implementation of REDD-plus policies and measures; funding agreements for REDD-plus activities; Green Climate Fund Board decisions on funding proposal approvals reporting on bilateral funding agreements for REDD-plus December 2017, thoseling);

December 2017 (baseline): TBD December 2019 (expected): +25¹⁷

Progress expected by December 2020: +2 (27) Progress expected by June 2021: +2 (29) Progress expected by December 2021: +2 (31) Data sources and analysis

Data sources and analysis plan:

Project progress reports submitted to UN-REDD Programme secretariat, country submissions to Framework Convention on Climate Change including the "Lima REDD+ Information thub"; summary of information on safeguards/ participatory national monitoring and evaluation of policies and measures; reports from oversight institutions

SDG 13.2.1 Number of countries that have communicated the countries that have communicated the establishment or operationalization of an integrated policy/strategy/plan which increases their ability to adapt to the adverse impacts of climate change, and foster climate resilience and low greenhouse gas emissions development in a manner that does not threaten food production (including a national adaptation plan, nationally determined contribution, national update report or other (Tier III, UNFCCC)

¹⁷ As of September 2018, we are un-likely to reach our target set out in the 2018-2019 Programme of Work, thus the 2019 expected achievement is lower than the 2019 Programme of Work target.

Strategy

- 59. Guided by Recalling United Nations Environment Assembly Resolution 2/6 on "Supporting the Paris Agreement" the overall objective of the climate change subprogramme is aligned withtaking into consideration the Paris Agreement, as well as the 2030 Agenda for Sustainable Development and the Kigali Amendment of the Montreal Protocol. The subprogramme overall objective is to strengthen countries transition to increase low-emission economic development and enhance their adaptation and resilience to climate change. Looking ahead to 2030, the ultimate impact that UN Environment Programme aims to contribute on climate change is to reduce countries' vulnerability to the adverse impacts of climate change and reduce emissions of greenhouse gases as to close the adaptation and emission gaps. This impact can be realized in part through support as appropriate to countries and stakeholder for immediate and long term climate actionmitigation and adaptation efforts.
- 60. In order to achieve this change, UN Environment Programme will address science, policy, technology and finance. In 2020–2021, UN Environment Programme will continue support to countries to: (a) build technical capacity, access adaptation finance and set up institutions to coordinate development and implementation of national adaptation plans that integrate ecosystem-based adaptation; (b) develop policies and standards to transform markets and promote investment in clean energy and efficient poinces and satisfactors to transcent manages and prime in recent recognition of the control of work, UN Environment Programme will implement gender-sensitive actions and promote South-South cooperation. Partnerships will be critical to the achievement of the desired impact. Targeted, strategic communication and advocacy will be used to improve the public perception of the urgency and effectiveness of climate change action, supporting the sub-programme in its delivery.
- 61. In the area of adaptation and resilience and guided by United Nations Environment Assembly Resolution 1/8 on Ecosystem-based adaptation, UN Environment Programme, together with its partners and partnerships will continue to provide suppor tstrengthening institutions and enhancing countries capacities to advance the national adaptation planning and implementation. Together with its partners, UN Environment Programme will promote implementation of national action plans and ecosystem-based adaptation. UN Environment Programme will continue to support vulnerable countries as mandated by adaptation. UN Environment Programme will continue to support vulnerable countries as mandated by United Nations Environment Assembly Resolution 1/8 on ecosystem-based adaptation of the United Nations Environment Assemblys. UN Environment Programme will further analyse the effectiveness of ecosystem-based adaptation, including through implementation of ecosystem-based adaptation at scale in different ecosystems; undertake vulnerability impact assessments guided by the Global Programme of Research on Climate Change Vulnerability, Impacts and Adaptation (PROVIA); and conduct economic assessments of adaptation options. The information on successful adaptation will be disseminated through UN Environment Programme-led knowledge networks such as the Global Adaptation Network and its regional wines. regional wings.
- 62. In the area of mitigation, and guided by United Nations Environment Assembly Resolutions 3/5²² and 3/8²³, UN Environment Programme will continue to strengthen partnerships such as the Sustainable Energy for All (SE4ALL) initiative, Global Ffuel Economy Initiative, the Global Efficient Lighting Partnership Programme (en. lighten), the Global Efficient Appliances and Equipment Partnership, the District Energy in Cities Initiative, the United for Efficiency initiative and the Portfolio Decarbonization

Commented [F1]: Edits to clarify that this is not the only way to realize the impact, and that support should be provided, as appropriate for specific mitigation and adaptation efforts.

It is unclear why "stakeholder" is included here, if the overarching objective of this subprogramme is focused on

¹⁸ Adaptation and Emission Gap Reports 2018 (links tbc)
¹⁹ These include the United Nations Developed Programme (UNDP), the United Nations Institute for Training and Research (UNITAR), the Food and Agriculture Organization of the United Nations (FAO), the International Union for Conservation of Nature and Natural Resources (IUCN) and Deutsche Gesellschaft für Internationale Zusammenarbeit (German Agency for International Cooperation (GIZ)).
²⁰ For example: The Global Centre of Excellence on Adaptation, the Adaptation Network, and the World Adaptation Science Programme
²¹ UNEPAEA, I/10, annex I.
²¹ UNEPAEA, I/10, annex I.

²²UNEA 3/5 Investing in innovative environmental solutions for accelerating the implementation of the Sustainable Development Goals
²³UNEA 3/8 reventing and reducing air pollution to improve air quality globally

Coalition, the Global Alliance for Buildings and Construction, among others, including partners such as the International Renewable Energy Agency (IRENA). Through the Climate Technology Centre and Network (CTCN), UN Environment Programme will continue to promote the accelerated development and transfer of climate-friendly standards and technologies. The focus of these partnerships evolves with time and is informed by countries' priorities and needs

- 63. UN Environment Programme will continue to engage with non-State actors, for example the Portfolio Decarbonization Coalition²³ will be expanded, with new member institutions committing to reduce the carbon footprint of their managed assets. UN Environment Programme will continue to work with the Climate and Clean Air Coalition to Reduce Short-lived Climate Pollutants by catalysing policies and practices that provide multiple benefits by improving people's health, increasing food security, enhancing energy efficiency and alleviating poverty. All these efforts will be shaped and informed by UN Environment Programme-led assessments, nationally determined contributions, and biennial progress reports, which will continue to be developed with UN Environment Programme support. UN Environment Programme will continue to support negotiators, upon request by countries.
- 64. UN Environment Programme and partners (FAO and UNDP) in the UN-REDD Programme will continue to help countries respond to the Warsaw Framework for REDD-plus²⁵ for accessing to better manager their forests, address climate change, and access support, including through results-based payments. Support will take the form of both large investments to trigger transformative change through the development, implementation and monitoring of REDD-plus policies and measures, and smaller-scale technical support to prepare countries for effective, transparent and equitable management of financial flows for REDD-plus. UN Environment Programme will further strengthen its work with the private sector to support the development of innovative financing options. UN Environment Programme will facilitate knowledge-sharing mechanisms and communication and outreach across sectors. Finally, UN Environment Programme will support the realization and monitoring of non-carbon benefits from REDD- plus and other natural solutions for climate change mitigation.
- 65. In support of these three Expected Accomplishments, UN Environment Programme supports countries to establish transparency measures such national planning documentation, national communications and greenhouse gas inventories. We also provide technical assistance to countries on updating their regulatory frameworks in support of decarbonization. This support is mainly financed through the Global Environment Facility and various climate funds under their respective funding windows for enabling conditions.

³⁴ http://unepfi.org/pdc/about/.
³⁵ The Warsaw Framework for KEDD-plus sets out the conditions for accessing results-based payments for REDD-plus. These include having a national strategy or action plan, a national forest reference emission level and/or forest reference level, a national forest monitoring system and a system for providing information on how the Cancurs nafeguants are being addressed and respected. In addition, the three additional decisions adopted at the twenty-first session of the Conference of the Parties to the Framework Convention on Climate Change will be addressed.

Theory of change – climate change

The UNFCC Paris Agreement will enter into force in 2020				Partnerships are used to leverage climate finance and increase
Climate finance and other resources will be available for the implementation of the programme of				UNEP tools, methods, are used and pilots scaled up by partners
work Countries seek UNEP support to address climate change	Countries increasingly advance the near and long-term national adaptation plans (NAPs), which integrate Ecosystem-based Adaptation (EbA)	Countries increasingly adopt and/or implement low emission development plans and invest in clean technology	REDD-plus countries increasingly adopt and implement policies and measures that achieve quantifiable carbon and social and environmental benefits	
Key		Expected accomplishments	Drivers	

eers = Linkages

pacts Key deliverables Assumptions

Note: Key deliverables in the theory of change are related to either a single output or a group of outputs

UNEP/EA.4/4

External factors and risks

66. The climate change subprogramme is expected to achieve its Expected Accomplishments provided thatby supporting and complementing as appropriate the actions of Member States, including actions to implement their nationally determined commitments to the United Nations Framework Convention on Climate Change and Paris agreement, as applicable, but it is recognized that specific actions and targets by Member States are nationally determined seek UN Environment Programme support in so doing. Risks that could hamper the attainment of the targets include the availability of resources to support countries to transition to low-emission economic development pathways, and to enhance their adaptation and resilience to climate change. Drivers of change include partnerships, which will leverage climate finance and increase impact, as well as UN Environment Programme's methods, tools, assessments and pilots, especially if they are taken to scale by partners.

Pı	rogramme of work output	Division accountable	Contributing division(s) and regional offices (ROs)
1.	Technical support provided to countries to develop tools, methods, scientific evidence, knowledge networks and promote South-South cooperation to advance near-term and long-term national adaptation plans that integrate ecosystem-based adaptation	Ecosystems	Science, Regional Offices
2.	Technical support provided to countries to implement ecosystem-based adaptation and integrate them into national development plans	Ecosystems	Regional Offices
3.	Support provided to countries to access adaptation finance and strengthen readiness for deploying adaptation finance	Ecosystems	Economy, Regional offices
4.	Technical support provided to countries to addres's Framework Convention on Climate Change commitments, implementation, negotiations and reporting	Ecosystems	Law, Regional offices
5.	Outreach and communication for adaptation	Communication	Regional Offices
	utputs planned for the biennium in pursuit of expected accomplish ad/or implement low greenhouse gas emission development strategies a		
1.	Support provided to a coalition of countries and partners to foster increased awareness, knowledge and mitigation actions on	Economy	Regional Offices
	short-lived climate pollutants		
2.	short-lived climate pollutants Scientific knowledge generated on emerging issues relevant to low-emission development decision-making and policy (e.g., Emissions Gap Report)	Science	Regional Offices
	Scientific knowledge generated on emerging issues relevant to low-emission development decision-making and policy (e.g.,	Science Economy	
3.	Scientific knowledge generated on emerging issues relevant to low-emission development decision-making and policy (e.g., Emissions Gap Report) Technical support provided to countries to develop tools, plans		Regional Offices
3.	Scientific knowledge generated on emerging issues relevant to low-emission development decision-making and policy (e.g., Emissions Cap Report) Technical support provided to countries to develop tools, plans and policies for low-emission development Technical support provided to countries to implement and scale	Economy	Regional Offices Regional Offices Regional Offices Ecosystems, Regional Offices
3.	Scientific knowledge generated on emerging issues relevant to low-emission development decision-making and policy (e.g., Emissions Gap Report) Technical support provided to countries to develop tools, plans and policies for low-emission development Technical support provided to countries to implement and scale up renewable energy and energy efficiency projects Readiness of countries and institutions to access or mobilize climate finance strengthend through support to make projects	Economy Economy	Regional Offices Regional Offices Ecosystems,

Commented [F2]: There are no specific commitments to the UNFCCC. There are nationally determined contributions in the context of the Paris Agreement; however that Agreement should be distinguished from the UNFCCC

			4/4

8.	Partnerships and multi-stakeholder networks facilitate knowledge	Economy	Regional Offices	
	exchange and South-South cooperation			1

9. Outreach and communication for mitigation	Communications	Regional Offices		
Outputs planned for the biennium in pursuit of expected accomplishments (e): Countries increasingly adopt and implement forest-friendly policies and measures that deliver quantifiable emissions reductions as well as social and environmental benefits				
Technical support to countries to meet the Warsaw pillars for accessing results-based payments; (a) develop and implement REDD-plus national strategies or action plans; (b) operationalize safeguard information systems, estimate forest reference emission levels; (c) build national forest monitoring systems	Ecosystems	Regional Offices		
2. Strategic support for transformative land management approach	Ecosystems	Regional Offices		
Outreach and communication on the benefits of reducing emissions from deforestation and forest degradation	Communications	Regional Offices		

Table 6 (a) Financial resource requirement by funding category: climate change

	Financial Resources (thousands of United States dollars)			
Category	2018-2019	Changes	2020-2021	
A. Environment fund				
Post	15,000	(500)	14,500	
Non-post	17,300	(8,800)	8,500	
Subtotal A	32,300	(9,300)	23,000	
B. Trust and earmarked funds				
Post	112 (00	22 200	27,500	
Non-post	112,600	32,200	117,300	
Subtotal B	112,600	32,200	144,800	
C. Global trust funds				
Post	29,500	54,000	11,800	
Non-post	29,500		71,700	
Subtotal C	29,500	54,000	83,500	
D. Programme support costs				
Post	3,200	4000	3,200	
Non-post	3,200	4000	4,000	
Subtotal D	3,200	4,000	7,200	
E. Regular Budget			•	
Post	3,447	-	3,447	
Non-post	275	-	275	
Subtotal E	3,722		3,722	
Total (A+B+C+D+E)	181,322	80,900	262,222	

 $\label{thm:control} \begin{tabular}{ll} Table 6 (b) \\ \begin{tabular}{ll} Human resource requirement by funding category: climate change \\ \end{tabular}$

-	Staffing resou	7)	
Category	2018-2019	Changes	2020-2021
A. Environment Fund	53	6	59
B. Trust and earmarked funds	54	41	95
C. Global trust funds	10	37	47
D. Programme support costs	7	9	16
E. Regular budget	10	-	10
$Total\;(A+B+C+D+E)$	134	93	227

Note: Figures may vary slightly due to rounding off.

Subprogramme 2 Resilience to disasters and conflicts

Objective of the organization: Countries increasingly prevent and reduce the environmental impacts of disasters and conflicts, while building resilience to future crises

Relevant impact level Sustainable Development Goal indicators

Target 1.5.: By 2030, build the resilience of the poor and those in vulnerable situations and reduce their exposure and vulnerability to climate-related extreme events and other economic, social and environmental shocks and disasters *Indicator: 1.5.3 Number of countries with national and* local disaster risk reduction strategies

Target 11b: By 2020, substantially increase the number of cities and human settlements adopting and implementing integrated policies and plans towards inclusion, resource efficiency, mitigation and adaptation to climate change, resilience to disasters, and develop and implement, in line with the Sendai Framework for Disaster Risk Reduction 2015-2030, holistic disaster risk management at all levels Indicators: 11.b 1 Proportion of local governments that adopt and implement local disaster risk reduction strategies in line with the Sendai Framework for Disaster Risk Reduction 2015-2030. 2015-2030, 11.b.2 Number of countries with national and local disaster risk reduction strategies

United Nations Environment Assembly resolutions delivered through the subprogramme's work
Expected accomplishments of
the Secretariat

(a) Countries and international partners integrate environmental measures for risk reduction in key policies and frameworks²⁷

United Nations Environment Assembly Resolution 2/15 - Protection of the Environment in Areas Affected by Armed Conflict United Nations Environment Assembly Resolution 3/6 - Pollution prevention and control in

areas affected by terrorist operations and armed conflicts

Indicators of achievement Targets

(i) Increase in the proportion of countries in which environmental issues are addressed in national disaster risk reduction strategies Unit of measure:

Percentage of countries that adopt and implement national DRR strategies in line with the Sendai Framework for Disaster Risk Reduction 2015-2030²⁸ December 2017 (baseline): 7 December 2019 (expected): +9 Progress expected at June2020 (target): +1 Progress expected at December 2020 (target): +1

Progress expected at June 2021 (target): +1 December 2021 (target): +1

Data sources and analysis plan: Member State reporting on the Sendai framework²⁹

Relevant Global Sustainable Development Indicators 1.5 By 2030, build the resilience of the poor and those in vulnerable situations and reduce their exposure and vulnerability to climate-related extreme events and other economic. social and environmental shocks and disasters 1.5.3 Number of countries 1.5.3 Number of countries that adopt and implement national disaster risk reduction strategies in line with the Sendai Framework for Disaster Risk Reduction 2015-2030 (also 13.1.2)

26 UN Environment Programme's work in this area encompasses disasters (whether natural or man-made) and armed conflicts that

have severe environmental consequences.

Related to SDG 11, Target 11.5: By 2030, significantly reduce the number of deaths and the number of people affected and

nave severe environmental consequences.

27 Related to SDG 11, Target 11.5: By 2030, significantly reduce the number of deaths and the number of people affected and substantially decrease the direct economic losses relative to global gross domestic product caused by disasters, including water-related disasters, with a focus on protecting the poor and people in vulnerable situations), Target 11.B: By 2020, substantially increase the number of cities and human settlements adopting and implementing integrated policies and plans towards inclusion resource efficiency, mitigation and adaptation to climate change, resilience to disasters, and develop and implement, in line with the Sendai Framework for Disaster Risk Reduction 2015-2030, holistic disaster risk management at all levels. SDG 13, Target 13.1: Strengthen resilience and adaptive capacity to climate related hazards and natural disasters in all countries. SDG 16, Target 16.1: Significantly reduce all forms of violence and related death rates everywhere.

28 This subprogramme aligns with the delivery of the Sendai Framework for Disaster Risk Reduction (SFDRR). The SFDRR, which was agreed in March 2015, sets out seven draft targets, one of which (target E) is "Substantially increase the number of countries with national and local DRR strategies by 2020". UN Environment Programme has adopted Sendai indicator (E1: Mumber of countries with national and local DRR strategies in line with the Sendai Framework for Disaster Risk Reduction 2015-2030) in order to ensure alignment between UN Environment Programmes programme and Mescandi framework for Disaster Risk Reduction 2015-2030 in order to ensure alignment between UN Environment Programme's programme and Mescandi framework. This indicator is based on the knowledge that UNISDR is to adopt criteria for what counts as a "good" DRR strategy and Un Environment Programme ensures that the environment becomes institutionalized into the process of DRR strategy. At the time of writing information for the indicator was not yet

(ii) Increase in the number of international partners' policies on risk reduction that integrate best practices in sustainable

best practices in sustainable natural resource management advocated by UN Environment Programme³⁰ Unit of measure: Number of policies that are significant to the overall strategy and direction of the organization that integrate environmental approaches to environmental approaches to risk reduction

(b) Emergency response and post-crisis recovery plans integrate environmental considerations to increase the sustainability of recovery

(i) Percentage of country requests for emergency response met by UN Environment Programme Unit of measure: Percentage of formal requests for UN Environment Programme's assistance in the case of a disaster or conflict received from the government received from the government or UN Humanitarian or UN Humanitarian coordinator, where a UN Environment Programme team has been deployed, either singly or as part of a joint team December 2017 (baseline): 33 since 2010 December 2019 (expected): 37 Progress expected at June 2020: +1

Progress expected at December 2020: +1 s expected at June Progress expected at June 2021: +1 December 2021: +1 Data sources and analysis

plan: (a) International partner reports and surveys (b) References to UN Environment Programme in

policies December 2017 (baseline): December 2017 (baseline): 94.44% (of requests received 2016-2017) December 2019 (expected): 90% (of requests received cumulatively) Progress expected at June 2020: +0% (at least 90%) Progress expected at December 2020: +0% (at least 90%) Progress expected at Iune Progress expected at June Progress expected at June 2021: +0% (at least 90%) December 2021: +0% (at least

90%) Data sources and analysis

Data sources and analysis plan:

(a) List of formal requests received by Joint Environment Unit (UN Environment Programme-Office for the Coordination of Humanitarian Affairs) or the Crisis. Affairs) or the Crisis Management Branch of UN Environment Programme (b) Assessment, mission and donor reports

6.5 By 2030, implement integrated water resources management at all levels, management at all levels, including through transboundary cooperation as appropriate 6.5.2 Proportion of transboundary basin area with an operational arrangement for water cooperation

11.5 By 2030, significantly 11.5 By 2030, significantly reduce the number of deaths and the number of people affected and substantially decrease the direct economic losses relative to global gross domestic product caused by disasters, including water-related disasters, with a focus on protecting the proor and people in the poor and people in vulnerable situation 11.5.1 Number of deaths, missing persons and directly affected persons attributed to disasters per 100,000 population (also 13.1.1)
11.5.2 Direct economic
loss in relation to global
GDP, damage to critical infrastructure and number of disruptions to basic

 $services, attributed\ to$ disasters

in this domain and we recognize the attribution problem implicit in this indicator. Nevertheless, UN Environment Programme believes this is an appropriate outcome level indicator that demonstrates the extent to which environmental risks are being addressed in national-level planning frameworks.

29 This target is one of the seven global targets of the Sendai Framework and is point 3 of the 4 priorities for action – Investing in disaster risk reduction for resilience: https://www.unisdr.org/we/coordinate/sendai-framework. The monitoring network can be found here: https://sendaimonitor.unisdr.org

30 "International partners" in this context refers to international organizations working on humanitarian response and provision.

International partners: in this context reters to international organizations working on humanitarian response and provision, of peacekeeping and peace building activities (such as the UN High Commission for Refuges, World Food Programme, Office for the Coordination of Humanitarian Affairs, Red Cross, Department for Political Affairs, Department for Peacekeeping Operations and other Intergovernmental Organisations) and the transition to longer-term development (including the UN Development Programme, financial institutions such as the World Bank and regional development banks, regional political and development organizations, and so on).

(ii) Percentage of post-crisis recovery plans by governments or international partners³¹ that integrate UN Environment Programme's assessment recommendations³²

Percentage of post-crisis recovery plans integrating UN Environment Programme's recommendations after six months as a rolling percentage of the total number of assessments done over the preceding five years

December 2017 (baseline): 85%
December 2019 (expected): 40% (85%)
Progress expected at June 2020; 40% (85%)
Progress expected at December 2020; 40% (85%)
Progress expected at June 2021; 40% (85%)
December 2021: 40% (at least 85%)
Data sources and analysis plan: Analysis of post-crisis recovery plans and reports from donor conferences compared with recommendations in the original assessments

31 "International partners" in this context refers to international organizations working on humanitarian response and provision, or peacekeeping and peace building activities (such as the UN High Commission for Refugees, World Food Programme, Office for the Coordination of Humanitarian Affairs, Red Cross, Department for Political Affairs, Department for Peacekeeping Operations and other Intergovernmental Organizations) and the transition to longer term development (including the UN Development Programme, financial institutions such as the World Bank and regional development banks, regional political and development organizations).
32 Given that post-crisis recovery plans often take time to put in place, this indicator will describe a rolling percentage of all assessments where serious risks have been identified over a five-year period up to six months before the date of the report (i.e. a period covering from 66 months to 6 months before the report).

43

(c) Crisis-affected countries adopt key environmental and natural resource governance policies and sustainable practices as a contribution to recovery and development33

(i) Countries emerging from crisis progress along the Country Capacity Framework (CCF) with UN Environment

(CCF) with UN Environment Programme support Unit of measure: Percentage of countries in which UN Environment Programme has a long-term presence moves the required number of steps along the Country Capacity Framework (CCF) (see footnote for explanation²⁴) from a baseline that is reset at the beginning of the MTS 2018-2021 period

December 2017 (baseline): 87% of countries had progressed two cumulative steps along the CCF since December 201X December 2019 (expected): +13% (A total of 100% of countries progress two cumulative steps along the CCF since December 2013) Progress expected at December 2020: A total of 50% of countries progress one cumulative step along the CCF (since December 2017) Progress expected at December 2021: A total of 50% of countries progress two +13% (A total of 100% of countries progress two cumulative steps along the CCF (over the course of the biennium) Data sources and analysis plan: Annual surveys completed by country project team³⁵

³³ Related to SDG 16, Target 16.6: Develop effective, accountable and transparent institutions at all levels; SDG 11, Target 11b: By 2020, substantially increase the number of cities and human settlements adopting and implementing integrated policies and plans towards inclusion, resource efficiency, mitigation and adaptation to climate change, resilience to disasters, and develop and implement, in line with the Sendai Framework for Disaster fisks Reduction 2015-2030, holistic disaster risk management at all levels, and SDG 17, Target 17.9 Enhance international support for implementing effective and targeted capacity-building in developing countries to support national plans to implement all the Sustainable Development Goals, including through North-South, South-South and triangular cooperation.

3 The CCF aims to provide an objective assessment of country level capacity for environmental governance in six dimensions: 1/. Access to information and availability of data for informed decision-making: 2/. Enhanced planning and policy development skills; 3/. Improved regulatory frameworks; 4/. Stronger environmental institutions; 5/. Implementation and enforcement capacity; and 6/. Public participation in decision-making. Each dimension has five steps. Country project teams, in consultation with national partners, assess the level of environmental governance across each of these components at the end of each year and decide the extent to which they have been achieved (incomplete, partially met, mostly met, or complete).

3 Note that the process of gathering the data for the CCF is very time intensive and so will be done only on an annual basis.

Strategy

- 67. The overall objective of this subprogramme is to ensure that countries build sufficient resilience to prevent and reduce the environmental causes and consequences of disasters and conflicts. Looking ahead to 2030, the ultimate impact of UN Environment Programme's work is to harness best practice environmental management in ways that significantly reduce threats to health and livelihoods stemming from natural disasters, industrial accidents or armed conflicts.
- 68. The 2020-2021 Programme of Work will focus on integrating best practice environmental approaches into the key risk reduction, response and recovery policies and frameworks of countries and the international community, at the request of affected Member States³⁷. It will pay particular attention to addressing the causes and consequences of environmental security, through work to understand and identify emerging environmental threats to security, and to support partners in the UN system who are working to address those threats at both the political and programmatic level.
- 69. Effective global and national partnerships, both within and outside the UN system, are key to ensuring that UN Environment Programme's efforts result in meaningful change as well as the uptake and sustainability of results beyond UN Environment Programme's own actions.
- 70. During 2020-2021, UN Environment Programme will work to achieve impact in three ways. First, UN Environment Programme will endeavor to ensure that the international community and vulnerable countries use best practice environmental management approaches to prevent and reduce the impacts of crises including natural disasters, industrial accidents and armed conflicts. In Un Environment Programme is already working with many of the key actors in this domain through the Partnership for Ecosystems for Adaptation and Disaster Risk Reduction (PEDRR), a global alliance of UN agencies, NGOs and specialist institutes. Other partners in this domain include the African Union, UN's International Strategy for Disaster Reduction (UNISDR), the Department for Political Affairs (DPA), the World Bank and the United Nations Development Programme (UNDP). Private sector partners will be particularly important for UN Environment Programme's work to reduce the risks and impacts of industrial accidents.
- 71. Second, UN Environment Programme will work to enable countries and the humanitarian community to respond rapidly to the environmental impacts of crises. A key partner in this area is the Office for the Coordination of Humanitarian Affairs (OCHA), with which UN Environment Programme has a longstanding Joint Environment Unit (JEU). Working through the JEU, UN Environment Programme can reach the wider humanitarian community. These partnerships will be critical to extending UN Environment Programme's capacity and scaling up results, notably by mainstreaming environmental best practices into other organizations' policy and planning processes.
- 72. Third, UN Environment Programme will support countries that have experienced a crisis reinstate key environmental policies in order to encourage their more sustainable and effective recovery. Key partners here are governments, national actors and UN Country Teams in crisis-affected countries, including UNDP, DPA, the Department for Peacekeeping Operations (DPKO), International Organization for Migration and the UN High Commissioner for Refugees (UNHCR).
- 73. UN Environment Programme's work will be supported by communication to insert the environment in the narrative around typically humanitarian issues. Communication will position the organization's work to provide a positive message around how good environmental stewardship can help deliver the Sustainable Development Goals, and reinforcing UN Environment Programme's voice in everyday discussions about resilience to disasters and conflicts.
- 74. Delivery will increasingly take place through UN Environment Programme's regional offices, with dedicated coordination officers to draw on the expertise of UN Environment Programme's Divisions and

³⁶ UN Environment Programme's work in this area encompasses disasters (whether natural or man-made) and armed conflicts

that have severe environmental consequences.

Tomsistent with, inter alia, General Assembly resolution 46/182 (1991) on strengthening of the coordination of humanitarian emergency assistance of the United Nations.

 $^{^{38}}$ As mentioned in General Assembly resolutions 47/37 and 53/242.

to work in partnership with regional entities. Many such partners could be mentioned, but the following are likely to be particularly relevant: the African Union (AU), the Economic and Social Commission for Asia Pacific (ESCAP), the United Nations Economic Commission for Europe (UNECE), the Organization for Security and Co-operation in Europe (OSCE), the Caribbean Disaster Emergency Management Agency (CDEMA) and the Gulf Cooperation Council (GCC), Globally, UN Environment Programme will continue to collaborate with education partners to further support education and wider knowledge dissemination on ecosystem-based approaches to resilience and disaster risk reduction.

75. Meanwhile, the subprogramme will leverage synergies across other UN Environment Programme subprogrammes, particularly environmental governance; healthy and productive ecosystems; chemicals, waste and air quality; and climate change. The subprogramme aligns closely to the goals of the Sendai Framework on Disaster Risk Reduction as well as the Sustainable Development Goals (in particular goals 1, 11, 13, 16, and 17). It will promote gender considerations by using gender-disaggregated data in assessments, as well as by engaging in specific projects that promote gender equality in policy-making processes and capacity building activities.

46

Theory of change - resilience to disasters and conflicts

Crisis prevention measures in countries and by the international community are based on environmental data and best practice approaches

Countries have functioning multi-sectoral disaster risk reduction platforms that, inter alia, address the environmental dimensions of prevention

Humanitarian and peacekeeping entities reduce their environmental environmental footprint of potprint of potprint of properties.

Countries and the international community have capacity to analyse and address environmental dimensions of crisis

Post-crisis countries rapidly reinstate environmental institutions

Other (non-environmental) factors of disasters and conflict do not increase

private sector commitment to implement sustainable development agenda

Drivers

Assumptions

Effective partnerships are continued and expanded

Successful approaches are scaled up from the local to the national and regional levels

Political support and ownership of national and international stakeholders

Levels of funding are sufficient for sustaining UNEP presence

= Linkages

Note: Key deliverables in the theory of change are related to either a single output or a group of outputs.

External factors and risks

7 i. Critical drivers for success are that effective partnerships expand to influence the policies of major implementing agencies in the humanitarian and security fields. Another driver is that the subprogramme is able to upscale successful pilot approaches from local to regional levels in order to have a systemic impact. Risks to the achievement of the subprogramme's expected accomplishments include uncontrollable factors such as extreme weather and deteriorating ecosystems, which would strengthen the "headwinds" faced by the subprogramme. Another risk is that major United Nations and other international policy processes might not continue to prioritize the environmental causes and consequences of crises.

Outputs planned for the biennium in pursuit of expected accomplishments (a): Countries and international partners integrate environmental measures for risk reduction in key policies and frameworks

Programme of work output	Division/Office accountable	Contributing Division(s) and Regional Offices (ROs)
1. Risk assessments, policy support and training delivered to international	Policy and	Science, Economy,
and UN partners, to catalyze environmental cooperation and practical action	Programme	Communications,
to address environmental factors contributing to risks from disasters and		Regional Offices
conflicts		
2. Training and technical assistance on institutional and legal frameworks	Economy	Law, Policy and
provided to countries to improve national and local preparedness to mitigate		Programme, Ecosystems,
environmental risks from disasters and conflicts		Regional Offices
 Outreach to raise awareness of the environmental causes and 	Communications	Policy and Programme,
consequences of crises and to promote the sound management of natural		Ecosystems, Regional
resources as a tool for crisis prevention and recovery in vulnerable countries		Offices
Outputs planned for the biennium in pursuit of expected accomplishments (b): Emergency response	e and post-crisis recovery
plans integrate environmental considerations to increase the sustainability of rec	overy	
1. Technical assistance mobilized to assess environmental risks from	Policy and	Law, Policy and
disasters and conflicts and to catalyze action by affected countries and/or	Programme	Programme, Ecosystems,
international partners		Regional Offices
Technical assistance provided to humanitarian and military actors to	Policy and	Law, Policy and
reduce their environmental footprint	Programme	Programme, Ecosystems,
		Regional Offices
Outputs planned for the biennium in pursuit of expected accomplishment (c): Crisis-affected country	ries adopt key
environmental and natural resource governance policies and sustainable practices	as a contribution to rec	overy and development
1. Policy support and technical assistance provided to post-crisis countries	Policy and	Law, Policy and
to increase the environmental sustainability of recovery and peacebuilding	Programme	Programme, Ecosystems,
programmes		Economy,
		Communications,
		Regional Offices

 $\label{thm:control} Table~7~(a)$ Financial resource requirements by funding category: resilience to disasters and conflicts

	Financial Resources (thousands of United States dollars)			
Category	2018-2019	Changes	2020-2021	
A. Environment fund				
Post	10,000	(1,800)	8,20	
Non-post	11,500	(4,900)	6,60	
Subtotal A	21,500	(6,700)	14,80	
B. Trust and earmarked funds				
Post	24,600	(4,400)	6,70	
Non-post	21,000	(1,100)	13,50	
Subtotal B	24,600	(4,400)	20,20	
C. Global trust funds				
Post	-	-		
Non-post	-	-		
Subtotal C	-	-		
D. Programme support costs				
Post	2,400	(1,400)	60	
Non-post	2,400	(1,400)	40	
Subtotal D	2,400	(1,400)	1,00	
E.Regular Budget				
Post	2,453	-	2,45	
Non-post	166	-	16	
Subtotal E	2,619	-	2,61	
Total (A+B+C+D+E)	51,119	(12,500)	38.619	

 $\label{eq:Table 7} Table \ 7 \ (b)$ Human resource requirement by funding category: resilience to disasters and conflicts

Construction	Staffing reso	Staffing resources (number of posts)			
Category	2018-2019	Changes	2020-2021		
A. Environment fund	36	(12)	24		
B. Trust and earmarked funds	19	1	20		
C. Global trust funds	0	0	0		
D. Programme support costs	6	(4)	2		
E. Regular budget	8	0	8		
Total $(A + B + C + D + E)$	69	(15)	54		

 $\it Note$: Figures may vary slightly due to rounding off.

Subprogramme 3 Healthy and productive ecosystems

Objective of the organization: Marine, freshwater and terrestrial ecosystems are increasingly managed through an integrated approach that enables them to maintain and restore biodiversity, long-term ecosystems functioning and the supply of ecosystem goods and services.

selevant impact Sustainable Goal I - "

pact level Target 2.4 By 2030, ensure sustainable food production systems and implement resilient Development agricultural practices that increase productivity and production, that help maintain ecosystems, that strengthen capacity for adaptation to climate change, extreme weather, drought, flooding and other disasters and that progressively improve land and soil quality. Indicator: 2.4.1 Proportion of agricultural area under productive and sustainable agriculture. (Tier III, FAO, UN Environment Programme);

Target 6.6 By 2020, protect and restore water-related ecosystems, including mountains, forests, wetlands, rivers, aquifers and lakes. *Indicator: 6.6.1 Change in the extent of water-related ecosystems over time.* (Tier II, UN Environment Programme, Ramsar);

Target 14.1 By 2025, prevent and significantly reduce marine pollution of all kinds, in particular from land-based activities, including marine debris and nutrient pollution. Indicator: 14.1.1 Index of coastal eutrophication and floating plastic debris density. (Tier II, IN Environment Programme, IOC-UNESCO, IMO, FAO):

Target 14.2 By 2020, sustainably manage and protect marine and coastal ecosystems to avoid significant adverse impacts, including by strengthening their resilience, and take action for their restoration in order to achieve healthy and productive oceans. *Indicator:* 14.2.1 *Proportion of national exclusive economic zones managed* using ecosystem-based approaches. (*Tier III, UN Environment Programme, IOC-UNESCO*);

Target 14.3 Minimize and address the impacts of ocean acidification, including through enhanced scientific cooperation at all levels. *Indicator: 14.3.1 Average marine acidity (pH)* measured at agreed suite of representative sampling stations. (Tier III, IOC-UNESCO, UN Environment Programme);

Target 15.1 By 2020, ensure the conservation, restoration and sustainable use of terrestrial and inland freshwater ecosystems and their services, in particular forests, wetlands, mountains and drylands, in line with obligations under international agreements. Indicators:15.1.1 Forest area as a proportion of total land area (Tier I. FAO, UN Environment Programme) 15.1.2 Proportion of important sites for terrestrial and freshwater biodiversity that are covered by protected areas, by ecosystem type. (Tier I, UN Environment-WCMC, UN Environment Programme, Ramsar);

Target 15.3 By 2030, combat descrification, restore degraded land and soil, including land affected by descrification, drought and floods, and strive to achieve a land degradation-neutral world. Indicator: 15.3.1 Proportion of land that is degraded over total land area. (Tier II, UNCCD, FAO, UN Environment Programme):

Target 15.5 Take urgent and significant action to reduce the degradation of natural habitats, halt the loss of biodiversity and, by 2020, protect and prevent the extinction of threatened species. Indicator: 15.5.1 Red List Index. (Tier I, IUCN, UN Environment Programme, CITES);

Target 15.9 By 2020, integrate ecosystem and biodiversity values into national and local

United Nations Environment Assembly resolutions Assembly resolutions delivered through the sub programme's work

Target 15.9 By 2020, integrate ecosystem and biodiversity values into national and local planning, development processes, poverty reduction strategies and accounts Indicator: 15.9.1 Progress towards national targets established in accordance with Aichi Biodiversity Target 2 of the Strategic Plan for Biodiversity 2011–2020. (Tier III, CBD Secretaria, UN Environment Programme).

United Nations Environment Assembly Resolution 1/3 - Illegal trade in wildlife
United Nations Environment Assembly Resolution 1/9 - Global Environment Monitoring
System/Water Programme (GEMS/Water)
United Nations Environment Assembly Resolution 2/3 - Investing in human capacity for sustainable development through environmental education and training
United Nations Environment Assembly Resolution 2/4 - Role, functions and modalities for UN Environment Programme in United Nations Environment Resembly Resolution 2/4 - Role, functions and modalities for UN Environment Programme in United Nations Environment Resembly Resolution 2/5 - Role, functions and modalities for UN Environment Programme in United Nations Environment Resembly Resolution 2/6 - Role, functions and modalities for UN Environment Programme in United Nations Environment Resembly Resolution 2/6 - Role, functions and modalities for UN Environment Resembly Resolution 2/6 - Role, functions and modalities for UN Environment Programme implementation of the SAMOA Pathway as a means of facilitating

achievement of the Sustainable Development Goals United Nations Environment Assembly Resolution 2/10 – Oceans and Seas United Nations Environment Assembly Resolution 2/12 - Sustainable coral reefs management United Nations Environment Assembly Resolution 2/13 Sustainable con a reers management United Nations Environment Assembly Resolution 2/13 Sustainable management of natural capital for sustainable development and poverty eradication United Nations Environment Assembly Resolution 2/14 - Illegal trade in wildlife and wildlife products United Nations Environment Assembly Resolution 2:24 - Combating descriptication, land degradation and drought and promoting sustainable pastoralism and rangelands

Expected accomplishments of the Secretaria

(a) The health and productivity of marine, freshwater and terrestrial ecosystems are institutionalized in education, monitoring and cross-sector and transboundary collaboration frameworks³⁹ at the national and international levels

Indicators of achievement

(i) Increase in the number of countries and transboundary collaboration frameworks that have made progress to monitor and maintain the health and and maintain the health and productivity of marine and terrestrial ecosystems⁴⁰ Unit of measure: Number of countries and transboundary collaboration frameworks⁴¹

Targets

December 2017 (baseline): 6 December 2019 (expected): +22 (28) Progress expected by December 2020: +21 (49) June 2021: +11 (60)
December 2021: +13 (73)
Data sources and analysis
plan:
Reports or websites of
ministries of environment or
regional seas or basin
organizations or other
transboundary institutions June 2021: +11 (60)

Relevant Global Sustainable Development

Goal Indicators
2.4.1 Proportion of agricultural area under productive and sustainable agriculture. Tier III, FAO, UN Environment Programme

2.5.1 Number of plant and animal genetic resources for food and agriculture secured in either medium- or longterm conservation facilities. Tier I, FAO, UN Environment Programme

2.5.2 Proportion of local breeds classified as being at risk, not at risk or at unknown level of risk of extinction. Tier I, FAO, UN Environment Programme

6.5.1 Degree of integrated water resources management (IWRM) implementation. Tier I, UN Environment Programme, UN Water, IUCN, Ramsar

6.6.1 Change in the extent of water-related ecosystems over time. ecosystems over time.
Tier II, UN Environment
Programme, Ramsar,
UN Water, IUCN
14.1.1 Index of coastal
eutrophication (ICEP) and Commented [F3]: This is not the most relevant indicator for this work, so would not suggest an emphasis on this. Given FAO has a major role, it would be best to delete this if possible.

³⁹ Cross-sector collaboration frameworks include informal or formal platforms and institutional arrangements between different sectors on the management of ecosystems with the objective of managing ecosystems for their long-term functioning and to meet multiple objectives. Examples include thematic councils of ministers, national intersectoral round tables or working groups and public-private-civil society partnerships. Transboundary collaboration frameworks include regional seas, basin organizations and transboundary conservation area governing bodies and intergovernmental programmes.
³⁰ Countries or groups of countries (for transboundary ecosystems) demonstrate progress in one or more of the following areas: usage of biodiversity indicators, establishment of protected areas, availability of national/regional conservation plans or policies, availability of maps on the spatial distribution of ecosystems revices and goods, increased funding allocation for the conservation of biodiversity and ecosystem functioning. UN Environment will further support country progress through support systems for spatial ecosystem connectivity planning, facilitation of South-South and South-North collaboration and international best practice guidance.
⁴⁰ Progress at transboundary level will be calculated as one unit of progress.

floating plastic debris density. Tier III, UN Environment Programme, IOC-UNESCO, IMO, FAO

14.3.1 Average marine acidity (pH) measured at agreed suite of representative sampling stations. Tier III, IOC-UNESCO, UN Environment Programme

14.5.1 Coverage of protected areas in relation to marine areas. Tier I, UN Environment-WCMC, UN Environment Programme, Ramsar

15.1.1 Forest area as a proportion of total land area. Tier I, FAO, UN Environment Programme

15.1.2 Proportion of important sites for terrestrial and freshwater biodiversity that are covered by protected areas, by ecosystem type. Tier I, UN Environment Programme, Ramsar

15.2.1 Progress towards sustainable forest management. Tier I, FAO, UN Environment Programme, UNFCCC

15.3.1 Proportion of land that is degraded over total land area. Tier I, UNCCD, FAO, UN Environment Programme

15.4.1 Coverage by protected areas of important sites for mountain biodiversity, Tier I, UN Environment-WCMC, UN Environment Programme

15.5.1 Red List Index. Tier I, IUCN, UN Environment Programme, CITES

15.7.1 Proportion of traded wildlife that was poached or illicitly trafficked. *Tier II*, UNODC, CITES, *UN*

(ii) Increase in the number of countries and transboundary collaboration frameworks that demonstrate enhanced knowledge of the value and role of ecosystem services ⁴² Unit of measure: Number of countries and transboundary collaboration frameworks December 2017 (baseline): 16
December 2019 (expected): +33 (49)
Progress expected by
December 2020: +8 (57)
June 2021: +8 (65)
December 2021: +9 (74)
Data sources and analysis
plan:
Reports, organizational
websites, national statistical
departments surveys

Environment Programme

15.8.1 Proportion of countries adopting relevant national legislation and adequately resourcing the prevention or control of invasive alien species. Tier I, IUCN, UN Environment Programme 11.4.1 Total expenditure (public and private) per capita spent on the preservation, protection and conservation of all cultural and natural heritage. by type of heritage Centured and matural mixed and World Heritage Centure designation), level of government (national, regional and local/municipal), type of expenditure/operating expenditure/investment) and type of private funding (donations in kind, private non-profit sector and sponsorship). Tier III, UNESCO-UIS, IUCN

15.9.1 Progress towards national targets established in accordance with Aichi Biodiversity Target 2 of the Strategic Plan for Biodiversity 2011–2020. Ther III, CBD Secretariat, UN Environment Programme).

17.19.1 Dollar value of all resources made available to strengthen statistical capacity in developing countries. Ter III, UNDA. UNFPA, DESA Population Division, other involved agencies in the interagency group on CRVS

⁴² Countries or groups of countries demonstrate progress in one or more of the following areas: ecosystem valuation, accounting of ecosystem services or inclusion of natural capital in sustainable development progress measurements. UN Environment will further support country progress through facilitation of international agreements on methods and standards for measuring/accounting for ecosystem services and technical assistance to private sector and national institutions to conduct and deliver valuation and accounting of ecosystem services.

(iii) Increase in the number of countries and groups of countries that improve their cross-sector and transboundary collaboration frameworks for marine and terrestrial ecosystem management⁴³ Unit of measure: Number of countries and transboundary collaboration frameworks December 2017 (baseline): 0
December 2019 (expected):
+15 (15)
Progress expected by
Pocember 2000: +17 (32)
June 2021: +2 (34)
December 2020: +13 (35)
Data sources and analysis
plan:
Project progress reports,
stakeholder documentation,
Regional Seas Convention and
Action Plans, ministries' and
governments'
reports/publications; National
strategies, plans or
programmes for the
conservation and sustainable
use of biodiversity that more
effectively address crosssectoral issues.

6.5.1 Degree of integrated water resources management (IWRM) implementation. Tier I, UN Environment Programme, UN Water, IUCN, Ramsar

6.5.2 Proportion of transboundary basin area with an operational arrangement for water cooperation. Tier II, UNESCO-IHP, UNECE

14.2.1 Proportion of national exclusive economic zones managed using ecosystem-based approaches. Tier III, UN Environment Programme, IOC-UNESCO

14.6.1 Progress by countries in the degree of implementation of international instruments aiming to combat illegal, unreported and unregulated fishing. Tier II, FAO

14.c.1 Number of countries making progress in ratifying, accepting and implementing through legal, policy and institutional frameworks, ocean-related instruments that implement international law, as reflected in the United Nations Convention on the Law of the Sea, for the conservation and sustainable use of the oceans and their resources. Tier III, UN-DOALOS, FAO, UN Environment Programme, ILO,

⁴⁰ Countries or groups of countries demonstrate improvement in the institutional set-up for cross-sector collaboration through one or more of the following: cross-sector agreement on interdisciplinary management objectives of given ecosystems, national or sectoral natural resource sufficiency assessments, agreed spatial and/or management plans, development of scenarios or trade-off analysis, cross-sector round tables/working groups, formal institutional arrangements, cross-sectoral ecosystem-related performance management systems. UK Environment will further support country progress through facilitation of South-South and South-North collaboration, cross-sectoral development partnerships, and technical support for sectoral externality assessments.

15.6.1 Number of countries that have adopted legislative, administrative and policy frameworks to ensure fair and equitable sharing of benefits. Tier I, FAO, UN Environment

other UN-Oceans

(i) global citizenship education and (ii) education for sustainable development, including gender equality and human rights, are mainstreamed at all levels in: (a) national education policies, (b) curricula, (c) teacher education and (d) student assessment, Tier III. sustainable

12.8.1 Extent to which (i) global citizenship education and (ii) education for sustainable development (including climate change education) are mainstreamed in (a) national education policies; (b) curricula; (c) teacher education; and (d) student assessment. Tier III, UNESCO-UIS, UN education for sustainable Environment Programme

13.3.1 Number of countries

13.3.1 Number of countries that have integrated mitigation, adaptation, impact reduction and early warning into primary, secondary and tertifiary curricula. Ther III, UNFCCC, UNESCO-UIS, UN Environment Programme, WHO, WMO, FAO
12.7.1 Number of countries countries countries implementing sustainable public procurement policies and action plans. Tier III, UN Environment

(iv) Increase in the number of education institutions that integrate the ecosystem approach in education frameworks Unit of measure: Number of educational institutions

December 2019 (expected): +18 (20) Progress expected by December 2020: +7 (27) June 2021: +8 (35) December 2021: +9 (44) Data sources and analysis plan: Reports from partner education institutions

(b) Policymakers in the public and private sectors test and consider the inclusion of the health and productivity of ecosystems in economic decision-making

(i) Increase in number of public sector institutions that test and consider the test and consider the incorporation of the health and productivity of marine and terrestrial ecosystems in economic decision-making⁴⁴ Unit of measure:

December 2017 (baseline): 0 December 2019 (expected): +14 (14) +14 (14) Progress expected by December 2020: +5 (19) June 2021: +5 (24) December 2021: +5 (29) **Data sources and analysis**

Commented [F4]: Suggest this may not be the most productive indicator of cross-sectoral collaboration for ecosystem management. In fact in some cases it may be that such frameworks impede access, hinder collaboration, or slow information-sharing.

Commented [F5]: This indicator is not the most informative for addressing this planned accomplishment, and it may not be the most productive use of UNEP's time to be urging governments to adopt these approaches (procurement policies) in order to beef up indicators.

⁴⁴ Countries should demonstrate progress through one or more of the following: development and testing of ecosystem impact analysis models for national budgets and financial incentives, institution of environmental impact assessment of national economic decision-making, accounting and reporting on the impacts of public spending on ecosystem health and productivity.

Number of public sector

(ii) Increase in the number of private sector entities that test and consider inclusion in

and consider inclusion in adjust their business models mechanisms to reduce their ecosystem-related risks and/or negative impacts on marine and terrestrial ecosystems⁴⁵ Unit of measure: Number of private sector entities

plan:
Project progress reports, public
environmental expenditure
reviews, criteria in budget
calls, budget marking systems
and other country
documentation

Programme 15.a.1 Official

15.a.1 Official development assistance and public expenditure on conservation and sustainable use of biodiversity and ecosystems ecosystems. Tier I/III OECD, UN

Environment
Programme,
World Bank
17.5.1 Number of
countries that adopt
and implement

December 2019 (expected): +50 (56 countries that adopt and implement investment promotion regimes for least developed countries. Tier III, UNCTAD +50 (56 Progress expected by December 2020: +20 (76) June 2021: +20 (96) December 2021: +10 (106) Data sources and analysis

December 2017 (baseline): 6

plan: Project progress reports, training and workshop documentation, corporate reporting

Commented [F6]: Indicator 17.5.1 does not seem very informative for addressing this planned accomplishment. Tallying investment promotion regimes does not necessarily say much about the content of those regimes especially in conservation terms.

Progress can further be demonstrated by the institution of requirements on the private sector to disclose the nature of their dependency and impact on natural capital and the use of enforceable fiscal measures and incentives for companies that integrate value and account for natural capital in their business models. UN Environment will further support country progress through the development and completion of peer reviewed models for ecosystem impacts of budgets and financial incentive allocation frameworks, development of scenario analysis tools and strengthening of partnerships seeking to align financial flows with global environmental goals.

⁴³ Private sector entity level progress is demonstrated through elements included in the Natural Capital Declaration.

"Private sector entity level progress is demonstrated through elements included in the Natural Capital Declaration (www.natural.epitaleclaration.org). These elements include for example: understanding of impacts and dependency on natural capital relevant to their business models, inclusion of the value, risk and opportunities related to natural capital in financial services and products (loans, investments and insurance products e.g., E-RISK), accounting and reporting on the use and maintenance of natural capital. UN Environment will further support private sector entity progress through awareness-raising, platforms and knowledge products such as models on causal linkages between investment decisions and ecosystem impacts.

Strategy

- 77. The overall objective of the healthy and productive ecosystems sub-programme is to support countries to manage marine, freshwater and terrestrial ecosystems through an integrated approach that maintain and restore the long-term functioning of biodiversity ecosystems, and the supply of ecosystem services and goods.
- 78. The ultimate impact that the UN Environment Programme aims to contribute in the healthy and productive ecosystems sub-programme by 2030 is healthier marine and terrestrial ecosystems which provide benefits such as clean water, clear air, secure food production systems, natural beauty and cultural affiliation that support the well-being of men, women and children and all other living organisms. To realize this impact, the UN Environment Programme and its partners will empower Governments, the private sector and civil society to collaborate, make more holistic decisions, and align the delivery of development and business goals with the long-term functioning of ecosystems. Targeted communication and outreach will support delivery of the subprogramme's impact and fosters a favorable awareness of integrated ecosystem management in priority countries to assist implementation of technical interventions.
- 79. The sub-programme will drive change both over the short term and the long term. In the short term, the sub-programme will strengthen partnerships and support countries to better monitor and account for biodiversity and the health and productivity of ecosystems, thus guiding better public and private decision-making. The sub-programme will continue to work with sectoral partners to put in place cross-sector ecosystem management frameworks. It will also support agreements and use science-based and traditional knowledge products (such as scenarios, spatial plans, trade-off analyses and ecosystem-based sectoral performance monitoring systems) to ensure synergies and promote ecosystem management that delivers on multiple sustainable development goals and targets, including the Strategic Plan for Biodiversity 2011–2020 and the Aichi Biodiversity Targets. To that effect, the existing regional seas conventions will be promoted and encouraged in their work towards a sustainable management and use of the marine and coastal environment, and the creation of regional seas conventions where necessary will be fostered.
- 80. In order to foster long-term change and move considerations for healthy and productive ecosystems from the periphery to the center of the economy, the sub-programme will work with development banks and the finance sector, among other partners, to raise awareness of how the ecosystem approach can be firmly included in public and private economic decision-making. UN Environment Programme will further aim to institutionalize the ecosystem approach in educational frameworks and the education of graduates, who represent the future professionals of various sectors taking decisions that affect the health and productivity of ecosystems (e.g., economists, engineers and lawyers).
- 81. The sub-programme will also support the engagement of UN Environment Programme in the development of the post-2020 global biodiversity framework and preparations for its subsequent implementation and will promote and facilitate the synergies between the actors responsible for the implementation of the framework
- 82. The UN Environment Programme recognizes that faith-based organizations play a leading role for supporting sectoral advocacy and support for integrated ecosystem management. The sub-programme will build partnerships and engage in initiatives with these organizations while ensuring that appropriate guidance and technical support is provided to establish cross-sectoral institutional frameworks and agreements for ecosystem management.
- 83. A dedicated attention will be given to addressing the environmental change happening in the Arctic and Antarctic regions, where it has a significant impact on the marine and land ecosystems. The interconnectedness of changes in the Arctic and global environmental trends and pressures (such as climate change, air and water pollution, trade, tourism and economic development, fisheries, alien invasive species) requires aligning solutions at global level with those considered and pursued in the Arctic region through its governance structures. With the changing environment in the Antarctic the pressures will be growing in relation to precious ecosystems and features of this pristine continent, exposed to increasing pressures of human presence, research and exploration. In the era of globalization,

Commented [F7]: 1. Para 78 refers to "priority countries" where the work of integrating eco-system management will be carried out. Have the priority countries been identified? If not, how will they be chosen.

2. Para 78 rather than the term "will empower" countries,

Para /8 rather than the term "will empower" countries it would be better to use language that is more accurate such as "will provide capacity building", or a "platform for coordination", etc.

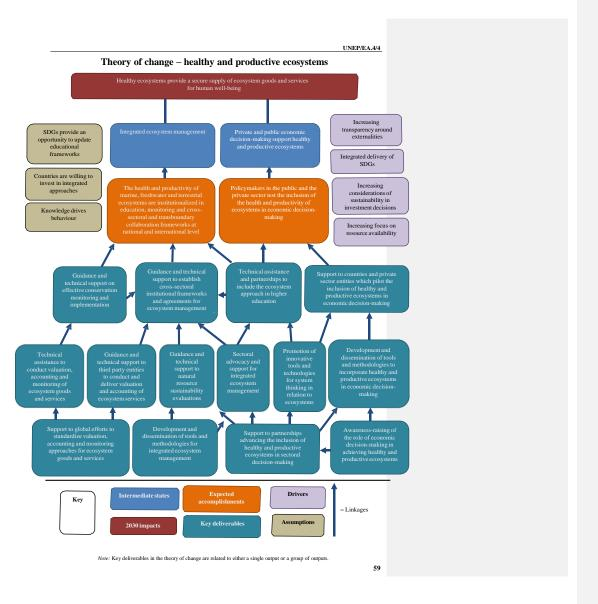
Commented [F8]: We support Partnerships, crosssectoral planning, and science-based approaches being the consistent focus of these programs. For almost all of these ecosystems/resources there are other agreements and processes (FAO, Ramsar, UNCCD, etc.) that have leading roles and very strong value-added, so it's important that UNEP's role be restrained and not duplicate or intrude on successful work by those bodies.

Commented [F9]: While we support the objective of increasing public understanding of these issues, we request UNEP consult with Member States before any proposed engagement. The United States does not support UNEP taking on new initiatives in the Arctic or Antarctic regions because of concern the work could duplicate exiting work, and existing scientific and environmental structures are well suited to address Arctic and Antarctic issues.

the public understanding of global implications of changing Arctic and Antarctic is part of defining appropriate solutions for the already tangible impacts.

- 84. To deliver this sub-programme, UN Environment Programme will build and strengthen partnerships for integrated ecosystem management especially by further engaging with academia, the finance sector and ministries of planning and finance as well as local governments and farmer organisations. Collaboration with multilateral environmental agreements.⁴⁶ non-governmental organizations, the media and United Nations entities will continue and be strengthened, especially with regard to sectoral advocacy groups, the United Nations Statistics Division, the United Nations Educational, Scientific and Cultural Organization (UNESCO), the Food and Agriculture Organisation of United nations, the United Nations Department of Economic and Social Affairs and multilateral organizations working on oceans.
- 85. The successful delivery of the sub-programme will require close collaboration with the other UN Environment Programme sub-programmes. Working with the environmental governance and environment under review sub-programmes, UN Environment Programme will help to provide the required enabling conditions. The sub-programme will work alongside the resource efficiency; chemicals, waste and air quality; climate change and resilience to disasters and conflicts sub-programmes to decrease some of the key pressures on ecosystems and build the resilience and mitigation capacity of ecosystems.

⁴⁶ Such as the Convention on Biological Diversity, the Convention on the Conservation of Migratory Species of Wild Animals, the Ramsar Convention on Wetlands and the Regionals Seas Conventions and Action Plans.



External factors and risks

86. A key risk for the successful delivery of the sub-programme lies in the willingness of various sectors and their respective advocacy groups to work with UN Environment Programme. UN Environment Programme can mitigate this risk through advocacy and building partnerships with sectors outside of the environment constituency. The risk may also be diminished if the integrated nature of the Sustainable Development Goals helps to build further interest in integrated ecosystem management. Furthermore, advances in technology (computing capacity, remote sensing and social media) can drive transparency, internalize externalities and promote better decision-making, therefore also positively supporting the delivery of the subprogramme. Achieving the subprogramme objectives will also require adequate resources mobilization.

Outputs planned for the biennium in pursuit of expected accomplishment (a): The health and productivity of marine, freshwater and terrestrial ecosystems are institutionalized in education, monitoring and cross-sector and transhoundary collaboration fromwaters of the national and interestrice leaves.

and	transboundary collaboration frameworks at the national and internat		
	ogramme of work output	Division accountable	Contributing division(s) and regional offices (ROs)
1.	Technical assistance and partnerships to establish indicators for biodiversity and ecosystem functioning and monitoring of key issues that have an impact on ecosystem functioning and ecosystem productivity	Science	Ecosystems, Communication, Law, Regional Offices
	Technical assistance and partnerships on effective conservation measures and monitoring thereof (ecosystem management, ecological representativeness and connectivity)	Ecosystems	Science, Communication, Economics, Regional Offices
	Support to United Nations and global efforts to standardize valuation and accounting of ecosystem services and goods (stocks and flows) and inclusion of natural capital in sustainable development monitoring systems, including inclus ive wealth accounting	Ecosystems	Economics, Science, Communication, Regional Offices
4.	Support to countries and/or transboundary frameworks to conduct valuation and accounting of ecosystem services	Economics	Ecosystems, Science, Communication, Economics, Regional Offices
	Advocacy and support to private sector and national institutions to conduct and deliver valuation and accounting of ecosystem services	Economics	Ecosystems Science, Communication, Economics, Regional Offices
6.	Development and dissemination of tools and methodologies for integrated ecosystem management	Ecosystems	Law, Economics, Communication, Regional Offices
	Support to cross-sectoral institutional frameworks and agreements for ecosystem management	Ecosystems	Law, Economics, Communication, Regional Offices
	Technical assistance and partnerships to establish national resource sustainability assessments of key ecosystem goods and services	Ecosystems	Law, Economics, Communication, Regional Offices
	Technical assistance and partnerships to include the ecosystem approach in education frameworks (e.g., in sectoral curricula and continuing education courses)	Ecosystems	Communication, Economics, Law, Science, Regional Offices
10.	Technical support to universities to provide continuing education on the ecosystems approach	Ecosystems	Communication, Economics, Law, Science, Regional Offices
	Development and promotion of innovative tools and technologies for the inclusion of the ecosystem approach in education frameworks	Ecosystems	Communication, Economics, Law, Science, Regional Offices

Commented [F10]: In general, the outputs are constructive and compelling

and the private sectors test the inclusion of the health and productivity decision-making	of ecosystems in ec	onomic
Support to public institutions to pilot the inclusion of ecosystem health and resource availability considerations in economic decision-making	Ecosystems	Law, Communication, Science, Regional Offices
Development and dissemination of tools and methodologies to incorporate ecosystem health and resource availability in economic decision-making	Economics	Law, Communication, Science, Regional Offices
 Awareness-raising of the role of economic decision-making in achieving ecosystem-related goals and resource sufficiency and the impact of ecosystem health and resource availability on socioeconomic outcomes 	Economics	Ecosystems, Law, Communication, Science, Regional Offices
Support to private-sector entities to pilot the inclusion of ecosystem health and resource availability considerations in economic decision-making	Economics	Ecosystems, Communication, Science, Law Regional Offices
 Development and dissemination of tools and methodologies to incorporate ecosystem health and resource availability in private sector economic decision-making 	Economics	Ecosystems, Communication, Science, Law Regional Offices
Awareness-raising of the role of financial decision-making in achieving ecosystem-related goals and resource availability and the impact of ecosystem health and resource availability on economic outcomes.	Economics	Ecosystems, Communication, Science, Law

 $\label{thm:control} Table~8~(a) \\ \textbf{Financial resource requirement by funding category: healthy and productive ecosystems}$

Category	Financial Resources (thousands of United States dollars)		
	2018-2019	Changes	2020-2021
A. Environment fund			
Post	19,400	(2,100)	17,300
Non-post	22,400	(10,900)	11,500
Subtotal A	41,800	(13,000)	28,800
B. Trust and earmarked funds			
Post	39,600	2,800	14,100
Non-post	39,000		28,300
Subtotal B	39,600	2,800	42,400
C. Global trust funds			
Post	80.500	32,000	14,100
Non-post	80,500		98,400
Subtotal C	80,500	32,000	112,500
D. Programme support costs			
Post	3.400	(1,300)	1,800
Non-post	3,400		300
Subtotal D	3,400	(1,300)	2,100
E. Regular Budget		·	
Post	4,119	-	4,119
Non-post	278	-	278
Subtotal E	4,397		4,397
Total (A+B+C+D+E)	169,697	20,500	190,197

 $\label{thm:control} Table~8~(b)\\ \textbf{Human resource requirement by funding category: healthy and productive ecosystems}$

Category	Staffing resources (number of posts)		
	2018-2019	Changes	2020-2021
A. Environment Fund	69	(4)	65
B. Trust and earmarked funds	13	35	48
C. Global trust funds	34	25	59
D. Programme support costs	6	3	9
E. Regular budget	14	(1)	13
$Total\;(A+B+C+D+E)$	136	58	194

Note: Figures may vary slightly due to rounding off.

Subprogramme 4 Environmental governance

United Nations Environment Assembly resolutions delivered through the sub-programme's work

Objective of the organization: Policy coherence and strong legal and institutional frameworks increasingly achieve environmental goals in the context of sustainable development

Relevant impact level

Target 1.b Create sound policy frameworks at the national, regional and international levels,
Sustainable Development

Target 1.b Create sound policy frameworks at the national, regional and international levels,
Sustainable Development

Target 1.b Create sound policy frameworks at the national, regional and international levels,
sustainable Development

Target 1.b Create sound policy frameworks at the national, regional and international levels,
sustainable Development

Target 1.b Create sound policy frameworks increasingly achieve

Target 1.b Create sound policy frameworks at the national, regional and international levels,
sustainable Development

Target 1.b Create sound policy frameworks at the national, regional and international levels,
sustainable Development

Target 1.b Create sound policy frameworks at the national, regional and international levels,
sustainable Development

Target 1.b Create sound policy frameworks at the national, regional and international levels,
sustainable Development

Target 1.b Create sound policy frameworks at the national, regional and international levels,
sustainable Development

Target 1.b Create sound policy frameworks at the national, regional and international levels,
sustainable Development

Target 1.b Create sound policy frameworks at the national, regional and international levels,
sustainable Development

Target 1.b Create sound policy frameworks at the national, regional and international levels,
sustainable Development

Target 1.b Create sound policy frameworks at the national, regional and international levels,
sustainable Development

Target 1.b Create sound policy frameworks at the national, regional and international levels,
sustainable Development

Target 1.b Create sound policy frameworks at the national, regional and international levels,
susta based on pro-poor and gender-sensitive development strategies, to support accelerated investment in poverty eradication actions; **Ib.1** Proportion of government recurrent and capital spending to sectors that disproportionately benefit women, the poor and vulnerable groups (tier

Target 16.10 Ensure public access to information and protect fundamental freedoms, in accordance with national legislation and international agreements;
16.10.1 Number of yerified cases of killing, kidnapping, enforced disappearance, arbitrary detention and torture of journalists, associated media personnel, trade unionists and human rights advocates in the previous 12 months (custodian agency: OHCHR; partner agencies: ILO, UNESCO; Tier III)

Target 16.b Promote and enforce non-discriminatory laws and policies for sustainable development; 16.b.1 Proportion of population reporting having personally felt discriminated against or harassed in the previous 12 months on the basis of a ground of discrimination prohibited under international human rights law (custodian agency: OHCHR - Tier III)

Target 17.14 Enhance policy coherence for sustainable development; 17.14.1 Number of

Target 17.14 Enhance policy coherence for sustainable development; 17.14.1 Number of countries with mechanisms in place to enhance policy coherence of sustainable development (custodian agency: I/N Environment Programme—Tier III)
United Nations Environment Assembly Resolution 1/11. Coordination across the United Nations system in the field of the environment, including the Environment Management Group;
United Nations Environment Assembly Resolution 1/12. Relationship between the United Nations Environment Programme and multilateral environmental agreements;
United Nations Environment Assembly Resolution 1/13. Implementation of Principle 10 of the Rio Declaration on Environment and Development.
United Nations Environment Assembly Resolution 2/2 Role and functions of the regional forums of ministers of the environment and environment authorities;
United Nations Environment Assembly Resolution 2/5 Delivering on the 2030 Agenda for Sustainable Development.

Sustainable Development; United Nations Environment Assembly Resolution 2/16 Mainstreaming of biodiversity for well-

United Nations Environment Assembly Resolution 2/17 Enhancing the work of the United

United Nations Environment Assembly Resolution 2/17 Enhancing the work of the United Nations Environment Programme in facilitating cooperation, collaboration and synergies among biodiversity-related conventions:

United Nations Environment Assembly Resolution 2/18 Relationship between the United Nations Environment Programme and the multilateral environmental agreements for which it provides the secretariat;

United Nations Environment Assembly Resolution 2/19 Midterm review of the fourth Programme for the Development and Periodic Review of Environmental Law (Montevideo Programment);

United Nations Environment Assembly Resolution 2/25 Application of Principle 10 of the Rio Declaration on Environment and Development in the Latin America and Caribbean Region United Nations Environment Assembly Resolution 3/2 Pollution mitigation by mainstreaming biodiversity into key sectors; biodiversity into key sectors;

United Nations Environment Assembly Resolution 3/3 Contributions of the United Nations Environment Assembly to the High-Level Political Forum on Sustainable Development; United Nations Environment Assembly Resolution 3/11. Implementation of paragraph 88 (a)—(h) of the outcome document of the United Nations Conference on Sustainable Development, entitled "The future we wan".

⁴⁷ The subprogramme, through its cross-cutting and enabling nature, also contributes to progress on impact indicators primarily addressed by other subprogrammes, in particular indicators 3.9.1, 13.b.1, 14.1.1, 15.c.1, 15.7.1 and 15. a.1.

Commented [F11]: somewhere the list of expected accomplishments and targets we would like to see recognition that UNEP should seek and be held accountable to raise funds to promote stronger national-level law development and implementation in the same manner that it has obtained GEF funding to promote the Model Lead Paint law. Now that it has been demonstrated that it can raise funds for model law efforts the POWB should set an expectation that it pursues this type of funding.

Expected accomplishments of the Secretaria (a) The international community increasingly converges on common and integrated approaches to objectives and implement the 2030 Agenda for Sustainable Development

Indicators of achievement Targets45 (i) Uptake by United Nations entities, international organizations and fora ofenvironmental policy issues or approaches emerging from UN Environment Programme policy advice Unit of measure: (a) Number of official policy

documents, strategies, initiatives or plans of United Nations entities, international Nations entities, international organizations or emerging from intergovernmental fora at the global level that integrate policy issues or approaches emerging from UN Environment Programme policy advice

b) Number of official policy b) Number of official policy documents, strategies, initiatives or plans of United Nations entities, international organizations or emerging from fora sessions at the regional level that integrate policy issues or annoaches. policy issues or approaches emerging from UN Environment Programme policy advice

implementation of multilateral environmental agreements or other multilateral institutional mechanisms as a result of UN Environment Programme Unit of measure:
Number of entities at the national, regional or global levels that have integrated approaches for enhanced coordination, cooperation and couperists in the coordination of the coordination o

synergies in the

December 2017 (baseline): 0 December 2019 (expected): +4 Progress expected by Progress expected by
December 2020: +3(7)
Progress expected by June
2021: +1 (8)
December 2021: +2 (10)
Data sources and analysis plan: Review of official documents of

and outcome documents of United Nations entities and their interagency mechanisms, international organizations and fora December 2017 (baseline): 0 December 2019 (expected): +8

(8)
Progress expected by
December 2020: +4 (12)
Progress expected by June
20 21: +2 (14)
December 2021: +2 (16)
Data sources and analysis plan: Review of official documents and outcome documents of United Nations entities and their interagency mechanisms, international organizations and fora

December 2017 (baseline): 0 ii) Increase in the uptake of approaches for the coherent December 2019 (expected): +16(16) Progress expected by December 2020: +8 (24) Progress expected by June 2021: +4 (28) December 2021: +4 (32)

Data sources and analysis

plan: Review of documents produced in relation to the implementation of multilateral environmental agreements, including: national reports; national and regional policies

Relevant Global Sustainable Relevant Global Sustainable
Development Indicators
17.14.1. Number of countries
with mechanisms in place to
enhance policy coherence of
sustainable development
(custodian agency UN
Environment Programme Environment Programme. Tier III)

17.16.1 Number of countries 17.16.1 Number of countries reporting progress in multi-stakeholder development effectiveness monitoring frameworks that support the achievement of the sustainable development goals (custodian agencies: OECD, agencies: OECD, UNDP; partner agency: UN Environment Programme; Tier

17.14.1. Number of countries 17.14.1. Number of countries with mechanisms in place to enhance policy coherence of sustainable development (custodian agency UN Environment Programme, Tier III)

17.16.1 Number of countries reporting progress in multi-stakeholder development stakeholder development effectiveness monitoring frameworks that support the achievement of the sustainable development goals (custodian agencies: OECD, UNDP; partner agency: UN Environment Programme; Tier II)

II) 17.14.1. Number of countries with mechanisms in place to enhance policy coherence of sustainable development (custodian agency UN Environment Programme, Tier

⁴⁸ Some of the December 2017 baselines below are indicated as zero because the closest previous programme of work indicator tracked issues instead of entities and is not comparable. Therefore, progress in the previous indicators cannot be carried forward.

Commented [F12]: The indicator (iii) is interesting in so far as it gives a potential for focus on national level implementation - perhaps this could be enhanced by suggesting that indicator (i) and (ii) should be combined into a single indicator at the international institutional level.

- The indicator (iii) should include the following phrase at the end: "as a result of UN Environment Programme
- The footnote 49, seems to undercut the national direction of the text to which it is attached. Footnote 49 seems to prefer the development of international law and institutional capacity over national level implementation of national environmental protection priorities - for example, the last sentence states that results may include new regional or global legal agreements, the establishment of networks or other cooperative frameworks, and the adoption of international standards or guidelines. This sentence should be replaced with one that focuses on national implementation, such as "Results of UNEP's activities may include improvements in the clarity and enforceability of national laws and regulations; enhanced public access to environmental information and effective participation in commenting on national or subnational environmental policies or regulations, EIAs, permits, and other key environmental decisions; improvements in the institutional and citizen capacity at the national and subnational level to enforce environmental laws and ensure compliance with environmental laws; increased institutional capacity to resolve environmental disputes including through adjudication; and strengthened institutions to prevent corruption in environmental decisionmaking.
- · The footnote 49 refers to "the recognition and promotion of environmental rights" - we suggest the context refer to the national or subnational levels

implementation of multilateral environmental agreements or other agreements or other multilateral institutional mechanisms in their policy documents, strategies, action plans, or institutional frameworks (iii) Increase in concerted policy action taken by countries on environmental issues of international concern⁹⁹

strategies and actions plans: resolutions, decisions and other documents of multilateral environmental agreements and related bodies.

December 2017 (baseline): 0 December 2019 (expected): TBD Progress expected by December 2020: +1 (1)

Unit of measure: Number of environmental issues of international concern addressed by Governments

Progress expected by June 2019: +0 (1) December 2021: +1 (2) Data sources and analysis

through concerted policy action, including international

Review of outcomes of

legal agreements, as a result of UN Environment Programme supported

countries that have enhanced

institutional capacity and

legal frameworks to fully

implement the multilateral

Goals
Unit of measure:
Number of countries that
demonstrate progress in one
or more dimensions of

frameworks50 as a result of

UN Environment Programme

enhancing institutional

capacity and legal

environmental agreements

(b) Institutional capacities and (i) Increase in the number of

policy and/or legal frameworks enhanced to

environmental goals.

achieve internationally agreed

including the 2030 Agenda for

Sustainable Development and the Sustainable Development

December 2017 (baseline): 0 December 2019 (expected): +20(20)

Progress expected by December 2020: +8 (28) Progress expected by June 2021: +4 (32) De cember 2021: +4 (36)

and for the achievement of internationally agreed environmental goals including the Sustainable Development December 2021: +4 (36)
Data sources and analysis
plan: Review of relevant
legislation portals and national
reports prepared in the context
of multilateral environmental
agreements and Agenda 2030 implementation on institutional and legal action taken at national level

16.10.2 Number of countries that adopt and implement constitutional, statutory and/or policy guarantees for public ccess to information (Custodian Agency: UNESCO-UIS; partner agencies: World Bank, UN Environment Programme; Tier II)

17.14.1. Number of countries 17.14.1. Number of countries with mechanisms in place to enhance policy coherence of sustainable development (custodian agency UN Environment Programme, Tier

5.a.2 Proportion of countries where the legal framework (including customary law) guarantees women's equal rights to land ownership and/or control (Custodian agency: FAO; partner agencies World Bank, UN

12.4.1 Number of parties to international multilateral environmental agreements on hazardous waste, and other chemicals that meet their commitments and obligations in transmitting information as required by each relevant agreement (Custodian Agency: UN Environment Programme; Tier I)

⁴⁹ Environmental priorities are defined by Environment Assembly resolutions or other intergovernmental processes and may include the implementation of Principle 10 of the Rio Declaration on Environment and Development on access to information, public participation and access to justice in environmental matres, the progressive development of environmental law, addressing crimes with serious impacts on the environment, marine plastic litter and micro-plastics, the recognition and promotion of environmental rights, and other issues that may emerge over time. Results expected may include new regional or global legal agreements, the establishment of networks or other cooperation frameworks to address issues such as illegal trade in environmentally sensitive commodities or transboundary pollution, and the adoption of international standards or guidelines.

**Countries or groups of countries demonstrate improvement in their institutional capacity and legal frameworks through progress in the following areas: (a) institutionalization of intersectoral dialogues focusing on the environment among sectoral national institutions; (b) general and sectoral environmental legislation adopted or strengthened to address countries* environmental objectives and implement multilateral environmental agreements; (c) participatory mechanisms on environment of national legislation; (e) evidence of participation of major groups and stakeholders in institutional decision-making processes (for example, as part of environmental impact assessments). es and may include the implementation of Principle 10 of the Rio Declaration on Environment and

Commented [F13]: The concept "enhanced institutional capacity" should expressly capture improving: laws and regulations to make them more clear and enforceable: improving public access to environmental information and effective participation in commenting on draft regulations, EIAs, permits, and other key environmental decisions; both institutional and citizen capacity to enforce environmental laws and ensure compliance with environmental laws; institutional capacity to resolve environmental disputes including through adjudication; and institutions to prevent corruption in environmental decisionmaking. (Footnote 50 goes a bit of the way towards expressing some of these ideas)

- In footnote 50 the category (a) should be deleted insofar as it only speaks to "dialogues" which might mean no more than convening a meeting.
- Target (i) should include the following phrase at the end: "as a result of UN Environment Programme support." UNEP should take credit for national level law improvement that it provided support towards achieving.
- Target (ii) should both clearly state "at the national or subnational level" and it should end with the phrase "as a result of UN Environment Programme support." The unit of measure (a) should refer to "United Nations Environment Programme country teams" rather than "United Nations country teams" The unit of measure (b) should include the phrase "as a result of UN Environment Programme support.
- Target (iii) should clearly state at the national-level we are not convinced that building partnerships at the international level enhances national-level institutional capacities. Again, Target (iii) should include the phrase "as a result of UN Environment Programme support.
- · A Target (iv) could be added developing model national laws addressing one or more internationally recognized environmental problems, such as a model law addressing land-based sources of waste to prevent such sources from becoming marine pollution, or such as a model law addressing sources of particulate matter air pollution, or such as a model law for one or all of the Bali Guidelines for National Legislation on Access to Information, Public Participation and Access to Justice.

13.2.1 Number of countries that have communicated the establishment or operationalization of an integrated policylstrategy/plan which increases their ability to adapt to the adverse impacts of climate change, and foster climate resilience and low greenhouse gas emissions development in a manner that does not threaten food production (including a national adaptation plan, nationally determined contribution, national communication, biennial update report or other) (Custodian Agency: UNFCCC; partner agencies: UN Environment Programme, WMO, WHO; Tier III)

WMO, WHO; Irer III)

15.6.1 Number of countries that have adopted legislative, administrative and policy frameworks to ensure fair and equitable sharing of benefits (custodian agency CBD secretariat, Tier I)

15.8.1 Proportion of countries adopting relevant national legislation and adequately resourcing the prevention or control of invasive ailen species (custodian Agency UUCN, Tier II)

16.10.2 Number of countries that adopt and implement constitutional, statutory and/or policy guarantees for public access to information (Custodian Agency; UNESCO-UIS; partner agencies: World Bank, UN Environment Programme; Tier II)

17.14.1. Number of countries with mechanisms in place to enhance policy coherence of sustainable development (custodian agency UN Environment Programme, Tier III)

(ii) Increase in the integration of the environment in sustainable development planning, including as part of achieving the Sustainable Development Goals Unit of measure:

(a) Percentage of United Nations country teams developing United Nations common programming frameworks that integrate environmental goals in such frameworks

(a) December 2017 (baseline):
TBD

December 2019 (expected): 70
per cent
December 2020: 30 per cent (of December 2021: 420 per cent (

plan: Review of United Nations Development Assistance Framework (UNDAF) and other One UN planning frameworks; 16.10.2 Number of countries that adopt and implement constitutional, statutory and/or policy guarantees for public access to information (UNESCO, Tier II)

17.14.1. Number of countries with mechanisms in place to enhance policy coherence of sustainable development (Custodian Agency UN Environment Programme, Tier III)

17.15.1 Extent of use of country-owned results frameworks and planning tools by providers of development cooperation (Custodian Agency UNDP, OECD, Tier II)

(b) Number of countries that integrate environmental goals in national or subnational sustainable development plans, strategies, action plans or budgeting processes

(b) December 2017 (baseline): TBD December 2019 (expected): +20 (20) +20 (20)
Progress expected by
December 2020: +8 (28)
Progress expected by June
2021: +4 (32)
December 2021: +4 (32)
Data sources and analysis

plan: Review of information collected from countries on national sustainable national sustainable development policies, strategies, action plans and budgets that embed environmental objectives, including as reported in voluntary national reviews 16.10.2 Number of countries that adopt and implement constitutional, statutory and/or policy guarantees for public access to information (UNESCO, Tier II)

15.9.1 Progress towards national targets established in accordance with Aichi Biodiversity Target 2 of the Strategic Plan for Biodiversity 2011-202 (Aichi Target 2 indicator measures 'Number of indicator measures "Number of countries that have integrated biodiversity in National Development Plans, poverty reduction strategies or other key development plans") (Custodian Agency CBD secretariat, UN Environment Programme, Tier III)

with mechanisms in place to enhance policy coherence of sustainable development (Custodian Agency UN Environment Programme, Tier III) 17.16.1 Number of countries 17.1.6.1 Number of countries reporting progress in multi-stakeholder development effectiveness monitoring frameworks that support the achievement of the sustainable development goals (Custodian Agencies: OECD and UNDP, Partner Agency: UN Environment Programme, Tier II).

17.14.1. Number of countries

(iii) Number of partnerships between UN Environment between UN Environment
Programme and major groups
and stakeholder
representatives to promote the
achievement of
internationally agreed
environmental goals,
including the Sustainable
Development Goals
Unit of measure:
Partnership agreements
between UN Environment
Programme and Programme and esentatives of major representatives of major groups and stakeholders which result in promoting the achievement of internationally agreed environmental goals, including the Sustainable Development Goals

December 2017 (baseline): 12 December 2019 (expected): +13(25) +13 (25)
Progress expected by
December 2020: +3 (28)
Progress expected by June
2021: +1 (29)
December 2021: +2 (31)
Data sources and analysis **plan:** Information available in

websites, reports or press releases on initiatives undertaken in the context of undertaken in the context of strategic cooperation agreements signed between UN Environment Programme and organizations representing major groups and stakeholders

Strategy

- 87. The overall objective of the subprogramme is to strengthen environmental governance to support the achievement of internationally agreed environmental goals and the implementation of the 2030 Agenda for Sustainable Development. The ultimate goal is that by 2030 the environmental dimension of sustainable development is addressed through inclusive, sustainable and coherent governance arrangements. This will be a basis for effectively addressing environmental priorities and setting in motion a long-term positive trajectory for the environment, with the contribution of all.
- 88. Important ingredients for inclusive, sustainable and coherent governance include: data and science-based, well-informed and coherent policies; mechanisms to translate multilateral environmental agreements, the sustainable development goals, and the internationally agreed environmental goals and other international commitments into national policies, legislation and action, and to ensure that such action is well coordinated; legal instruments and institutional frameworks that enable countries to work together to solve environmental issues that cut across national borders and to address national priorities effectively; institutions that are able to enforce the law and address violations and whose action is founded in the rule of law; and the recognition and promotion of environmental rights, including space for stakeholders'
- 89. The subprogramme will promote the strengthening of these ingredients and will focus on priority themes that have emerged from UN Environment Assembly resolutions, multilateral environmental agreements, UN General Assembly resolutions (IN Human Rights Council resolutions, and other global frameworks. These themes include cross-cutting governance issues, such as access to information, public participation and access to justice and crimes with serious impacts on the environment, and specific thematic areas such as biodiversity and wildlife, climate, chemicals and wastes and pollution. For instance, the subprogramme will complement the work of other subprogrammes on marine plastic litter and microplastics and lead contamination and will implement and contribute to relevant UN Environment. Assembly resolutions:
- 90. In 2020–2021, the UN Environment Programme will continue to pursue the same expected accomplishments and to measure progress through the same indicators. Some units of measure have been slightly modified to better reflect the nature of the work undertaken. UN Environment Programme will focus on strengthening the visibility of the environment and of UN Environment Assembly messages at the High-Level Political Forum and at the regional sustainable development fora, and the convening of regional ministerial environmental fora. It will continue to provide the secretariat for, participate in and chair the Environment Management Group, a key avenue to ensure the UN system follows coherent approaches on the environment. The UN Environment Programme will continue to promote the uptake of environmentally sound practices in the UN system through initiatives dedicated to greening United Nations operations and will embed its efforts in the revised institutional framework resulting from the ongoing UN reform. UN Environment Programme will also continue to promote better coordination, cooperation and synergies in the implementation of Multilateral Environmental Agreements by engaging with the relevant agreements' secretariats and member states.
- 91. The subprogramme will also promote international agreements and cooperation on issues of regional and global significance, by supporting relevant intergovernmental processes. It will focus on issues of priority to member states, including those highlighted in UN Environment Assembly Resolution 2/19 on the progressive development of environmental law, and in response to other global or regional mandates.
- 92. The UN Environment Programme will also promote stronger national institutions, better implementation and enforcement capacities, improved public information and awareness, and enhanced policies and laws to enable the achievement of environmental goals. It will ensure that gender- responsiveness and social inclusion are integrated in all institutional strengthening efforts and will promote the inclusive and gender-sensitive nature of policies and laws. To this end, it will invest in knowledge tools, training and technical assistance, communication and dissemination in partnership with

⁵¹ These include resolutions primarily addressed by other subprogrammes, such as resolutions 1/3 Illegal trade in wildlife and 2/14 Illegal trade in wildlife and forest products, 2/6 Supporting the Paris Agreement, 27 Sound management of chemicals and waste, 2/11 and 3/7 Marine plastic litter and micro-plastics, and 3/9 Eliminating exposure to lead paint and promoting environmentally sound management of waste lead-acid batteries.

- key global and local actors including to make the linkages between environmental aims and the principle of "Leaving No One Behind" more operational. It will harness its strategic regional presence and base its interventions on assessed needs.
- 93. UN Environment Programme will work with the most important actors for change, including not only policymakers, legislators, and other public stakeholders, who are at the core of enacting and promoting the implementation of policy and legal frameworks, but also the civil society, indigenous peoples, faith based organizations, the media and the private sector, whose engagement is essential to ensure that all spheres of society engage in active efforts to promote environmental sustainability. The UN Environment Programme will build partnerships and engage in initiatives with representatives of these groups and with relevant organizations, with the aim to increase awareness globally, deepen the engagement of communities and citizens, strengthen compliance, and promote sustainable investments when relevant. It will also continue to promote the environmental rule of law and environmental rights and their safe enjoyment, in close collaboration with human rights focused organizations in the UN system.
- 94. The UN Environment Programme will rely on "Delivering as one" efforts and partnerships with other United Nations entities and players on the ground, building and expanding on successful joint initiatives, including the UNDP-UN Environment Poverty-Environment Action for Sustainable Development Goals, and fully harnessing the opportunities offered by a reformed UN system for closer engagement at national level. It will strengthen and expand its collaboration with United Nations entities and bodies and other international organizations working on environmental governance, including UNDP. UN DESA, FAO, UNODC, UNOHCHR, UN Habitat, the United Nations Rule of Law Unit, Regional Economic and Social Commissions, the Organization of American States, secretariats of multilateral environmental agreements, Interpol, the World Bank among many others. It will also work with networks of institutions and experts, including judges and prosecutors' networks, parliamentarians' organizations, customs and other enforcement networks, national and regional networks of environmental defenders, universities and centres of excellence. It will, for instance, work with the Global Judical Institute on the Environment to strengthen environmental law capacities of judicial bodies worldwide.
- 95. Through the Environmental Governance sub-programme, the UN Environment Programme will contribute to those sustainable development goals and targets that address specific environmental priorities in all of the 17 goals, with a strong focus on goals 16 on peace, justice and institutions and 17 on partnerships for the goals. The UN Environment Programme, as the custodian agency for indicator 17.14.1 on policy coherence for sustainable development will work with partners and member states in refining and applying a methodology for measuring and further advancing mechanisms for policy coherence at the national level. The sub-programme also facilitates the achievement of the thematic objectives of other sub-programmes by putting in place the enabling conditions for environmental action in all environmental spheres.

External factors and risks

96. Critical drivers to achieve the expected results are sustained engagement and ownership by Governments and other targeted stakeholders in the efforts planned. An important driver will be the effective positioning of UN Environment Programme within the reformed UN Development System and related interagency processes to implement the 2030 Agenda and specific Sustainable Development Golas. Risks include corruption, political instability and insecurity, as these could undermine UN Environment Programme's efforts in promoting the implementation of the environmental rule of law and more broadly in achieving the expected long-term impact - environmental issues are handled in an inclusive, sustainable and coherent manner based on integrated policy and effective norms and institutions at all levels of governance - in line with Goal 16. Another risk is the availability of non-earmarked funding for UN Environment Programme, as this will highly affect delivery of subprogramme activities and achievement of the expected accomplishments. Mitigating measures include, besides intensified resource mobilization efforts, the use of sustainable delivery models, for example the mainstreaming of environmental governance tools into other UN Environment Programme's programmes and those of its partners.

	mmunity increasingly converges on common and integrated approaches d implement the 2030 Agenda for Sustainable Development	to achieve environm	ental objectives
Pr	ogramme of work output	Division accountable	Contributing division(s) and regional offices (ROs)
1.	Advisory services and secretariat support to global intergovernmental processes and for addressing the environmental dimension of the 2030 Agenda for Sustainable Development	Law Division	Regional Offices Science Division
2.	Advisory services and secretariat support to regional and subregional intergovernmental processes and for addressing the environmental dimension of the 2030 Agenda for Sustainable Development	Regional Offices	All Divisions
3.	Advisory services on system-wide coherence on the environment and greening United Nations operations, and secretariat services to interagency mechanisms on environment and sustainable development issues	Law Division	Environment Management Group secretariat, Economy Division
4.	Advisory services to Governments to promote synergies in the implementation of multilateral environmental agreements and other multilateral institutional arrangements	Law Division	Ecosystems Division, Economy Division, Regional Offices
5.	Information and knowledge management products on the coherent and synergistic implementation of MEAs, the implementation of the environmental dimension of the 2030 Agenda for Sustainable Development and on legal and institutional responses to emerging environmental sissues of international concern	Law Division	Science Division
6.	Technical support to cooperation frameworks for the management of transboundary natural resources and intergovernmental processes that regulate international environmental issues	Law Division	Ecosystems Division, Economy Division, Regional Offices
po	atputs planned for the biennium in pursuit of expected accomplish licy and/or legal frameworks enhanced to achieve internationally agree 30 Agenda for Sustainable Development and the Sustainable Development	ed environmental go	
1.	Advisory services and capacity development to strengthen institutional capacity and policy and legal frameworks for effectively and inclusively addressing the environmental dimension of Sustainable Development Goals	Law Division	Regional Offices

Advisory services to support the integration of environmental priorities into United Nations common country programming processes	Regional Offices	Policy and Programme Division
 Advisory services to support countries in applying integrated approaches to the three dimensions of sustainable development in national and subnational planning and policymaking, including to promote poverty and environment linkages 	Ecosystems Division	Law Division, Regional Offices
4. Engagement with major groups and stakeholders to promote the development of partnerships to advance the implementation of internationally agreed environmental goals including the sustainable development goals and strengthen the application of principle 10 of the Rio Declaration on Environment and Development and the Ball Giudelines	Law Division	Governance Affairs, Policy and Programme Division, Regional Offices
 Outreach products and services provided to Governments, citizens private companies and civil society organizations to increase awareness of achieving environmental goals through policy and/or legal frameworks 	Division	Law Division, Policy and Programme Division,

 $\label{thm:control} Table \ 9 \ (a) \\ \textbf{Financial resource requirement by funding category: environmental governance}$

	Financial Resources (thousands of United States dollars)			
Category	2018-2019			
A. Environment fund				
Post	16,700	(1,800)	14,900	
Non-post	19,200	(9,300)	9,900	
Subtotal A	35,900	(11,100)	24,800	
B. Trust and earmarked funds				
Post	32,800	8,800	8,500	
Non-post	32,000	0,000	33,100	
Subtotal B	32,800	8,800	41,600	
C. Global trust funds				
Post	-	100	100	
Non-post		400	400	
Subtotal C	-	500	500	
D. Programme support costs				
Post	2,400	(300)	700	
Non-post	2,400	(300)	1,400	
Subtotal D	2,400	(300)	2,100	
E. Regular Budget				
Post	7,427	-	7,427	
Non-post	278	-	278	
Subtotal E	7,705		7,705	
Total (A+B+C+D+E)	78,805	(2,100)	76,705	

Table 9 (b) Human resource requirement by funding category: environmental governance

Category	Staffing resources (number of posts)			
Category	2018-2019	Changes	2020-2021	
A. Environment Fund	64	2	66	
B. Trust and earmarked funds	49	(21)	28	
C. Global trust funds	-	1	1	
D. Programme support costs	6	(3)	3	
E. Regular budget	23		23	
Total $(A + B + C + D + E)$	142	(21)	121	

Note: Figures may vary slightly due to rounding off.

Subprogramme 5 Chemicals, waste and air quality

Objective of the organization: Sound management of chemicals and waste and improved air quality contribute to a healthier environment and better health for all

Relevant impact level

*auget 5.97. By 20.30, substantially reduce the number of deaths and illnesses from hazardous chemicals and air, water and soil pollution and contamination Indicators: 3.9.1 Mortality rate attributed to household and ambient air pollution — custodian agency. WHO, Ter 1, 5.9.2 Mortality rate attributed to unsafe water, unsafe sanitation and lack of frygiene—custodian agency. WHO, Ter 1, 39.3 Mortality rate attributed to unintentional poisoning—custodian agency. WHO, Tier 1

Target 6.3: By 2030, improve water quality by reducing pollution, eliminating dumping and minimizing release of hazardous chemicals and materials, halving the proportion of untreated wastewater and substantially increasing recycling and safe reuse globally. Indicators: 6.3.1 Proportion of wastewater safely treated – custodian agencies: WHO, UN-Habitat, UNSD – Tier II, 6.3.2 Proportion of bodies of water with good ambient water – custodian agency: UN Environment Programme — Tier II

Target 11.6: By 2030, reduce the adverse per capita environmental impact of cities, including by paying special attention to air quality and municipal and other waste management. Indicators: 11.6.1 Proportion of urban solid waste regulary collected and with adequate find discharge out of total urban solid waste generated, by cities — custodian agency: UN-Habitat, UNSD — Tier II 11.6.2 Annual mean levels of fine particulate matter (e.g. PM_{2.5} and PM₁₀) in cities (population weighted) — custodian agency: WHO, Tier I

Target 12.4: By 2020, achieve the environmentally sound management of chemicals and all wastes throughout their life cycle, in accordance with agreed international frameworks, and significantly reduce their release to air, water and soil in order to minimize their adverse impacts on human health and the environment. Indicators: 12.4.1 Number of parties to international multilateral environmental agreements on hazardous waste, and other chemicals that meet their commitments and obligations in transmitting information as required by each relevant agreement— custodian agency: UN Environment Programme—Tier I, 12.4.2 Hazardous waste generated per capita and proportion of hazardous waste treated, by type of treatment—custodian agency: UNSD, UN Environment Programme—Tier III

Target 12.5: By 2030, substantially reduce waste generation through prevention, reduction, recycling and reuse. Indicator: 12.5.1 National recycling rate, tons of material recycled—custodian agency: UNSD, UN Environment Programme—Tier III

Target 14.1 By 2025, prevent and significantly reduce marine pollution of all kinds, in pa To a land hased activities, including marine debris and nutrient pollution, Indicator: 14.1.1 Index of coastal eutrophication and floating plastic debris density – custodian agency: UN Environment Programme – Tier III

United Nations Environment Assembly resolutions delivered through the sub-programme's work

United Nations Environment Assembly resolution 1/5 Chemicals and waste

United Nations Environment Assembly resolution 1/6 Marine plastic debris and microplastics United Nations Environment Assembly resolution 1/6 Marine plastic debris and microplastics United Nations Environment Assembly resolution 1/7 Strengthening the role of the United Nations Environment Programme in promoting air quality United Nations Environment Assembly resolution 2/7 Sound management of chemicals and

waste
United Nations Environment Assembly resolution 2/11 Marine plastic debris and microplastics
United Nations Environment Assembly resolution 2/21 Sand and dust storms
United Nations Environment Assembly resolution 3/2 Pollution mitigation by mainstreaming
biodiversity into key sectors
United Nations Environment Assembly resolution 3/4 Environment and health
United Nations Environment Assembly resolution 3/6 Managing soil pollution to achieve
Superiorbale Davisonment

Sustainable Development
United Nations Environment Assembly resolution 3/7 Marine litter and microplastics United Nations Environment Assembly resolution 3/8 Preventing and reducing air pollution to improve air quality globally

United Nations Environment Assembly resolution 3/9 Eliminating exposure to lead paint and promoting environmentally sound management of waste lead-acid batteries
United Nations Environment Assembly resolution 3/10 Addressing water pollution to protect and

UNE	P/EA.	4/4

Expected accomplishments of the secretariat

(a) Policies and legal, institutional and fiscal strategies and mechanisms for sound chemical smanagement developed or implemented in countries within the framework of relevant multilateral environmental agreements and the Strategic Approach to International Chemicals Management (SAICM)⁵²

Indicators of achievement

(i) Increase in the number of (i) Increase in the number of governments at all levels that are developing or implementing policies, strategies, legislation or action plans that promote sound management of chemicals and/or implementation of multilateral environmental agreements and SAICM Unit of measure: Number of governments reporting new policies Number of governments reporting new policies, strategies, legislation or action plans developed/adopted or implemented concerning general issues as well as specifics, including jon, mercury, persistent organic pollutants, ozone-depleting substances⁵³ and other chemical priority lareas ⁵⁴

Targets

December 2017 (baseline): 0 December 2019 (estimate): 15 Progress expected by December 2020: +10 (25) Progress expected by June 2021: +5 (30) December 2021: +5 (35) Data sources and analysis plan:

Official government correspondence and documents

Relevant Global Sustainable Development

Indicators 12.4.1 Number of parties to 12.4.1 Number of parties to international multilateral environmental agreements on hazardous waste, and other chemicals that meet their commitments and obligations in transmitting information as required by each relevant agreement – UN Environment Programme — Tier I Programme - Tier I

areas⁵⁴
(ii) Increase in the number of December 2017 (baseline): 0 December 2019 (estimate): 20

private companies/industries that have undertaken action on improving chemicals management Progress expected by December 2020: +5 (25) Unit of measure:

Progress expected by June 2021: +2 (27)
December 2019: +3 (30) Number of private companies/ industries

Data sources and analysis plan:

Annual company reports, official communications,

Commented [F14]: Suggest including lead in paint in this list of priority areas

Commented [F15]: Please add reference in these indicators to UNEP's role in increasing government policies/actions (e.g. "Increase in governments that use UNEP guidance/capacity building to develop and implement policies...", "increase in private companies that take action based on UNEP links and analysis"...). Please disaggregate the indicators so UNEP reports on both national actions and sub-national actions.

⁵² This refers to the broader global chemicals and waste agenda
⁵³ This will include reporting and information exchange done under the multilateral environmental agreements (such as the Basel Convention on the Control of Transboundary Movements of Hazardous Wastes and Their Disposa; the Rotterdam Convention on the Prior Informed Consent Procedure for Certain Hazardous Chemicals and Pesticides in International Trade and the Stockholm Convention on Persistent Organic Pollutants, the Montreal Protocol on Substances that Deplete the Ozone Layer, and the Minamata Convention on Mercury) and the Strategic Approach to International Chemicals Management.
⁵⁴ Examples of priority chemical areas include lead in paint, chemicals in products, highly hazardous pesticides and environmentally persistent pharmaceutical pollutants.

(iii) Increase in the number of civil society organizations that have undertaken action on have undertaken action of improving chemicals management Unit of measure: Number of civil society organizations

(i) Increase in the number of governments at all levels that are implementing waste prevention and sound management policies and good practices, in accordance with

practices, in accordance wit relevant multilateral environmental agreements, SAICM and other relevant international agreements Unit of measure: Number of governments

(b) Policies and legal and institutional and fiscal strategies and mechanisms for waste prevention and sound management developed or implemented in countries

within the framework of relevant multilateral environmental agreements

December 2017 (baseline): 0 December 2019 (estimate): 20 Progress expected by December 2020: +10 (30) Progress expected by June 2021: +5 (35)

December 2021: +5 (40)

Data sources and analysis plan:

Annual civil society organization reports, official communications, surveys December 2017 (baseline): 5

(TBC) December 2019 (estimate): 8 Progress expected by December 2020: +1 (9) Progress expected by June 2021: +2 (11)

December 2021: +3 (14)

Number of countries reporting implementation of policies and good practices for waste prevention and sound waste management

international multilateral environmental agreements on hazardous waste, and other chemicals that meet their commitments and obligations in transmitting information as required by each relevant agreement – UN Environment

12.5.1 National recycling rate, tons of material recycled – Tier III

12.4.2 Hazardous waste generated per capita and proportion of hazardous waste treated, by type of treatment – UNSD, UN Environment Programme Tier III

14.1.1 Index of coastal eutrophication and floating plastic debris density – UNSD, UN Environment Programme - Tier III

(ii) Increase in the number of private companies/industries that are implementing policies and good practices for waste prevention and sound waste management Unit of measure: Number of private companies/ industries industries

December 2017 (baseline): 5 (TBC) December 2019 (estimate): 11 Progress expected by December 2020: +2 (13) Progress expected by June 2021: +2 (15)
December 2021: +2 (17)

Data sources and analysis plan: Annual company reports, official communications, survevs

12.5.1 National recycling rate, tons of material recycled – UNSD, UN Environment Programme Tier III

14.1.1 Index of coastal eutrophication and floating plastic debris density – UNSD, UN Environment Programme - Tier III

Commented [F16]: • Suggest not referencing SAICM in indicator (i), which is focused on waste management, because SAICM does not currently cover waste. For all three indicators, the same comment applies as above there needs to be some reference to how UNEP was involved in achieving this progress.

UNEP/EA.4/4

(c) National emissions (c) National emissions sources identified, policies, legal, regulatory, fiscal and institutional frameworks and mechanisms for the reduction of air pollution developed, institutional capacity built for improved air quality, and air quality assessments

(i) Increase in the number of (i) Increase in the number of governments at all levels that have developed and/or are using national emission inventories and air quality assessments with publicly accessible monitoring data and information Unit of measure: Number of governments

(iii) Increase in the number of

(iii) Increase in the number of civil society organizations that have taken action to enhance waste prevention and improve waste management Unit of measure: Number of civil organizations

December 2017 (baseline): 5 (TBC) December 2019 (estimate): 11 Progress expected by December 2020: +3 (14) Progress expected by June 2021: +1 (15)

December 2021: +2 (17) Data sources and analysis

plan:

12.4.2 Hazardous waste generated per capita and proportion of hazardous waste treated, by type of treatment – Tier III

14.1.1 Index of coastal eutrophication and floating plastic debris density – UNSD, UN Environment Programme - Tier III

Annual civil society organization reports, official communications, surveys December 2017 (baseline): 40 December 2019 (estimate): 55 Progress expected by December 2020: +5 (60)

3.9.1 Mortality rate attributed to household and ambient air pollution – Tier I

Data sources and analysis plan: Official governmental correspondence, documents, and surveys

Progress expected by June 2021: +5 (65) December 2021: +5 (70)

(ii) Increase in the number of governments. And that we developed or adopted policies, technologies/practices, standards, and legal, regulatory, fiscal and institutional frameworks and mechanisms for improved air quality Unit of measure: (ii) Increase in the number of

Number of governments

Progress expected by June 2021: +3 (16) December 2021: +3 (19)

Data sources and analysis plan:

(iii) Increase in the number of governments⁵⁶ that have raised awareness on the importance of air quality and have made air quality monitoring data and other information publicly available and easily understandable Unit of measure: Number of governments Number of governments

December 2017 (baseline): 0 December 2019 (estimate): 8

Official correspondence, documents, and surveys December 2017 (baseline): 0 December 2019 (estimate): 10 Progress expected by December 2020: +5 (15) Progress expected by June 2021: +3 (18)

December 2021: +2 (20) Data sources and analysis plan:

Official correspondence, documents, and surveys

3.9.1 Mortality rate attributed to household and ambient air pollution – Tier I

3.9.1 Mortality rate attributed to household and ambient air pollution – Tier I

Commented [F17]: Please add a reference in these indicators to UNEP's role in increasing government policies/actions (e.g. "Increase in governments that use UNEP guidance/capacity building to develop and implement policies...", "increase in private companies that take action based on UNEP links and analysis"...). Please disaggregate the indicators so reporting is on both national actions and sub-national actions.

National and sub-national governments
 National and sub-national governments

Strategy

97. The overall objective of the chemicals, waste and air quality subprogramme is to support countries in their efforts to soundly manage chemicals and waste and improve air quality in order to significantly reduce negative impacts on the environment and human health. Considering chemicals, waste and air quality in an integrated manner provides opportunities to effectively address pollution issues, taking into account their cross-cutting nature also reflected in the mandates of different multilateral environmental agreements, initiatives and approaches. Addressing indoor and outdoor air pollution is expected to result in a reduction in particulate matter, tropospheric ozone and other air pollutants that present the largest environmental health risk contributing to the global burden of disease. Poor management of (hazardous) chemicals and waste can also be harmful to human health, agricultural productivity and the environment. Some air pollutants also have detrimental impacts on our climate, such as methane, a strong greenhouse gas and ozone precursor. Targeting plastic waste will help to reduce marine litter and microplastics that are at a large scale polluting our ocean today. Reducing nutrients and wastewater is instrumental to avoid water pollution, ecosystem degradation and ill health caused by harmful algae, disease vectors and others environmental health factors. By incorporating the work on air quality, marine pollution from land-based sources, and the environment and health nexus, the UN Environment Programme is taking a holistic approach to combating pollution in line with the main outcomes of the third UN Environment Assembly, which met under the theme "Towards a Pollution-Free Planet".

98. The entry into force of the Minamata Convention on Mercury on 16 August 2017 and that of the Kigali Amendment on 1 January 2019 are major milestones towards the sound management of chemicals and waste and improving air quality. The subprogramme will continue to support the implementation of these and other relevant chemicals, pollution and waste-related multilateral environmental agreements⁵⁷ as well as the voluntary Strategic Approach to International Chemicals Management⁸⁸. Special attention will be paid to the development and implementation of a post-2020 framework for the sound management of chemicals and waste and building strategic partnerships. Particular emphasis will also be placed on the UN Environment Assembly resolutions emanating from its third session, with the Implementation Plan on Pollution guiding the follow-up to the resolutions. The new mandate given to the UN Environment Programme to work on environment and health (3/4) cuts across many environmental issues and aims at promoting integrated methodologies, policies and solutions that demonstrate multiple benefits of addressing pollution, in line with the approach promoted in the 2030 Agenda. Its implementation is therefore closely coordinated with other subprogrammes and also builds upon relevant parts of earlier resolutions, notably 1/5 on chemicals and waste, 1/7 on strengthening the role of the United Nations Environment Programme in promoting air quality, 1/6 and 2/11 on marine litter and microplastics, and 2/21 on sand and dust storms.

99. In response to requests from the UN Environment Assembly (3/8) to enhance work on air quality, the UN Environment Programme, in close collaboration with the Climate and Clean Air Coalition®, is developing a global air quality programme to support countries and cities. The UN Environment Programme and the Climate and Clean Air Coalition will continue to work towards achieving better air quality by supporting interventions across cities, nations, regions, and the globe that build capacity and promote the adoption of best practices and technological solutions and incentives to reduce air pollution as well as information sharing, knowledge management and cooperation. This includes support to enhanced air quality monitoring and development of emissions inventories, as well as efforts to make air quality data and information more accessible and understandable to policy makers and the public, and to enable cities, countries and citizens to be fully aware of their air quality challenges and take appropriate action. Working with stakeholders, the UN Environment Programme and the Climate and Clean Air Coalition are developing

⁵⁷ Key multilateral environmental agreements in the chemicals, waste and air quality fields are the Basel Convention on The Control of Transboundary Movements of Hazardous Wastes and Their Disposal, the Rotterdam Convention on the Prior Informed Consensel Procedure for Certain Hazardous Chemicals and Pesticides in International Trade and the Stockholm Convention on Persistent Organic Pollutants, the Minamata Convention on Mercury, the Vienna Convention for the Protection of the Ozone Layer and the Montreal Protocol on Substances that Deplete the Ozone Layer, and the Convention on Long-range Transboundary Air Pollution.

Montreal Protocol on Substances that Deptete the Uzone Layer, and the Convention on Long-range Transboundary, Air Pollution.

3 The Strategic Approach is a global framework that is intended to foster the sound management of chemicals.

5 The Climate and Clean Air Coalition is a partnership of governments, intergovernmental organizations, businesses, scientific institutions and civil society organizations committed to improving air quality and health while protecting the climate. Based on solid science, the Coalition helps partners and stakeholders create policies and practices to deliver substantial emission reductions of air pollutants and climate forcers. Commented [F18]: Suggest removing some of the references to CCAC in this para because the CPR and UNEA cover UNEP's work, not that of the CCAC, which is a separate entity. We do not object to CCAC references, only to calls coming from the CPR or UNEA for CCAC to do things.

a set of global and regional actions grounded in robust science and assessments to address key sources of air pollution. The work will put a strong emphasis on reducing air pollutants, including by leveraging partnerships with the private sector to improve air quality. The UN Environment Programme will also continue its campaign efforts with partners, citizens and governments to achieve targeted reduction in air pollution by 2030.

- 100. Although there are three separate expected accomplishments on chemicals, waste and air quality, the subprogramme will ensure a coherent and integrated implementation in all three thematic areas as well as in relation to key deliverables.
- 101. In order to achieve the subprogramme's objective, the UN Environment Programme will work with governments, private companies' industries and civil society organizations to help them reduce the levels of harmful chemicals, including hazardous wastes and air pollution; increase the reuse, reduction, recycling and recovery of waste, and expand the use of non-harmfulless harmful chemicals. The UN Environment Programme will advocate for the design of products and processes that minimize air pollution as well as the generation and use of hazardous substances.
- 102. The UN Environment Programme recognizes that the human health impacts of unsound chemicals and waste management and reduced air quality are often gender differentiated and socially determined, with the greatest burdens carried by women, children and members of poor and disadvantaged communities. The subprogramme will ensure that vulnerability and gender perspectives are addressed in its project designs and implementation while ensuring that risk assessments incorporate gender-specific tools and sex-disaggregated data. The subprogramme will also encourage gender aspects to be mainstreamed into the sound management of chemicals and waste and in improving air quality.
- 103. The subprogramme can achieve its objective by enabling countries to integrate the environmentally sound management of chemicals and waste and air quality improvement into laws, regulations, policies, strategies, budgets and fiscal reforms; by increasing their knowledge of the risks posed by harmful chemicals, waste and polluted air, putting in place informed risk management measures; phasing in safer alternatives; promoting the Model Law and Guidelines for Regulating Lead Paint; and by promoting life cycle approaches and sustainable chemistry. In addition,
- the UN Environment Programme will encourage all stakeholders, including those in the private sector, to adopt environmentally sound technologies, especially best available techniques and environmental practices, where possible, for the sound management of chemicals and waste and the control of air pollutants, using as a reference the guidelines, guidance and tools adopted under relevant multilateral environmental agreements and developed by other UN agencies, for example the World Health Organization.
 - 104. The UN Environment Programme continues to emphasize the importance of environmentally sound management of chemicals and waste, including the prevention and control of air pollution, with the view to achieving the 2030 targets of the Sustainable Development Goals. To achieve these goals and targets, the UN Environment Programme will work towards coherent and integrated implementation at global, regional, and national level, following up on the conclusions and recommendations of the Global Chemicals Outlook and global, regional and thematic Waste Management Outlooks. The activities tailored at supporting countries in the implementation of multilateral environmental agreements will also be informed by the assessments, reports and strategic programming routinely conducted under those instruments, in particular on technical assistance. Furthermore, the role of the UN Environment Programme in international frameworks will be capitalized upon to strengthen its work on pollution during the coming years and beyond.
 - 105. The UN Environment Programme and its partners will continue to promote the environmentally sound management of chemicals and waste, life cycle approaches, innovative finance, the concept of a eircular economyresource efficient and sustainable chemistry. The UN Environment Programme will emphasize the importance of emerging issues identified in the resolutions adopted by the International Conference on Chemicals Management and the Programme will continue to support implementation of international action for the development and implementation of a post-2020 framework for sound chemicals and waste management.
 - 106. In combating marine pollution, the UN Environment Programme is embracing a source-to-sea approach. This includes improved management of land-based sources of marine pollution, such as plastic and other waste, nutrient emissions and wastewater treatment. Specific attention will also be given to the impact of the use of fertilizers, pesticides and pharmaceuticals (including antimicrobials) on people and the

Commented [F19]: almost any chemical can be harmful in certain contexts.

Commented [F20]: Please remove the reference here to "implementing the conclusions and recommendations of the Global Chemicals Outlook and Global Waste Management Outlook." These are informational reports, and it is more appropriate if Member States decide through UNEA whether they want to ask UNEP to take action based on the conclusions. environment. The UN Environment Programme will continue to partner with governments, business and civil society to mobilize action for tackling marine plastic pollution by raising awareness and providing a platform for change under the next phase of its campaign against plastic pollution.

- 107. In response to the General Assembly resolution, the UN Environment Programme will continue to work with partners to address the emerging issue of sand and dust storms and their detrimental impact on air quality. Such work will include monitoring and modelling activities, sharing knowledge, the development of a strategic plan of action and enhanced collaboration among stakeholders.
- The UN Environment Programme will establish, strengthen and coordinate new and existing partnerships and take part in partnerships established by other bodies, in particular under multilateral environmental agreements to scale up the use of tools and guidelines, improve the mainstreaming of chemicals and waste and air quality management in health and other sectors, and consolidate the scientific evidence underpinning these issues. In order to support countries, the Programme also continues to strengthen the science-policy interface through assessments and work with the scientific community to develop methodologies and collect data for the relevant indicators under the Sustainable Development Goals for which the UN Environment Programme is a custodian agency.
- 109. The UN Environment Programme will continue to provide support to developing countries and countries with economies in transition to strengthen their institutional capacity to develop, adopt, monitor and enforce policy, legislation and regulation for effective frameworks for the implementation of the chemicals and waste conventions and the Strategic Approach to International Chemicals Management, using as reference the guidance developed/adopted under those instruments.
- Key stakeholders and partners include the secretariats of the aforementioned multilateral environmental agreements, the Basel and Stockholm convention regional and coordinating centres, the participating organizations of the Inter-Organization Programme for the Sound Management of Chemicals (among others the World Health Organization and the UN Food and Agriculture Organization), Clean Air Asia, the International POPs Elimination Network, the International Council of Chemical Associations, the PCB Elimination Network, the International Organization for Standardization, national ministries of environ ment, health, finance, industry, technology and transport, academia and all other related sectors.
- The UN Environment Programme will strengthen its leading role in supporting and implementing partnerships that promote better air quality and work to strengthen the cooperation between these partnerships. Examples of such partnerships at the global level include the Climate and Clean Air Coalition and the Partnership for Clean Fuels and Vehicles. Cooperation with the Economic Commission for Europe⁶² and the World Meteorological Organization will be strengthened to capitalize on their respective expertise, avoid duplication and help achieve complementary results. At the regional level, the Asia-Pacific Clean Air Partnership serves as a fine example of a successful partnership.
- 112. The UN Environment Programme will work closely with its regional offices, including sub-regional and national offices, to strengthen relations with regional institutions and development agencies, identify regional priorities and needs, and ensure increased coordination and effective regional delivery. The UN Environment Programme regional offices will continue to support several regional initiatives, including the implementation of intergovernmental agreements and chemicals and waste and air quality regional networks and action plans.
- 113. Finally, the UN Environment Programme will continue to leverage impact through its work funded by the Global Environment Facility and with the Multilateral Fund for the Implementation of the Montreal Protocol, which are key financial supporters in this field. Collaboration with other global trust funds, such as the Green Climate Fund, is sought as well.

Examples of key partnerships include the Global Mercury Partnership, the Global Alliance to Eliminate Lead Paint, the Global Marine Litter Partnership, the DDT Global Alliance and the PCB Elimination Network.

6 Examples are multi-stakeholder partnerships established under chemicals and waste multilateral
environmental agreements, for example the household waste partnership

62 Provides the secretariat of the Convention on Long-range Transboundary Air Pollution

Theory of change - chemicals, waste and air quality Significantly reduced negative impacts from chemicals, waste and air pollution on environmental and human health WASTE: Prevention and sound management of waste leading to AIR QUALITY: Improvement of air quality leading to CHEMICALS developing among the first leading to educed negative impacts: Increased number of Parties to MEAs on hazardous and Reduced number of deaths due to human exposure to outdoor air pollution levels above the WHO Air Quality other **chemicals** and waste that meet their commitments and obligations in transmitting information as required by Increased number of Parties to MEAs on hazardous and other chemicals and waste that meet their commitments and obligations in transmitting information as required by each Increased access to and investment in clean energy research, technology and infrastructure Reduced levels of ambient particulate matter (PM₁₀ and control of the control Reduced number of skin cancer cases resulting from ODS-induced UV radiation Reduced ambient air levels of NO_x and SO_x Reduced loads of sand and desert storm aerosols in ambient Increased prevention and significant reduction of marine pollution, including marine debris and nutrient pollution Expected accomplishment (a): CHEMICALS Significant health benefits Political will at all from sound chemicals/waste levels and air quality management and fiscal strategies and mechanisms for sound chemicals management developed or implemented in countries with Enforcement of law Demonstrated financial gain and regulations from sound chemicals/waste improved air quality, and air quality assessments done by countries with UNEP support and within the frameworks of management Adequate financing ithin the frameworks of relevant MEAs and SAICM made available Reduced social injustice from sound chemicals/waste Big momentum in the private sector Data, information, assessment and knowledge management services to Data, information, assessment and Green jobs models in sound chemicals/waste mgmt. Increased market share of green best available techniques, good practices, risk reduction, and the establishment and enforcement of policies, laws and regulations Technical guidance on best available chemicals recycled Governments, industry and Advisory and support services and capacity-building to facilitate standards & strategy development, society aware of costs of inaction sounds chemicals and waste management and the implementation of chemicals and waste-related MEAs building for the design and implementation of environmentally sounds integrated waste management technologies and approaches Increased global interest in addressing air quality issues 2030 impact Key 82 Linkages

External factors and risks

114. The achievement of these outcomes rests on the assumption that relevant international legally binding instruments (such as multilateral environmental agreements), laws and regulations will be increasingly implemented and enforced and that there will be continued momentum in the private sector and other parts of society to support the environmentally sound management of chemicals and waste and promote transformative actions, considering a life cycle approach and, for example, sustainable chemistry. To mitigate the risk that momentum is lost, the UN Environment Programme will continue to draw public attention to the need and opportunities to address pollution – through campaigns, Voluntary Commitments and profiling successes and best practices. Drivers that the UN Environment Programme aims to influence include the demonstration of financial gain, a reduction in social injustice, an increase in green job models and green chemicals market shares, increased global interest in air quality issues and greater awareness among governments, industry and civil society of the environmental as well as societal costs of inaction. The benefits for environmental and human health resulting from the sound management of chemicals and waste and improved air quality are considered a top driver which is expected to trigger major changes in stakeholder behaviour, knowledge and skills development.

Outputs planned for the biennium in pursuit of expected accomplishments (a): Policies and legal, institutional and fiscal strategies and mechanisms for sound chemicals management developed or implemented in countries within the framework of relevant multilateral environmental agreements and the Strategic Approach to International Chemicals Management

Pr	ogramme of work output	Division accountable	Contributing division(s) and regional offices (ROs)
1.	Data, information, assessment and knowledge management services to promote sound chemicals management	Economy Division	Science Division, Ecosystems Division, Law Division, Communications Division, Regional Offices
2.	Capacity-building and technical assistance on best available techniques, good practices, risk reduction, and the establishment and enforcement of policies, laws and regulations for sound chemicals management	Economy Division	Ecosystems Division, Law Division, Communications Division, Regional Offices
3.	Advisory, policy and coordination support services to the Strategic Approach to promote sound chemicals management and the implementation of chemicals- related multilateral environmental agreements	Economy Division	Ecosystems Division, Law Division, Communications Division, Regional Offices
4.	Support to global, regional and sub-regional strategic partnerships and integrated approaches to promote the sound management of chemicals	Economy Division	Ecosystems Division, Science Division, Law Division, Communications Division, Regional Offices
5.	Outreach products and services provided to governments, citizens, private companies and civil society organizations to increase awareness of sound chemicals management	Communications Division	Ecosystems Division, Science Division, Law Division, Economy Division, Regional Offices

Outputs planned for the biennium in pursuit of expected accomplishments (b): Policies and legal and institutional and fiscal strategies and mechanisms for waste prevention and sound management developed or implemented in countries within the framework of relevant multilateral environmental agreements

Data, information, assessment and knowledge management services to promote waste prevention and sound waste management	Economy Division	Science Division, Law Division, Communications Division, Regional Offices
 Technical guidance on best available techniques, good practices, legislation and risk reduction developed for the sound management of waste 	Economy Division	Science Division, Law Division, Communications Division, Regional Offices
Advisory and support services and capacity building for the design and implementation of environmentally sound integrated waste management technologies and approaches	Economy Division	Ecosystems Division, Communications Division, Regional Offices
4. Outreach products and services provided to Governments, citizens, private companies and civil society organizations to increase awareness of waste prevention and sound waste management	Communications Division	Ecosystems Division, Science Division, Law Division, Economy Division, Regional Offices
Outputs planned for the biennium in pursuit of expected acidentified, policies, legal, regulatory, fiscal and institutional fra pollution developed, institutional capacity built for improved accountries with UN Environment Programme support	meworks and mechanisr	ns for the reduction of air
Assessments of status and trends related to air quality at various scales	Science Division	Economy Division, Law Division,
		Communications Division, Regional Offices
Technical guidance and support services for the establishment and enforcement of laws, regulations and fiscal policies to reduce air pollution	Law Division	Division, Regional
establishment and enforcement of laws, regulations and	Law Division Economy Division	Division, Regional Offices Ecosystems Division, Economy Division,
establishment and enforcement of laws, regulations and fiscal policies to reduce air pollution 3. Advisory and support services and capacity-building to facilitate standards and strategy development, and		Division, Regional Offices Ecosystems Division, Economy Division, Regional Offices Law Division, Communications Division, Regional

 $\label{thm:category:chemicals} Table~10~(a)$ Financial resource requirement by funding category: chemicals, waste and air quality

	Financial Resources (thousands of United States dollars)			
Category	2018-2019	Changes	2020-2021	
A. Environment fund				
Post	15,000	(2,400)	12,600	
Non-post	17,300	(6,100)	11,200	
Subtotal A	32,300	(8,500)	23,800	
B. Trust and earmarked funds				
Post	38.400	22,700	23,400	
Non-post	30,400	22,700	37,700	
Subtotal B	38,400	22,700	61,100	
C. Global trust funds				
Post	24.300	21,700	4,200	
Non-post	24,300		41,800	
Subtotal C	24,300	21,700	46,000	
D. Programme support costs				
Post	2,400	600	2,000	
Non-post	2,400		1,000	
Subtotal D	2,400	600	3,000	
E. Regular Budget				
Post	2,774	-	2,774	
Non-post	267	-	267	
Subtotal E	3,041		3,041	
Total (A+B+C+D+E)	100,441	36,500	136,941	

 $\begin{tabular}{ll} Table~10~(b) \\ Human~resource~requirement~by~funding~category:~chemicals,~waste~and~air~quality \\ \end{tabular}$

Category	Staffing resources (number of posts)			
	2018-2019	Changes	2020-2021	
A. Environment Fund	52	(9)	43	
B. Trust and earmarked funds	16	67	83	
C. Global trust funds	7	6	13	
D. Programme support costs	5	2	7	
E. Regular budget	9		9	
Total (A + B + C + D + E)	89	66	155	

Note: Figures may vary slightly due to rounding off.

Subprogramme 6 Resource efficiency

Objective of the organization: Countries transition to sustainable development through multiple pathways including inclusive green economy, and the adoption of sustainable consumption and production patterns, increasingly decoupling economic growth from unsustainable resource use and environmental impact while improving human well-being.

Target: 12.2 By 2030, achieve the sustainable management and efficient use of natural resources and production are the sustainable management and efficient use of natural resources.
& Target: 12.2 By 2030, achieve the sustainable amanagement and efficient use of natural resources.
& Target: 12.2 By 2030, achieve the sustainable commission and epideavor to decouple economic growth from environmental degradation, in accordance with the 10-Year Framework of Programmes on Sustainable Consumption and Production, with developed countries taking the lead. Indicators: 12.2.1 (2.4.1) Material footprint, material footprint per capita, and material footprint per GDP (Tier II, custodian), 12.2.2 (3.4.2) Domestic material consumption per GDP (Tier I, UN Environment Programme)

Target: 12.5 By 2030, substantially reduce waste generation through prevention, reduction, recycling and reuse. Indicator: 12.5.1 National recycling rate, tons of material recycled (Tier III, UN Statistics Department/UN Environment Programme)

Target: 12.e Rationalize inefficient fossil-fuel subsidies that encourage wasteful consumption by removing market distortions, in accordance with national circumstances, including by restructuring taxation and phasing out those harmful subsidies, where they exist, to reflect their environmental impacts, taking fully into account the specific needs and conditions of developing countries and minimizing the possible adverse impacts on their development in a manner that protects the poor and the affected communities. Indicator: 12.c.1 Amount of fossil-fuel subsidies per unit of GDP (production and consumption) and as a proportion of total national expenditure on fossil fuels (Tier III, UN Environment Programme)

Target: 9.4 By 2030, upgrade infrastructure and retrofit industries to make them sustainable, with increased resource-use efficiency and greater adoption of clean and environmentally sound technologies and industrial processes, with all countries taking action in accordance with their respective capabilities. Indicator: 9.4.1 CO2 emission per unit of value added (UN Industrial Development Organization/Intern ational Energy Agency, Tier I)

United Nations Enviror Assembly resolutions delivered through the sub-programme's work United Nations Environment Assembly Resolution 1/10 Different visions, approaches, models and tools to achieve environmental sustainability in the context of sustainable development and poverty eradication

United Nations Environment Assembly Resolution 2/8, Sustainable consumption and production United Nations Environment Assembly Resolution 2/9. Prevention, reduction and reuse of food

Expected accomplishments of the Secretariat

Indicators of achievement

Targets

Relevant Global Sustainable Development

⁶³ The objective is fully aligned with the 2030 Agenda for Sustainable Development, in particular SDG 12 on sustainable consumption and production and SDG 8 on sustained, inclusive and sustainable economic growth, together with other relevant SDGs such as 9, 11 and 17. Togethert, these goals provide a solid foundation and orientation as well as clear and specific guidance for the implementation of the subprogramme.

(a) Science-based approaches that support the transition to sustainable development through multiple pathways including inclusive green economy and sustainable trade, and the adoption of sustainable consumption and production patterns at all levels

(i) Increase in the number 64,6 of countries, transitioning to sustainable development through multiple pathways, including through implementing inclusive green economy, sustainable consumption and production, and sustainable trade policies⁶⁶ Unit of measure: (a) Number of countries

(a) Number of countries transitioning to sustainable development through multiple pathways, including through implementing inclusive green economy, sustainable consumption and production, and sustainable trade policies

December 2017 (baseline): 18 (TBC) December 2019 (expected): +10 (28)

Progress expected at December 2020: +3 (31) Progress expected at June 2021: +4 (35)

+4 (35) December 2021: +3 (38) Data sources and analysis plan:

UNEnvironmentProgramme, Green Growth Knowledge Platform, regional bodies', ministries' and local governments' governments' reports/publications; endorsed/adopted regional, national and sub-national Inclusive Green Economy/Sustainable Consumption and Production policies; review of reports, surveys and interviews

12.1.1 Number of countries with sustainable consumption and production (SCP) national action plans or SCP mainstreamed as a priority or a target into national policies (Tier II, UN Environment Programme)

12.a.1 Amount of support to developing countries on research and development for sustainable consumption and production and environmentally sound technologies (Tier III, tbc)

12.c.1 Amount of fossilfuel subsidies per unit of Gross Domestic Gross Domestic
Product/GDP (production
and consumption) and as a
proportion of total national
expenditure on fossil fuels
(Tier III, UN Environment Programme)

17.10.1 Worldwide 17.10.1 Worldwide weighted tariff-average (Tier I, World Trade Organization/WTO, International Trade Centre (TTC, UN Conference on Trade and Development/ UNCTAD)

17.14.1 Number of countries with mechanisms in place to enhance policy coherence of sustainable development (Tier III, UN Environment Programme)

17.9.1 Dollar value of financial and technical assistance (including through North-South, South-South and triangular South-South and triangular cooperation) committed to developing countries (Tier I, Organization for Economic Cooperation and Development/OECD)

⁶⁴ This also includes a countries' participation in international, regional, as well as sub-national polices, laws, strategies, action plans and frameworks.
⁶² The following capacity framework will be applied: (1) assessment stage (2) policy design stage, (3) policy adoption stage, and (4) policy implementation stage. Only countries that have started with actual policy implementation (stage 4) will be count towards the indicator. For purposes of progress reporting disaggregated maps will be presented showing the respective capacity

stage for each country. 66 Policies include frameworks, laws, strategies and action plans, as well as mainstreaming into existing polices, frameworks, and

(ii) Increase in the number of local governments and cities that measure their resource that measure their resource profiles and report on the sustainable management of resources on the basis of global frameworks Unit of measure:

(a) Number of local governments and cities that adopt systems to measure

adopt systems to measure sustainability based on global indicator frameworks (b) Number of local governments and cities that publish their resource profiles (c) Number of local (c) Number of local governments and cities linking local progress with global indicators towards reaching SDG 11 (d) Number of local governments and cities that identify, develop, and implement actions⁶⁰ that are informed by resource December 2017 (baseline): 5 December 2019 (expected): +18 (23)

(23)
Progress expected at December
2020: +5 (28)
Progress expected at June 2021:
+5 (33)
December 2021: +5 (38)
Data sources and analysis
plan:
Reports, cities development index publications/reports, surveys and interviews

11.a.I Proportion of population living in cities that implement urban and regional development plans integrating population projections and resource needs, by size of city (Tier III, UN Habitat)

11.6.1 Proportion of urban solid waste regularly collected and with adequate final discharge out of total urban solid waste generated, by cities (Tier II, UN-Habitat, UN Statistics Department/UNSD)

(b) Public, private and finance sectors increasingly adopt and implement sustainable management frameworks and practices

informed by resource efficiency research, tools, and profiles.

(i) Increase in the number of (i) Increase in the number of public and private finance stakeholders that adopt sustainable finance principles, processes and frameworks Unit of measure:

(a) Number of financial institutions that adopt sustainable principles, processes and frameworks of the processes and frameworks miscriples, processes and frameworks maintenance sustainable finance
(c) Number of local (c) Number of local governments that mainstream sustainable finance into their planning frameworks

December 2017 (baseline): 277 December 2019 (expected): +24 (301) (301)
Progress expected at December 2020: +20 (321)
Progress expected at June 2021: +10 (331)
December 2021: +10 (341)
Data sources and analysis

UNEnvironment Programme

Finance Initiative Membership records, reports, stakeholder reports, interviews, surveys

9.3.1 Proportion of small-scale industries in total industry value added (Tier II, UN Capital Development Fund/UNCDF)

9.3.2 Proportion of small-scale industries with a loan or line of credit (Tier II, UN Capital Development Fund/UNCDF)

17.14.1 Number of 17.14.1 Number of countries with mechanisms in place to enhance policy coherence of sustainable development (Tier III, UN Environment Programme)

⁶⁷ Such as but not limited to action plans, policies, public tenders, etc.

⁶⁸ Such as but not limited to the principles for sustainable insurance, sustainable stock exchange, green financial products and services, principles for sustainable banking.

(ii) Increase in the number of public and private sector partners that adopt sustainable management policies and practices.⁹⁰ Unit of measure: (a) Number of public sector partners that adopt sustainable management practices and policies

policies
(b) Number of private sector
partners that adopt sustainable
management practices

December 2017 (baseline): 273⁷⁰ December 2019 (expected): + 187 (460)

) Progress expected at December 2020: +60 (\$20) Progress expected at June 2021: +15 (\$35) December 2021: +45 (\$80) Data sources and analysis

Data sources and analysis plan:
Annual reports, sustainability reports, technical fact sheets, case studies, surveys, reports of partnerships and initiatives in which UN Environment Programme participates

12.1.1 Number of countries with sustainable consumption and production (SCP) national action plans or SCP mainstreamed as a priority or a target into national policies (Tier II, UN Environment Programme)

12.6.1 Number of companies publishing sustainability reports (Tier III, UN Environment Programme)

12.5.1 National recycling 12.5.1 National recycling rate, tons of material recycled (Tier III, UN Statistics Department/UNSD, UN Environment Programme)

12.b.1 Number of sustainable tourism strategies or policies and implemented action plans with agreed monitoring and evaluation tools (Tier III, UN World Tourism Organization/UNWTO)

8.9.1 Tourism direct GDP as a proportion of total GDP and in growth rate (Tier II, UN World Tourism Organization/UNWTO)

8.9.2 Proportion of jobs in sustainable tourism industries out of total tourism jobs (Tier III, UN World Tourism Organization/UNWTO)

⁶⁹ This includes various sectors such as tourism, buildings and construction, manufacturing, food systems, etc. Results will be presented in one consolidated indicator, accompanied by a breakdown per sector.

⁸⁰ This has been calculated on the basis of the reporting of Programme of Work Indicator EA) b) i) at December 2017 (312) and removing the contribution to the finance sector (amounting to 39).

(c) Public and private sectors increasingly aware of and support the adoption of sustainable lifestyles and sustainable consumption patterns

(i) Increase in the number of countries⁷¹ implementing⁷² sustainable public procurement policies⁷³ Unit of measure:
(a) Number of countries implementing sustainable public procurement policies

(ii) Increase in the number of public and private sector partners that implement campaigns, awareness raising, advocacy and educational initiatives, and consumer information tools that promote

sustainable consumption and production and lifestyles,

December 2017 (baseline):4 December 2019 (expected): +12 (16)

12.7.1 Number of countries 12.7.1 Number of countries implementing sustainable public procurement policies and action plans (Tier III, UN Environment Programme)

(16) rose expected at December 2020: +4 (20) roses expected at June 2021: +4 (24) December 2021: +4 (24) December 2021: +4 (28) Data sources and analysis plan: Reports, Sustainable Public Procurement (SPP) Action Plans, guidelines for products/services prioritized for SPP, updated tender documents for prioritized products/services prioritized for prioritized products/services prioritized for prioritized products/services prioritized for prioritized products/services prioritized for SPP, updated tender documents SPP, updated tender documents for prioritized products/services, updated training materials on SPP, list of trainers and procurers trained on SPP, list of launched and awarded public tenders inclusive of sustainability criteria December 2017 (baseline): 12 (TBC)

(TBC)

Progress expected at December 2019 (expected): +45 (57)

Progress expected at December 2020: +15 (72)
Progress expected at June 2021: +15 (87)

+15 (87) December 2021: +15 (102) Data sources and analysis

Data sources and analysis plan: Reports, surveys, course enrolments, curricula, Massive Open Online Courses, campaign reports, etc.

4.7.1 and 12.8.1 Extent to which (i) global citizenship education and (ii) education for sustainable development (including climate change education) are mainstreamed in (a) national education policies; (b) curricula; (c) teacher (b) curricula; (c) teacher education; and (d) student assessment (Tier III, UN Educational, Scientific, and Cultural Organization/ UNESCO)

sustainable consumption and production and lifestyles, including gender equality Unit of measure:

(a) Number of public and private sector partners that implement campaigns, awareness raising, advocacy and educational initiatives, and consumer information tools that demonstrate the benefits of sustainable consumption and production and lifestyles, (b) Increase in the number of public and private sector partners reporting inclusion of sustainable consumption and production and lifestyles topics in relevant formal and informal education efforts

⁷¹ Including sub-national governments and public enterprises.
⁷² The following capacity framework will be applied: (1) assessment stage, (2) policy design stage, (3) policy adoption stage and (4) policy implementation stage. Only countries and public enterprises starting with the implementation of sustainable public procurement policies (stage 4) will be count towards the indicator. For purposes of progress reporting maps will be presented that show the respective capacity stage per country.
⁷³ Including strategies and action plans.

(iii) Increase in the number of countries that measure food waste at national level using internationally acknowledged methodologies Unit of measure:

(a) Number of countries that measure food waste at national level using internationally acknowledged methodologies

December 2017 (baseline): 4
(TBC)
December 2019 (expected): +15
(19)
Progress expected at December 2020: +10 (29)
Progress expected at June 2021: +10 (39)
December 2021: +10 (49)
Data sources and analysis plan:
National food waste reports, strategies communicated by government and private sector stakeholders, national SDG
12.3.1 reporting

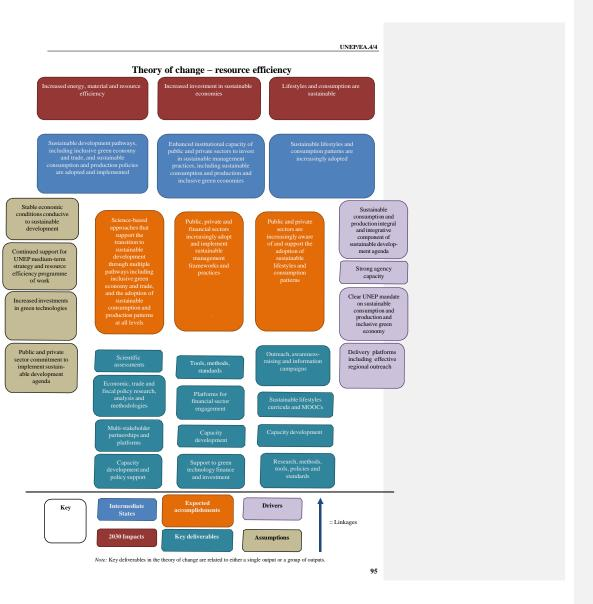
Strategy

- 115. The objective of the subprogramme is to support the transition to sustainable development through multiple pathways including inclusive green economy, green finance, sustainable trade, and the adoption of sustainable consumption and production patterns. This transition entails decoupling of economic activity from unsustainable resource use and negative environmental impacts while improving human well-being. A systemic change is necessary to evolve from the dominant linear "take-make-dispose" economic model based on fueling consumer demand and unsustainable resource use. While the current model has increased incomes in many countries and helped to reduce global poverty, it still leaves too many behind and can erode natural and overall wealth, exposing current and future generations to severe risks and impacts such as climate change, degrading of ecosystems, natural resource depletion, and widespread pollution.
- 116.Resource efficiency promotes circular economic models, where the value of products and materials is maintained for as long as possible, waste and resource use are minimized, and resources are kept within the economy when a product has reached the end of its life, to be used again and again to create further value. Such approach is a critical element in reducing pollution by reducing waste and the unstainable use of resources. Moving towards a circular and green economy can contribute to increasing incomes and wealth, by removing the environmental damages from pollution and waste inherent in a linear and brown economy that destroy value and harm human health and wellbeing.
- 117.Resource efficiency is one of the most effective strategies to reduce waste and curb greenhouse gas emissions and to spur this transition. Ultimately, a green economy is founded on resource efficiency (decoupling) that reduces wastage, pollution (detoxification) and carbon emissions (decarbonization). Mobilizing leaders and partners in industry, finance and government to take individual and collective action to promote resource efficiency and to reduce pollution is a central priority for the subprogramme.
- 118.Many of the Sustainable Development Goals sit at the core of tomorrow's economy, including goal 8 on sustainable and inclusive growth and goal 12 on ensuring sustainable consumption and production patterns. These two goals provide a common and coherent focus for countries, businesses and individuals on the policies, practices and technologies that need to be adopted to reduce our environmental footprint and to provide a basis for shared, long-term prosperity and well-being.
- 119. The subprogramme's expected accomplishments and indicators are fully aligned with the relevant Sustainable Development Goals, targets, and indicators and directly contribute to the achievement of the 2030 Agenda for Sustainable Development. Sustainable Development Goals 8 and 12 are the key focus of the subprogramme although all Sustainable Development Goals have a strong connection to sustainable economic development, resource efficiency and sustainable consumption and production. As the global custodian of most of the relevant Sustainable Development Goal 8 and 12 indicators, the United Nations Environment Programme plays a key role in progress monitoring and reporting of these respective goals. As compared to the previous biennium 2018-19, the alignment to the Sustainable Development Goals has been further strengthened, down to the indicator level since the subprogramme directly delivers on a range of them. While the overall results framework, expressed through the expected accomplishments and associated indicators, remains largely unchanged, several adjustments to the indicators and units of measure have been undertaken to strengthen overall results and impact monitoring. Several soctoral indicators under expected accomplishment b) have been merged as to rationalize reporting. However, progress for various sectors will be tracked and reported in a disaggregated manner. Several units of measure have been adjusted to better integrate with Sustainable Development Goal indicators.
- 120. The United Nations Environment Programme is well placed to support and scale up the transition to sustainable development through its capacity to generate and disseminate knowledge and its extensive networks, partnerships, and delivery platforms. Building on the broad, science-based and independent expertise emerging from the International Resource Panel, the Life Cycle Initiative, the Green Growth Knowledge Platform, and the Trade and Environment Hub, the United Nations Environment Programme strengthens and expands the knowledge base supporting innovation and uptake of circularity and green economy pathways.

- 121.Flagship initiatives such as the Ten-Year Framework of Programmes on Sustainable Consumption and Production/One Planet Network, the United Nations Environment Finance Initiative and the Partnership for Action on Green Economy as well as the SWITCH to Green Programmes are key delivery and implementation mechanisms to scale up impact. The Coalition to Green the Belt and Road is an important partnership for the United Nations Environment Programme that will help to mobilize international expertise and best practice to inform large scale infrastructure investments with the aim to promote environmental safeguards and to align investments with the sustainable development agenda.
- 122. Through the One Planet Network and its Multi Partner Trust Fund for sustainable development goal 12, the United Nations Environment Programme works with more than 600 partners across the public and private sectors, civil society and eacdemia to scale up global action and implementation of sustainable consumption and production. The framework of programmes strengthens consumer information and promotes sustainable approaches to public procurement, tourism, food systems, buildings and construction. It also promotes sustainable lifestyles and consumption patterns as a key demand driver for sustainability. The subprogramme is a key delivery mechanism for United Nations Environment Assembly resolutions 2/8 on sustainable consumption and production as well as 2/9 Prevention, reduction and reuse of food waste.
- 123. The United Nations Environment Programme Finance Initiative engages more than 300 partners in the banking, investment and insurance sectors, supporting them to adopt sustainable finance principles. It provides innovative tools to promote investments into bankable projects that support the implementation of the 2030 Agenda for Sustainable development. The Partnership for Action on Green Economy is a partnership of five United Nations agencies (United Nations Environment Programme, International Labour Organization, United Nations Development Programme, United Nations Industrial Development Organization, and the United Nations Institute for Training and Research) that provides a comprehensive suite of advisory services to help countries build the enabling conditions for a transition to sustainable development. The SWITCH to Green programmes in Africa, Asia, and the Mediterranean are further mechanisms to help countries to scale up implementation is key sectors such as tourism, agriculture, manufacturing and others with a particular focus on small and medium enterprises.
- 124. To achieve the envisaged 2030 impact, the United Nations Environment Programme supports countries and sub-national governments, and cities to institutionalize capacities and implement frameworks, policies and action plans that enable a transition to sustainable development, through multiple pathways and multi-stakeholder partnerships. The United Nations Environment Programme engages with the private sector across sectors and along value chains to adopt life-cycle approaches, eco innovation, cleaner production and sustainable management practices, and to increasingly invest in circular and green technologies. Through the Extractive Industries hub, it also coordinates the work of the UN Environment Programme in promoting sustainable practices within this industry.
- 125. Promoting sustainable and resource efficient cities offers key opportunities for reducing the global resource and environmental footprint as well as greenhouse gas emissions. Countries and cities will be supported in their transition of urban development towards sustainable consumption and production, global resilience and environmental sustainability in line with Sustainable Development Goal 11 and the New Urban Agenda adopted at Habitat III. This support will be delivered through policy and capacity development support as well as through providing cities with relevant tools and methodologies, both in key urban infrastructure sectors as well as in an integrated approach across sectors and levels of governance. Cities will also be able to draw on the expertise and implementation capacity embedded in the individual programmes of the One Planet network, such as those on food, public procurement, buildings and construction, and lifestyles. The Urited Nations Environment Programme will work with key partners within the UN system, particularly UN Habitat through the Greener Cities Partnership, city networks and private sector partners.
- 126. The United Nations Environment Programme will promote sustainable lifestyles and consumption patterns with the aim to influence and increase the demand for sustainable products and services. The focus is on creating key policy messages that enable to engage with key lifestyle influences and on campaigns and awareness raising activities in key lifestyles sectors such as food, mobility, housing, leisure, fashion, and electronics. Working on the demand side and supporting the transition to sustainable lifestyles provides an indispensable complement to initiatives focused on sustainable production.

- 127. The United Nations Environment Programme will draw on its extensive network of partners in the public and private sector, including the financial sector, as well as civil society and academia to deliver on the subprogramme's expected accomplishments. Increased regional and country engagement, facilitated by the United Nations Environment Programme's regional offices, will play an important role in ensuring that the subprogramme is well anchored and responds to regional and country priorities. Close engagement with regional bodies, economic commissions, United Nations agencies and United Nations

 Country Teams including participation in the formulation and implementation of United Nations Development Assistance Frameworks are essential in this regard.
- 128. The products and services that the United Nations Environment Programme will deliver to achieve the expected accomplishments include assessments; research and analysis on economics, sustainable trade and fiscal policy; methodologies, policy tools and knowledge products; and capacity development services and technical support. Support to the provision of secretariat services and hosting of special initiatives, outreach, awareness and communication initiatives complete the set of products and services offered by the subprogramme.
- 129. While there are strong capacities, partnerships, networks, and delivery platforms in place, delivery of the programme of work will depend on continued and increased support from donors, including the private sector, and member states. Effective private sector engagement is crucial in this regard, since financing of the sustainable development agenda as a whole, and financing of the shift towards sustainable consumption and production patterns in particular, is required. Green finance is hence a priority within the subprogramme since its aim is to support the financial system itself to align to the Sustainable Development Agenda.



External factors and risks

13). The achievement of relevant Sustainable Development Goals will depend on actual policy shifts and implementation at the global, regional, national and sub-national levels. Risks include the negative environmental and economic impacts of climate change, ecosystems degradation, pollution, and resource depletion – which if not addressed proactively – could reverse decades' worth of development gains and potentially hinder the achievement of the subprogramme's objectives and targets. Climate change-induced poverty and economic losses may prevent countries from adopting sustainable consumption and production patterns and investing in sustainable development. Though there is global resolve to address climate change challenges and to achieve the 2030 Agenda for Sustainable Development, the progress and impact have not achieved the scale required for success. Achieving these international commitments will also require that adequate resources are mobilized to take identified solutions to scale.

Outputs planned for the biennium in pursuit of expected accomplishment (a): Science-based approaches that support the transition to sustainable development through multiple pathways including inclusive green economy and sustainable trade, and the adoption of sustainable consumption and ordouction natures at all levels

transition to sustainable development through multiple pathways including in the adoption of sustainable consumption and production patterns at all levels		and sustainable trade, and
Programme of work output	Division accountable	Contributing Division(s) and Regional Offices
Resource use assessments and related policy options developed and provided to countries to support planning and policy-making, including support for the monitoring and application of relevant Sustainable Development Goal indicators	Economy Division	Science Division, Regional Offices
 Economic and fiscal policy research, analysis, methodologies, tools and knowledge products developed and shared to support governments and other stakeholders to develop and implement multiple pathways to sustainable development 	Economy Division	Science Division, Policy and Programme Division, Regional Offices
Capacity development, networking, knowledge, financial and information sharing mechanisms provided to support the delivery of the 10 Year Framework of Programmes on Sustainable Consumption and Production/One Planet Network	Economy Division	Science Division, Communication Division, Regional Offices
Economic tools, technical assistance, policy assessments and capacity development provided to countries and regions to support achievement of the Sustainable Development Goals through multiple pathways, policies and action plans	Economy Division	Science Division, Law Division
 Technical support provided to countries to replicate and scale up successfully piloted multiple approaches to sustainable development and related tools to mainstream resource efficiency, circular approaches and sustainable consumption and production 	Economy Division	Regional Offices
 Capacity development, policy tools, assessments, advisory services, training provided, and partnerships and initiatives created to enable countries to use sustainable trade and investment as vehicles for achieving the 2030 Sustainable Development Agenda 	Economy Division	Law Division, Regional Offices
 Policy support, tools and methodologies, capacity development and technical assistance provided to cities and local governments to support their transition towards more resource efficient policies and practices 	Economy Division	Regional Offices
Outputs planned for the biennium in pursuit of expected accomplishmer increasingly adopt and implement sustainable management frameworks and		nd finance sectors
 Database services providing enhanced availability and accessibility of Life Cycle Assessment data through an Interopenable Global Network, methods for environmental and social indicators and the ways to apply them in decision-making, practical tools for the application of life-cycle information in decision-making, and capacity development 	Economy Division	Regional Offices
Technical guidance, tools and best practices developed and provided to finance sector stakeholders to improve the integration of environmental and social considerations in their business practices and to promote investments into the implementation of the 2030 Agenda for	Economy Division	Regional Offices

Sustainable Development		
 Technical and policy guidance provided to UN agencies, governments and tourism stakeholders to develop, adopt and implement policies, guidelines and standards on more sustainable tourism practices. 	Economy Division	Regional Offices
Tools and methodologies developed and applied by businesses to enhance resource efficiency and innovation for environmental sustainability along value chains and improve reporting practices	Economy Division	Regional Offices
 Analyses of resource scarcity trends and life-cycle-based tools and methodologies are developed and provided to businesses to enhance environmental innovation for sustainable development along supply chains and improve the measurement of environmental performance, including through corporate sustainability reporting 	Economy Division	Regional Offices
 Technical assistance provided at the national and sub-national level o support the promotion and implementation of resource-efficient and cleaner production technologies and practices in industries, including small and medium enterprises 	Economy Division	Regional Offices
7. Technical and policy guidance, and economic analysis provided to construction stakeholders and governments to develop, adopt and implement policies and standards on resource efficiency in buildings and construction practices and related materials through the supply chains.	Economy Division	Regional Offices
 Sustainable food and agriculture policy frameworks, technical guidance and innovative management practices and incentives are eleveloped for public (inter-disciplinary/ministerial) and private actors to establish sustainable food systems at the country and sub-national levels, including in urban areas 	Economy Division	Ecosystems Division, Regional Offices
Outputs planned for the biennium in pursuit of expected accomplishme of and support the adoption of sustainable lifestyles and sustainable consumptions.		e sectors increasingly aware
 Tools, technical and policy support provided to governments and other stakeholders to develop and implement sustainable public procurement 	Economy Division	Regional Offices
Outreach and communication campaigns and activities to raise public awareness on the benefits of adopting more sustainable consumption and production practices	Communication Division	Economy Division, Ecosystems Division, Regional Offices
 Technical guidance, tools and best practices developed and provided o governments and other stakeholders to develop, improve and implement consumer information tools. 	Economy Division	Regional Offices
Sustainable lifestyles and education tools and activities to raise twareness and stimulate change, particularly at urban level, are leveloped and implemented	Communications Division/Economy Division	Ecosystems Division, Regional Offices
 Technical and policy guidance as well as methodologies provided to public and private stakeholders to measure, prevent and reduce food waste and for the development of sustainable diet strategies and activities 	Economy Division	Ecosystems Division, Communication Division

Table 11 (a)
Financial resource requirement by funding category: resource efficiency

	Financial Resources (thousands of United States dollars)		
Category	2018-2019	Changes	2020-2021
A. Environment fund			
Post	18,400	(3,200)	15,200
Non-post	21,200	(7,600)	13,600
Subtotal A	39,600	(10,800)	28,80
B. Trust and earmarked funds			
Post	41,000	19,700	22,50
Non-post	41,000	19,700	38,20
Subtotal B	41,000	19,700	60,70
C. Global trust funds			
Post	-	-	
Non-post		-	
Subtotal C	-	-	
D. Programme support costs			
Post	2 200	700	2,40
Non-post	2,300	700	60
Subtotal D	2,300	700	3,00
E. Regular Budget			
Post	3,060	-	3,06
Non-post	297	-	29
Subtotal E	3,357	-	3,35
Total (A+B+C+D+E)	86.257	9,600	95.85

Table 11 (b)
Human resource requirement by funding category: resource efficiency

Category	Staffing resources (number of posts)		
	2018-2019	Changes	2020-2021
A. Environment Fund	60	(14)	46
B. Trust and earmarked funds	35	40	75
C. Global trust funds	-	-	-
D. Programme support costs	7	3	10
E. Regular budget	11	-	11
Total (A + B + C + D + E)	113	29	142

Note: Figures may vary slightly due to rounding off.

Subprogramme 7 **Environment under review**

and information to deliver the environmental dimension of sustainable development Relevant impact level Sustainable Development Goal indicators The Environment under Review sub-programme is viewed as an enabler to Sustainable Development The Environment under Review sub-programme is viewed as an enabler to Sustainable Development indicators' integration among internal and extenders. The subprogramme is responsible for providing the SDG indicator methodologies used to harmonize country data for international comparability and produce estimates through transparent mechanisms for 26 environment related SDG indicators, quality-assure UN Environment Programme's submission on data & analysis on environmental indicators to the UN SDG Global Database, and the Secretary General's SDG Progress report. Through capacity development, countries are enabled to collect data on SDG indicators to support national sustainable development plans.

United Nations Environment Assembly Resolution 1/4 Science-policy interface
United Nations Environment Assembly Resolution 3/5 – Investing in innovative environmental solutions for accelerating the immementation of the Sustainable Development Gloss

Objective of the organization: Governments and other stakeholders are empowered with quality assessments and open access to data

Relevant United Nation Environment Assembly United Nations Environment Assembly Resolution 3/2 - INCOME, STATE SOLUTION S resolutions

Expected accomplishments

of the Secretariat Sustainable Development

Governments and other stakeholders use quality open environmental data, analyses and participatory processes that strengthen the science-policy interface to generate evidence-based environmental assessments. identify emerging issues and foster policy action

(i) Increase in the number of SDG indicators for which UN Environment is Custodian Agency, for which UN Environment reports data to the Global SDG Database (https://unstats.un.org/sdgs/indicators/d atabase/
Unit of measure:
Number of SDG indicators for which

Number of SDG indicators for which UN Environment is the Custodian Agency for which data is available on the UN Global SDG Database (ii) Increase in the number of countries reporting on the environmental dimension of sustainable development through shared environmental information systems with country-level data made discoverable through UN Environment Programme Unit of measure:

Number of countries that use shared environmental information system principles to report on global environmental goals 'targets or other indicators relevant to the environment

indicators relevant to the environment

(iii) Strengthening of the science-policy interface by countries based on the use of data, information and policy analysis Unit of measure: Countries reporting on the development and/or implementation of mechanisms, policies, guidelines and/or instruments that strengthen the science-policy interface and contribute to sustainable development and wellDecember 2017 (baseline): 8
December 2019 (expected): +5 (13)
Progress by December 2020: +3 (16)
Progress by June 2021: +0 (16⁷⁴)
Progress by December 2021: +3 (19) **Data sources and analysis plan:**(https://uncata.un.org/dec/fivilestory. (https://unstats.un.org/sdgs/indicators/database/)

December 2017 (baseline): 15 December 2017 (baseline): 15
December 2019 (expected); 35
Progress by December 2020: 47 (42)
Progress by June 2021: 48 (50)
Progress expected by December 2020: 1+7 (57)
Data sources and analysis plan:
National reporting systems,
Environment Live (making country-level data discoverable)

December 2017 (baseline): xxx December 2019 (expected): 20⁷⁵ Progress by December 2020: TBD Progress by June 2021: TBD Progress by December 2021: TBD Data sources and analysis plan: Country reports at Regional Environmental Information Network conferences, Global Environment Outlook, Sustainable Development Goal reports analysed for level of implementation of policy action

⁷⁴ Reporting is yearly, so no target for June, or the same as for December

(iv) Increase in the number of indicators to measure the environmental dimension of environmental uniensorio in sustainable development made through Environment Live that are disaggregated by vulnerable groups, especially by gender, geography and

age
Unit of measure:

(a) Number of environmental indicators disaggregated by sex
(b) Number of environmental indicators disaggregated by age (v) Increase in the number of relevant indicators disaggregated by age (v) Increase in the number of relevant global, regional and national forums and institutions using data on environmental trends identified through UN Environment Programme for environmental assessment, early warning on emerging issues and/or facilitation of policy action Unit of measure:

Number of global, regional and national forums and institutions (vi) Level of accessibility and ease of use of UN Environment Programme environmental information through open platforms measured against internationally recognized standards for open access to information Unit of measure:

Percentage improvement in the level of accessibility and usability

December 2017 (baseline): 6
December 2019 (expected): 11
Progress by December 2020: +3 (14)
Progress by June 2021: +2 (16)
Progress by June 2021: +1 (17)
Data sources and analysis plan:
Environment Live Database
Link to be provided for each indicator at time of reporting

December 2017 (baseline): 35 December 2019 (expected): 75 Progress by December 2020: +15 (90)

Progress by June 2021: +10 (100) Progress by December 2021: +15 (115)

Data sources and analysis plan: Policy documents, resolutions, meeting reports, semantic searches, necting reports, arimans estimates assessments December 2017 (baseline): 80% December 2019 (expected): 95% Progress by December 2020: +15 (110) Progress by June 2021: +10 (120) Progress by December 2021: +15 (135)

(135)

Data sources and analysis plan:

Percentage improvement in the level
of accessibility measured by usability
tests and web statistics,
complemented with user surveys on
level of satisfaction with the
information available on the open
platform

The Strengthening of the science-policy interface to be expressed in the form of a graph showing the degree of stepwise implementation of tools, mechanisms and analyses that facilitate evidence-based decision-making and policy action in different environmental domains (0-100). Baselines will be established in the coming biennium as part of the assessments and in close collaboration with other subprogrammes.

Strategy

- 131. The overall objective of the environment under review subprogramme is to empower Governments and other stakeholders in delivering the global environmental assessments by keeping the environment under review ((including strengthening the science-policy interface, delivering environmental assessments, identifying emerging issues and fostering policy action, among others). The subprogramme aims to inform policy makers with environmental assessments and open access to high quality and relevant data and information. Therefore, the subprogramme provides the enabling conditions whereby countries institutionalize Sustainable Development Goal method development, data calibration, and monitoring and reporting. To close the gap between current environmental performance and targets, the science-policy platform provides policy makers with opportunities to analyze different outcomes given diverse policy prescriptions. This interactive innovative approach guide Governments and other stakeholders to continuously refine policies to gain momentum in the enhancements of the environmental dimension of SDO's.
- 132. The Environment under Review subprogramme as it is an enabler to other subprogrammes, it is also adaptable to allow to examine environmental challenges of different interest to Member States and Stakeholders, and of emerging strategic areas of regional and global focus.
- 133.The enabling nature of the environment under review subprogramme as an enabler to other subprograms and this can be viewed in three different pillars:
 - The first pillar is related to data and statistical provision of the environmental aspects of SDGs where methods are developed and authenticated with United Nations Social Commissions and approved by United Nations Statistical Division. The outcome can then be of use to track patterns and progress on the environmental performance through the 26 environmental related SDGs and MEAs across subprogrammes. Also, data can be used to identify trends, emerging issues and fostering policy action(s).
 The second pillar is capacity development to member states in areas of data mining and
 - The second pillar is capacity development to member states in areas of data mining and calibration, SDG method development, gap assessments, and monitoring and reporting on environmental trends and emerging issues.
 Data mining, analysis and interpretations for informed policies are instrumental to sound
 - iii. Data mining, analysis and interpretations for informed policies are instrumental to sound decision making which is the third pillar of the support of this subprogramme to regional fora and countries to achieve the agreed-on targets with the 26-environmental dimension of SDGs.

By and large, the combined effect of the three different pillars when quantified can demonstrates the impact of progress towards environmental related SDG targets which is an impact specific to the UN Environment Programme and to the United Nations in general.

- 134. The ultimate impact that the UN Environment Programme aims to contribute under this subprogramme is that, by 2030, policymaking and stakeholder action are guided by environmental data and information and fully integrate the environmental dimension of sustainable development, resulting in shared prosperity for all within the ecological limits of the planet. In order to achieve this, timely, accurate and relevant knowledge needs to inform policy making and stakeholder action, science-based decision making is making the new mantra in policy making, more and more countries are moving towards integrated data tabulation, monitoring and calibration including monitoring to track progress within their framework of SDG goal achievements. Data and scientific assessments become instrumental in the design of policy making and the quantified impacts on SDG progress towards targets become more inclusive and meanineful.
- 135. The UN Environment Programme will therefore continue to strengthen the science-policy interface through, among other things, policy-relevant assessments and analyses informed by regional priorities; strong partnerships with expert networks and scientific bodies (including the Science and Technology Alliance for Global Sustainability, the Intergovernmental Panel on Climate Change and the Intergovernmental Science-Policy Platform on Biodiversity and Ecosystem Services); enhanced country capacity in environmental reporting and data use for more informed policymaking and decision-making; and, together with relevant United Nations entities and multilateral environmental agreement secretariast, regular reviews of the integration of the environmental dimension in sustainable development to inform

- the Environment Assembly and other high-level political forums. UN Environment Programme will use innovative and targeted ways of publishing to ensure that information and data in various reports reaches intended target audiences in an effective manner.
- 136.For successful delivery of the 2030 Agenda, Governments and other stakeholders need to be empowered to track progress of the environmental dimension of sustainable development. By strengthening the science-policy interface, UN Environment Programme will assist countries in their use of quality open environmental data and participatory processes to generate evidence-based environmental assessments, identify emerging issues and informed policy propositions and recommended actions.
- 137. This requires the following deliverables to be put in place in the 2020–2021 period to strengthen the Global web-based knowledge platform providing up-to-date data, information and knowledge to keep the environment under review (Environment Live); integrated environmental assessment at global and regional levels (REINs and the Global Environment Outlook process; thematic environmental assessments and information and early warning services; continuous emerging issues identification, analysis and communications; capacity development and indicator support to Sustainable Development Goal follow-up and review, including environmental inputs to United Nations reports and policy forums; national and regional reporting systems based on shared environmental information system principles generating open access to information. Together, these outputs will enhance the use of open environmental data, analyses and participatory processes that strengthen the science-policy interface to generate evidence-based environmental assessments, identify emerging issues and inform policy action including the development of policies, guidelines and instruments to enhance environmental sustainability and well- being.
- 138. The UN Environment Programme will support the strengthening of statistics offices, scientific networks, and partnerships with relevant global earth observation systems. The UN Environment Programme will promote disaggregation of data by vulnerable groups, especially by geography, age and sex, and regularly review gender-environment linkages to guide policy action towards gender equality. The subprogramme will also develop communication and engagement strategies, tools, methodologies and technical support targeting Governments, region a 1 and national forums and institutions, and major groups and stakeholders to foster the uptake of policy-relevant information. The UN Environment Programme will contribute to joint outputs with MEAs and relevant United Nations agencies, such as thematic reviews of the integration of the environmental dimension across goals and the development of the Global Sustainable Development Report, with the aim of informing Governments and stakeholders of key environmental priorities and emerging issues, so that these can be fully considered and integrated in policy-making.

Evidence-based policymaking informed by robust data and assessments fully integrates the environmental dimension of sustainable development resulting in shared prosperity for all within the ecological limits of the planet Policymaking and stakeholder action are guided by environmental data and information resulting in the protection of the environmental dissues in policyrelevant socioeconomic contexts Policymaking and stakeholder action enhanced through timely, accurate and relevant knowledge to deliver on the environmental dimension of sustainable development Governance arrangements are arrangements are (e.g., Global Environmental data, analyses and participatory processes that strengthen the science-policy interface (e.g., Global Environmental data, analyses and participatory processes that strengthen the science-policy interface (e.g., Global Environmental data, analyses and participatory processes that strengthen the science-policy interface (e.g., Global Environmental data, analyses and participatory processes that strengthen the science-policy interface (e.g., Global Environmental assessments, identify emerging issues and foster policy action Thematic environmental assessments, identify emerging issues and foster policy action (Elixa analyses and policy including input to sDC follow-up and information and rejoinal levels (REINs and GEO process) and environmental information and review, including inputs on environmental moder review

Note: Key deliverables in the theory of change are related to either a single output or a group of outputs.

103

= Linkages

External factors and risks

139. Risks include the possibility that partners are unable to provide key environmental and related socioeconomic data, and that countries have insufficient capacity to manage and provide access to such data. The success of the subprogramme will also depend on the ability to harness environmental issues in policy-relevant social and economic contexts. UN Environment Programme will need to ensure that data made available is of high quality and policy-relevant. Lastly, as the responsibilities for environmentally relevant data and policy action are currently fragmented, the subprogramme will involve all relevant partners and pursue a strong outreach and stakeholder engagement strategy to deliver coherent messaging.

Outputs planned for the biennium in pursuit of expected accomplishments: Governments and other stakeholders use quality open environmental data, analyses and participatory processes that strengthen the science-policy interface to generate evidence-based environmental assessments, identify emerging issues and foster policy action

Pr	ogramme of work outputs	Division accountable	Contributing division(s) and regional offices
1.	Global web-based knowledge platform providing up-to-date data, information and knowledge to keep the environment under review (Environment Live)	Science	Law, Ecosystems, Economy, Communications, Regional Offices
2.	Integrated environmental assessment at global and regional levels (REINs and the Global Environment Outlook process	Science	Law, Ecosystems, Economy, Communications, Regional Offices
3.	Thematic environmental assessments and information and early warning services	Science	Law, Ecosystems, Economy, Communications, Regional Offices
4.	Continuous emerging issues identification, analysis and communications	Science	Law, Ecosystems, Economy, Communications, Regional Offices
5.	Capacity development and indicator support to Sustainable Development Goal follow-up and review, including environmental inputs to United Nations reports and policy forums	Science	Law, Ecosystems, Economy, Communications, Regional Offices
6.	National and regional reporting systems based on shared environmental information system principles generating open access to information	Science	Law, Ecosystems, Economy, Communications, Regional Offices

 $\begin{tabular}{ll} Table 12 (a) \\ \hline \textbf{Financial resource requirement by funding category: environment under review} \\ \hline \end{tabular}$

	Financial Resources (thousands of United States dollars)		
Category	2018-2019	Changes	2020-2021
A. Environment fund			
Post	13,600	(1,400)	12,200
Non-post	15,700	(7,500)	8,200
Subtotal A	29,300	(8,900)	20,400
B. Trust and earmarked funds			
Post	14.100	(6,800)	2,800
Non-post	14,100		4,500
Subtotal B	14,100	(6,800)	7,300
C. Global trust funds			
Post	2,300	1.000	200
Non-post	2,300	1,000	3,100
Subtotal C	2,300	1,000	3,300
D. Programme support costs			
Post	1.000	(600)	30
Non-post	1,000	(000)	10
Subtotal D	1,000	(600)	40
E. Regular Budget			
Post	4,162	-	4,162
Non-post	1,362	-	1,36
Subtotal E	5,523		5,52
Total (A+B+C+D+E)	52,223	(15,300)	36.92

 $\begin{tabular}{ll} Table~12~(b) \\ Human~resource~requirement~by~funding~category:~environment~under~review \\ \end{tabular}$

Category	Staffing resources (number of posts)		
Category	2018-2019	Changes	2020-2021
A. Environment Fund	47	(4)	43
B. Trust and earmarked funds	9	2	11
C. Global trust funds	1	-	1
D. Programme support costs	3	(2)	1
E. Regular budget	12	-	12
Total $(A + B + C + D + E)$	72	(4)	68

Note: Figures may vary slightly due to rounding off.

(vi) Programme management and support

- 140. Programme management and support comprises corporate services provided by the UN Environment Programme Corporate Services Division. The objective of these services is to ensure efficient and effective delivery of the medium-term strategy and the programme of work in line with results-based management and budgeting principles and within the accountability framework.
- 141. The primary role of the Corporate Services Division is to provide an enabling environment for efficient delivery of quality results through the formulation of policies, strategies, standards and tools and related capacity-building support. It mitigates UN Environment Programme's exposure to risk while guarding its corporate interest and oversees efficient and effective management, in line with the organization's accountability requirements, rules, regulations and UN core values. The division covers administrative management elements in human resources, finance and budget as well information and communications technology. In addition, programme support functions are also embedded in various substantive elements including programme/project planning, monitoring and reporting as well as resource mobilization.
- 142. Support is also provided for programme-wide efforts to develop stronger and more complementary partnerships within and outside the United Nations system, including with global funds (such as the Global Environment Facility and the Green Climate Fund), to catalyse action for increased impact and reduce fragmentation. Furthermore, it includes the support needed to ensure compliance with fiduciary standards, such as gender policies, social and environmental safeguards, and legal compliance.
- 143. It is also the responsibility of the corporate support function to liaise with and monitor the performance of administrative service providers, such as the United Nations Office at Nairobi, that provide support services to UN Environment Programme in the areas of accounting, payroll and payments, recruitment and staff services, systems administration, procurement and inventory maintenance, host country relations, buildings management, conference management, medical services and security and safety. Tables 13 (a) show the budget changes in the Corporate Services. Overall the budget has increased by \$2.08 million (5.7 per cent), compared to the budget of 2018–2019 as a result of projected expansion of support needed for a higher level of programmatic activities from trust and earmarked funding and Global funding by more than \$632 million. It is worth noting that, a considerable part of Programme Support provision will continue meeting the cost of our service providers, United Nations Office at Nairobi and the United Nations Office at Geneva services, as well as the Office of Internal Oversight Services (OIOS), information technology licenses such as Outlook 365 licence costs, and Umoja central support costs.
- 144. As part of the UN Environment Programme drive for continuous improvement and to ensure that the organization provides value for money, the programme support services provide timely, accurate and relevant performance and risk information for the organization's decision-making. This includes performance information on results achieved based on what was planned in the programme of work, oversight information on compliance with norms, standards and evaluation and oversight recommendations. Furthermore, the performance and compliance information are essential in apprising the Member States and other partners of the value, relevance and transparency of UN Environment Programme. The business intelligence function of Umoja will be used as an important tool for decision-making, risk management and reporting.
- 145. UN Environment Programme is expecting the deployment of Umoja next generation extension (UE2) that encompasses new tools and processes covering strategic management, project management budget formulation, implementing partners, fund raising, supply chain, and conference and events management. The new modules will ultimately enhance management efficiency and effectiveness as well as the ability of UN Environment Programme to manage and report programme and finance information and results in an integrated manner. The new extension is expected to speed up the implementing partners selection and management processes and provide full audit trail; therefore, achieving high standard of transparency. The deployment of these modules will be followed by training and capacity building sessions that is projected to continue through 2020.
- 146. On December 24th 2017, the General Assembly adopted resolution 72/266 "Shifting the management paradigm in the United Nations", based on the Secretary General's report and its review by

LINEP/EA 4/4

relevant bodies, including the Advisory Committee on Administrative and Budgetary Questions report number 72/7 and the 5th Committee report 72/682. With regards to the UN Secretariat planning and budgeting process, the overall objective of the reform is making the United Nations more responsive to the demands of a fast-changing world includes having a planning and budgeting process that is transparent and agile, a process that ensures that resources are best allocated for the effective and efficient delivery of mandates. We are yet to receive guidelines from the UN Department of Management in order to assess the full impact of the reform on UN Environment Programmer, however, the immediate realized impact is shifting from a biennial to an annual Regular Budget process.

Objectives for the biennium, expected accomplishments, indicators of achievement and

Objective of the organization: Efficiency and accountability in the management of financial, human and information technology resources for the achievement of the results set out in the programme of work and medium-term strategy

Expected accomplishments of the Indictors of achievement

Secretariat
(a) UN Environment Programme makes management decisions based on risk information

Percentage increase in significant corporate risks identified by UN Environment Programme that receive management actions

Unit of measure: Percentage of risks identified as "significant risks" for which action is taken

December 2015 (baseline): 0 December 2017 (expected): 0 Progress expected by December 2018: +50 per cent (50 per cent)

(b) Policies and standards are in place for oversight and management

(i) Increase in the number of key

(i) Increase in the number of key areas that have approved policies, strategies or plans to guide operations when there are changes in operations.

Unit of measure: Number of key operational areas that have up-to-date and approved policies, strategies and plans to guide operations. (ii) Increase in the number of key operational areas that are governed by up-to-date UN Environment Programmes psecific norms, guidelines and standard operating procedures

procedures
Unit of measure: Number of key

operational areas that are governed by up-to-date, UN Environment Programme -specific norms, guidelines and standard operating procedures

2018: +50 per cent (50 per cent)
Progress expected by June 2019:
+10 per cent (60 per cent)
December 2019: +10 per cent (70
per cent)

Data sources and analysis plan:
Corporate risks register and
minutes of senior management
meetings reviewing and deciding
on actions on risks
December 2015 (baseline): 3⁷⁷
December 2017 (expected): +3 (6)
Progress expected by December 2018: +1 (7)
Progress expected by June 2019:
+1 (8)
December 2019: +1 (9)

December 2019: +1 (9)

December 2019: +1 (9)

Data sources and analysis plan:
Corporate policies, strategies,
plans
December 2014 (baseline): 3 78
December 2017 (expected): +3 (6)
Porgress expected by December
2018: +1 (7)
Porgress expected by June 2019:
+1 (8)
December 2019: +1 (9)
Data sources and analysis plan:
Guidelines and standard operating
procedures

procedures

⁷⁶ Operational areas are resource management, donor partnerships and contributions, human resource management, information and communications technology, legal agreements, environment and social safeguards, including gender, programme and project quality assurance, GEF coordination and administration. As a result of Umoja, some of these areas will require an updated policy or strategy.
⁷⁷ The baseline includes the recently approved environment and social safeguards policy and a gender policy, resource mobilization policy and GEF guidelines.
⁷⁸ Gender, GEF coordination, procurement.

(iii) Percentage increase of UN
Environment Programme projects
that can demonstrate the integration
of environment and social
safeguards, including gender
considerations, in project
implementation
Unit of measure:
(a) Percentage of projects that have
implemented/are implementing
gender actions
(b) Percentage of projects that have
integrated environmental, social
and economic sustainability in
project design

(a) December 2014 (baseline): TBD
December 2017 (expected): +50 per cent (50 per cent)
Progress expected by December 2018: +10 per cent (60 per cent)
Progress expected by June 2019: +5 per cent (65 per cent)
December 2019: +5 per cent (70 per cent)
(b) December 2014 (baseline): 0
December 2017 (expected): +40 per cent)
Progress expected by December 2018: +20 per cent (60 per cent)
Progress expected by June 2019: +5 per cent (65 per cent)
December 2019: +5 per cent (67 per cent)
December 2019: +5 per cent (70 per cent)
Data sources and analysis plan:
Programme information
management system and analysed projects. Approved environmental social and economic review notes

 $\label{thm:control} \begin{tabular}{ll} Table~13~(a) \\ Financial~resource~requirement~by~funding~category:~programme~management~and~support~\end{tabular}$

	Financial Resources (thousands of United States dollars)			
Category	2018-2019	Changes	2020-2021	
A. Environment fund				
Post	5,600	2,300	7,900	
Non-post	1,300	(1,220)	80	
UNON/UNOG Bills	6,650	(2,630)	4,020	
After Service Health provision	1,250	(1,250)		
Subtotal A	14,800	(2,800)	12,000	
B. Trust and earmarked funds				
Post	900	500	1,200	
Non-post	200	500	200	
Subtotal B	900	500	1,400	
C. Global trust funds				
Post	3,400	800	3,500	
Non-post	3,400	800	700	
Subtotal C	3,400	800	4,200	
D. Programme support costs				
Post	13,500	(4,269)	8,700	
Non-post	13,500	(4,207)	53	
UNON/UNOG Bills	2,000	3,180	5,180	
Umoja GSDM Costs		3,469	3,469	
After Service Health provision	-	1,200	1,200	
Subtotal D	15,500	3,580	19,080	
E. Regular Budget				
Post	1,862	-	1,862	
Non-post	43	-	43	
Subtotal E	1,905	-	1,905	
Total (A+B+C+D+E)	36,505	2,080	38,585	

	Staffing resources (number of posts)			
Category	2018-2019	Changes	2020-2021	
A. Environment Fund	24	12	36	
B. Trust and earmarked funds	-	6	6	
C. Global trust funds	10	3	13	
D. Programme support costs	35	7	42	
E. Regular budget	6	(1)	5	
Total $(A + B + C + D + E)$	75	27	102	

 $\it Note$: Figures may vary slightly due to rounding off.

Annex I

Relevant impact level Sustainable Development Goal indicators for the United Nations Environment Programme

- 1.b Create sound policy frameworks at the national, regional and international levels, based on pro-poor and gender-sensitive development strategies, to support accelerated investment in poverty eradication actions; 1.b.1 Proportion of government recurrent and capital spending to sectors that disproportionately benefit women, the poor and vulnerable groups (tier III)
- 1.5.: By 2030, build the resitience of the poor and those in vulnerable situations and reduce their exposure and vulnerability to climate-related extreme events and other economic, social and environmental shocks and disasters *Indicator: 1.5.3 Number of countries with national and local disaster risk reduction strategies*
- 2.4 By 2030, ensure sustainable food production systems and implement resilient agricultural practices that increase productivity and production, that help maintain ecosystems, that strengthen capacity for adaptation to climate change, extreme weather, drought, flooding and other disasters and that progressively improve land and soil quality. Indicator: 2.4.1 Proportion of agricultural area under productive and sustainable agriculture. (Tier III, FAO, UN Environment Programme);
- 3.9: By 2030, substantially reduce the number of deaths and illnesses from hazardous chemicals and air, water and soil pollution and contamination Indicators: 3.9.1 Mortality rate attributed to household and ambient air pollution —custodian agency: WHO, Tier I, 3.9.2 Mortality rate attributed to unsafe water, unsafe sanitation and lack of pigeine—custodian agency: WHO, Tier I, 3.9.3 Mortality rate attributed to unintentional poisoning—custodian agency: WHO, Tier I
- 6.3: By 2030, improve water quality by reducing pollution, eliminating dumping and minimizing release of hazardous chemicals and materials, halving the proportion of untreated wastewater and substantially increasing recycling and safe reuse globally. Indicators: 6.3.1 Proportion of wastewater safely treated custodian agencies: WHO, UN-Habita, UNSD Tier II, 6.3.2 Proportion of bodies of water with good ambient water custodian agency: UN Environment Programme Tier II
- 6.6 By 2020, protect and restore water-related ecosystems, including mountains, forests, wetlands, rivers, aquifers and lakes. Indicator: 6.6.1 Change in the extent of water-related ecosystems over time. (Tier II, UN Environment Programme, Ramsar);
- 7.1 By 2030, ensure universal access to affordable, reliable and modern energy services. 7.1.1 Proportion of population with access to electricity (Tier I, custodian agency: World Bank)7.1.2 Proportion of population with primary reliance on clean fuels and technology (Tier I, custodian agency: WHO)
- 7.2 By 2030, increase substantially the share of renewable energy in the global energy mix. Indicators: 7.2.1 Renewable energy share in the total final energy consumption (possible custodian agency: UNSD, IEA, IEEA, Ter I).
- 7.3 By 2030, double the global rate of improvement in energy efficiency. 7.3.1 Energy intensity measured in terms of primary energy and GDP (Tier I, custodian agencies: UNSD, IEA)
- 9.4 By 2030, upgrade infrastructure and retrofit industries to make them sustainable, with increased resource-use efficiency and greater adoption of clean and environmentally sound technologies and industrial processes, with all countries taking action in accordance with their respective capabilities. Indicator: 9.4.1 CO2 emission per unit of value added (Tier I, custodian agency: UN Industrial Development Organization, International Energy Agency)
- 11b By 2020, substantially increase the number of cities and human settlements adopting and implementing integrated policies and plans towards inclusion, resource efficiency, mitigation and adaptation to climate change, resilience to disasters, and develop and implement, in line with the Sendai Framework for Disaster Risk Reduction 2015-2030, holistic disaster risk management at all levels Indicators: 11b.1 Proportion of local governments that adopt and implement local disaster risk reduction strategies in line with the Sendai Framework for Disaster Risk Reduction 2015-2030, 11b.2 Number of countries with national and local disaster risk reduction strategies
- 11.6: By 2030, reduce the adverse per capita environmental impact of cities, including by paying special attention to air quality and municipal and other waste management. Indicators: 11.6.1 Proportion of urban solid waste regularly collected and with adequate final discharge out of total urban solid waste generated, by cities—custodian agency: UN-Habitat, UNSD Tier II 11.6.2 Annual mean levels of fine particulate matter (e.g. PM2.5 and PM10) in cities (population weighted) custodian agency: WHO, Tier I
- 12.c Rationalize inefficient fossil-fuel subsidies that encourage wasteful consumption by removing market distortions, in

accordance with national circumstances, including by restructuring taxation and phasing out those harmful subsidies, where they exist, to reflect their environmental impacts, taking fully into account the specific needs and conditions of developing countries and minimizing the possible adverse impacts on their development in a manner that protects the poor and the affected communities. Indicator: 12-c.1 Amount of fossil-fulle subsidies per unit of GDP (production and consumption) and as a proportion of total national expenditure on fossil fuels (Tier III, UN Environment Programme)

- 12.2 By 2030, achieve the sustainable management and efficient use of natural resources & Target 8.4 Improve progressively, through 2030, global resource efficiency in consumption and production and endeavour to decouple economic growth from environmental degradation, in accordance with the 10-Year Framework of Programmes on Sustainable Consumption and Production, with developed countries taking the lead. Indicators: 12.2.1 (8.4.1) Material footprint, material footprint per capita, and material footprint per GDP (Tier III, custodian), 12.2.2 (8.4.2) Domestic material consumption, domestic material consumption per capita, and domestic material consumption per GDP (Tier I, UN Environment Programme)
- 12.4By 2020, achieve the environmentally sound management of chemicals and all wastes throughout their life cycle, in accordance with agreed international frameworks, and significantly reduce their release to air, water and soil in order to minimize their adverse impacts on human health and the environment. Indicators: 12.4.1 Number of parties to international multilateral environmental agreements on hazardous waste, and other chemicals that meet their commitments and obligations in transmiting information as required by each relevant agreement custodian agency: UN Environment Programme Tier I, 12.4.2 Hazardous waste generated per capita and proportion of hazardous waste treated, by type of treatment custodian agency: UNSD, UN Environment Programme Tier III
- 12.5 By 2030, substantially reduce waste generation through prevention, reduction, recycling and reuse. Indicator: 12.5.1 National recycling rate, tons of material recycled (Tier III, UN Statistics Department/UN Environment Programme)
- 13.1 Strengthen resilience and adaptive capacity to climate-related hazards and natural disasters in all countries 13.1.1 Indicator. Number of deaths, missing persons and directly affected persons attributed to disasters per 100,000 population (Tier II, custodian agency: UNISDR).
- 14.1 By 2025, prevent and significantly reduce marine pollution of all kinds, in particular from landbased activities, including marine debris and nutrient pollution. Indicator: 14.1.1 Index of coastal eutrophication and floating plastic debris density. (Tier III, UN Environment Programme, IOC-UNESCO, IMO, FAO):
- 14.2 By 2020, sustainably manage and protect marine and coastal ecosystems to avoid significant adverse impacts, including by strengthening their resilience, and take action for their restoration in order to achieve healthy and productive oceans. Indicator: 14.2.1 Proportion of national exclusive economic zones managed using ecosystem-based approaches. (Tier III, UN Environment Programme, IOC-UNESCO);
- 14.3 Minimize and address the impacts of ocean acidification, including through enhanced scientific cooperation at all levels. Indicator: 14.3.1 Average marine acidity (pH) measured at agreed suite of representative sampling stations (Tier III, custodian agency: IOC-UNESCO, UN Environment Programme)
- 15.1 By 2020, ensure the conservation, restoration and sustainable use of terrestrial and inland freshwater ecosystems and their services, in particular forests, wetlands, mountains and drylands, in line with obligations under international agreements. Indicator 15.1.1 Forest area as a proportion of total land area (Tier I, custodian agency: FAO); 15.1.2 Proportion of important sites for terrestrial and freshwater biodiversity that are covered by protected areas, by ecosystem type. (Tier I, UN Environment-WCMC, UN Environment-Programme, Ramsar)
- 15.2 By 2020, promote the implementation of sustainable management of all types of forests, halt deforestation, restore degraded forests and substantially increase afforestation and reforestation globally. 15.2.1 Progress towards sustainable forest management (Tier III, custodian agency: EAO)
- 15.3 By 2030, combat descrification, restore degraded land and soil, including land affected by descrification, drought and floods, and strive to achieve a land degradation-neutral world. Indicator: 15.3.1 Proportion of land that is degraded over total land area (Tier III, custodian agency: UNCCD, FAO, UN Environment Programment).
- 15.5 Take urgent and significant action to reduce the degradation of natural habitats, halt the loss of biodiversity and, by 2020, protect and prevent the extinction of threatened species. Indicator: 15.5.1 Red List Index. (Tier I, IUCN, UN Environment Programme, CITES):
- 15.9 By 2020, integrate ecosystem and biodiversity values into national and local planning, development processes, poverty reduction strategies and accounts Indicator: 15.9.1 Progress towards national targets established in accordance with Aichi Biodiversity Target 2 of the Strategic Plan for Biodiversity 2011–2020. (Tier III, CBD Secretariat, UN Environment

Programme).

16.b Promote and enforce non-discriminatory laws and policies for sustainable development; 16.b.1 Proportion of population reporting having personally felt discriminated against or harassed in the previous 12 months on the basis of a ground of discrimination prohibited under international human rights law (custodian agency: OHCHR - Tier III)

16.10 Ensure public access to information and protect fundamental freedoms, in accordance with national legislation and international agreements; 16.10.1 Number of verified cases of killing, kidnapping, enforced disappearance, arbitrary detention and torture of journalists, associated media personnel, trade unionists and human rights advocates in the previous 12 months (custodian agency: OHCHR; partner agencies: ILO, UNESCO; Tier III)

17.14 Enhance policy coherence for sustainable development; 17.14.1 Number of countries with mechanisms in place to enhance policy coherence of sustainable development (custodian agency: UN Environment Programme—Tier III)

Annex II

United Nations Environment Assembly Resolutions

United Nations Environment Assembly 1

- 1/1. Ministerial outcome document of the first session of the United Nations Environment Assembly of the United Nations Environment Programme
 1/2. Amendments to the rules of procedure
 1/3. Illegal trade in wildlife
 1/4. Science-policy interface
 1/5. Chemicals and waste
 1/6. Marine plastic debris and microplastics
 1/7. Strengthening the role of the United Nations Environment Programme in promoting air quality air quality

- air quality

 1/8. Ecosystem-based adaptation
 1/9. Global Environment Monitoring System/Water Programme (GEMS/Water).
 1/10. Different visions, approaches, models and tools to achieve environmental sustainability in the context of sustainable development and poverty eradication 1/11.
 Coordination across the United Nations system in the field of the environment, including the Environment Management Group
 1/12. Relationship between the United Nations Environment Programme and multilateral environmental agreements
 1/13. Implementation of Principle 10 of the Rio Declaration on Environment and Development
 1/14. Revised programme of work and budget for the biennium 2014–2015
 1/15. Proposed programme of work and budget for the biennium 2016–2017
 1/16. Management of trust funds and earmarked contributions
 1/17. Amendments to the Instrument for the Establishment of the Restructured Global Environment Facility

Environment Facility

Decisions

- Decisions

 1/1. Implementation of paragraph 88 of the outcome document of the United Nations
 Conference on Sustainable Development
 1/2. Provisional agenda, date and venue of the second session of the United Nations
 Environment Assembly

- United Nations Environment Assembly 2
 2/1 Amendments to the rules of procedure
 2/2 Role and functions of the regional forums of ministers of environment and environment authorities
 2/3 Investing in human capacity for sustainable development through environmental education and training
 2/4 Role, functions and modalities for UN Environment Programme implementation of the SAMOA Pathway as a means of
 facilitating achievement of the Sustainable Development Goals
 2/5 Delivering on the 2030 Agenda for Sustainable Development
 2/6 Supporting the Paris Agreement
 2/7 Sound management of chemicals and waste
 2/8 Sustainable consumption and production
 2/9 Prevention, reduction and reuse of food waste
 2/10 Oceans and seas
 2/11 Marine plastic litter and micro-plastics
 2/12 Sustainable coral reefs management
 2/13 Sustainable management of natural capital for sustainable development and poverty eradication
 2/14 Hlegal trade in wildlife and wildlife products
 2/15 Protection of the environment in areas affected by armed conflict
 2/16 Mainstreaming of biodiversity for well-being
 2/17 Enhancing the work of Un Environment Programme in facilitating cooperation, collaboration and synergies among biodiversity-related conventions
 2/18 Relationship between UN Environment Programme and the multilateral environmental agreements for which it provides the secretariat
- $2/19\ Midterm\ review\ of\ the\ Programme\ for\ the\ Development\ and\ Periodic\ Review\ of\ Environment\ Law$

- (Montevideo Programme IV)
 220 Proposed medium-term strategy for 2018-2021 and programme of work and budget for 2018-2019
 221 Sand and dust storms
 222 Review of the cycle of sessions of United Nations Environment Assembly of UN Environment Programme
 223 Management of trust funds and earmarked contributions
 224 Combating desertification, land degradation and drought and promoting sustainable pastoralism and rangelands
 225 Application of Principle 10 of the Rio Declaration on Environment and Development in the Latin America and Caribbean
 Region

United Nations Environment Assembly 3

- 3/1 Pollution mitigation and control in areas affected by armed conflict or terrorism
 3/2 Pollution Mitigation by Mainstreaming Biodiversity into Key Sectors
 3/3 Contributions of the United Nations Environment Assembly to the high-level political forum on sustainable development
 3/4 Environment and Health
 3/5 Investing in innovative environmental solutions for accelerating the implementation of the Sustainable Development
 3/6 Managing soil pollution to achieve Sustainable Development
 3/7 Marine litter and microplastics
 3/8 Preventing and reducing air pollution to improve air quality globally
 3/9 Eliminating exposure to lead paint and promoting environmentally sound management of waste lead-acid batteries
 3/10 Addressing water pollution to protect and restore water-related ecosystems
 3/11 Implementation of paragraph 8/6 (a)—(b) of the outcome document of the United Nations Conference on Sustainable
 Development, entitled "The future we want"

Decisions

Decisions
3/Decision 1
Extension of the delivery date for the sixth Global Environment Outlook report
3/Decision 2
Provisional agenda, date and venue of the fourth session of the United Nations Environment Assembly
3/Decision 3
Management of trust funds and earmarked contributions

Annex III

Recommendations of the United Nations Board of Auditors⁷⁹

Audited financial statements of the United Nations Environment Programme for the year ended 31 December 2017

- 147. The United Nations Office at Nairobi prepared on behalf of UN Environment Programme the financial report and statements, based on International Public Sector Accounting Standards (IPSAS) and in accordance with financial rule 106.1 of the United Nations, for the year ended 31 December 2017. The financial statements were reviewed by UN Environment Programme and signed by Executive Director on 31 March 2018. They were submitted on 31 March 2018 to the Board of Auditors in accordance with the provisions of regulation 6.2, which requires that the annual financial statements be submitted to the Board of Auditors following certification no later than three months following the end of the relevant financial period. The Board of Auditors currently comprises the audit offices of India, the United Kingdom of Great Britain and Northern Ireland and the United Republic of Tanzania. UN Environment Programme accounts were audited by the audit office in the United Republic of Tanzania.
- 148. The Board issued an unqualified audit opinion on the financial statement of United Nations Environment Programme for the year ended 31 December 2017. In addition, the Board of Auditors found no significant errors, omissions or misstatements which could affect its opinion on the UN Environment Programme financial statements. However, the Board of Auditors did note some areas of improvement in its report that require management action and are detailed in table B below.
- 149. During the period 2010-2017, the Board of Auditors issued 25 recommendations as shown in the table A below. In their most recent audit for the year ended 2017, they issued eight recommendations of which four are main recommendations. All recommendations were accepted and are under implementation as shown in Table B.

 $\label{thm:commendation} Table\ A \\ Summary\ of\ status\ of\ implementation\ of\ Board\ of\ Auditors\ recommendations\ up\ to\ the\ year\ ended\ 31\ December\ 2017$

Period	Implemented	Under	Overtaken by	Not	Total
		Implementation	events	implemented	
2017	-	8	-	-	8
2016	5	3	1	-	9
2015	2	3	-	-	5
2014	1	-	1	-	2
2010-2013	1	-	-	-	1
Total	9	14	2	-	25
Percentage	36	56	8	-	100

²⁹ ∧ /70/5/add 7

Table B

Action recommended by the Board of Auditors		Action taken in response to the recommendation	
1)	UN Environment Programme does not maintain a database which can be used for analysing the receivables from voluntary contribution in accordance with schedules of payments based on the donor agreements.	Responsible unit: Corporate Services Division Status: Under implementation Target date: March 2019	
Board rea	commends that UN Environment Programme:		
	 Establish a mechanism to be used to identify receivables from voluntary contributions on regular basis and analyse them according to their due dates; and 		
	Institute a mechanism to ensure regular communication and follow-up of all overdue pledges as required under the UN Environment Programme Manual (2016).		
2)	The Board noted inadequate management actions and mechanisms to address challenges related to project administrative issues reported by project managers in the Project Information Management System. The challenges which were yet to be included in the action plan and hence not addressed consisted of delays in implementation of projects due to legal issues, delays in human resources recruitment and procurement, implementing partners who lacked technical capacity as well as issues on clear ownership for the implemented project.	Responsible unit: Programme and Policy Division Status: Under implementation Target date: December 2020	
Board re	commends that UN Environment Programme:		
	 a) Introduce a mechanism that will adequately include project administrative and ownership challenges into management action plans and follow-up to ensure that comprehensive management action is taken to address the identified challenges. 		
3)	From the review of projects' data in Umoja and the Project Management Information System (PIMS), the Board noted some inconsistencies in financial records mainly caused by inadequate internal controls.	Responsible unit: Corporate Services Division Status: Under implementation Target date: December 2018	
Board ree	commends that UN Environment Programme:		
	introduce a mechanism to enforce prompt recording of projects financial information in Umoja and regularly update the project financial data in the system; and b Ensure all transactions in Umoja are related to valid and approved project in support of the Proeramme of Work.		
4)	The board is of the view that since the UN Environment Programme Manual does not provide for procedures of assessment and selection of an Implementing Partner, UN Environment Programme need to consider developing guidelines to help the field offices in assessing and selecting implementing partners including those from the not-for-profit public sector organization.	Responsible unit: Corporate Services Division Status: Under Implementation Target date: December 2020	

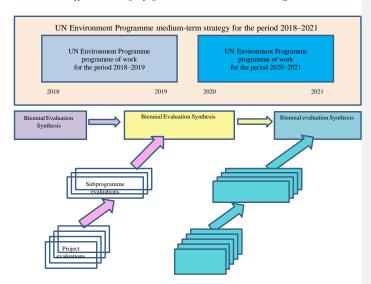
Action re	ecommended by the Board of Auditors	Action taken in response to the recommendation
The Boar	rd recommends that UN Environment Programme:	
a)	Establish guidelines for field offices on how to assess and select implementing partners who are not-for-profit organizations	
5)	In review of a list of users and their roles in Umoja, the Board noted some users were granted conflicting roles contrary to the Umoja enterprise role guide and best practice in segregation of duties principles.	Responsible unit: Corporate Services Division and Department of Management (UN Secretariat) Status: Under Implementation Target date: December 2018
Board rec	commends that UN Environment Programme:	
	in collaboration with UNON review all the roles that have been granted in Umoja and eliminate all conflicting roles granted to users; and	
	 establish procedures to ensure that user roles are reviewed regularly by the process owners to ensure that all roles commensurate to job descriptions and are not conflicting. 	
6)	The Board found existence of delays in deprovisioning of separated staff and user accounts that remained inactive for a long time thereby exposing the organization to risk of unauthorized access to the system which may compromise the integrity of data.	Responsible unit: Corporate Services Division and Department of Management (UN Secretariat) Status: Under Implementation Target date: December 2018
The Boar	rd recommends that UN Environment Programme:	
	ensures that all user accounts for separated staff and those that remain dormant for three consecutive months are deactivated on regular basis and in a timely manner.	
7)	A review of the disposal of the retired ICT assets showed delays in updating the assets information in the system and delays in disposal of assets that have been retired from use.	Responsible unit: Corporate Services Division Status: Under implementation Target date: March 2019
The Boa ensures:	rd recommends that UN Environment Programme	
	the assets information in Umoja are updated and in a timely manner; and unserviceable or obsolete assets are promptly identified, written off and disposed.	
8)	The Board found that there was inadequate staff awareness of the Anti-fraud and Anti-corruption policy due to non-completion of the mandatory training on anti-fraud and that this may have negative impact on identification, mitigation and detection of fraud risks.	Responsible unit: Corporate Services Division Status: Under Implementation Target date: December 2018
The Boar	rd recommends UN Environment Programme:	
	 Issue a policy document on Anti-Fraud and Anti-Corruption based on the UN Secretariat framework. 	

Annex VI

Evaluation plan for the period 2020–2021

- 150.A prominent feature of the medium-term strategy and its constituent programmes of work is its results orientation. This is mirrored by the UN Environment Programme evaluation approach which has a strong focus on the organization's performance in achieving results that are in line with the medium-term strategy and programme of work objectives and expected accomplishments. The evaluation plan proposes a combination of complementary evaluations at different levels examining different themes.
- 151.The approach to evaluating the programme of work within the medium-term strategy will involve systematic assessments of the projects and subprogrammes (see figure 1). With plans to achieve the expected accomplishments through a project modality, the evaluation of projects will continue using earmarked resources set aside from within the project budgets. All evaluations will be conducted in accordance with the United Nations standards for evaluation to ensure consistency in the quality of evaluations and to enable the findings to be used for evaluations at the subprogramme level.

Figure $1\,$ Approach to evaluating the programmes of work within the medium-term strategy



Evaluating performance

152.A set of standard parameters are applied to evaluate performance and assist aggregation of performance across different UN Environment Programme interventions that contribute to the programme of work and medium-term strategy expected accomplishments. These evaluation parameters are used in all project and subprogramme evaluations and are consistent with international best practice and the standards for souprogramme evaluation in the United Nations system. The parameters include: the achievement of objectives and planned results, sustainability of programme outcomes, replication and upscaling, attainment of outputs and activities, cost-effectiveness, extent of country ownership and stakeholder engagement, efficiency in financial planning and management, monitoring and evaluation, and adaptive management.

Scope and objectives

- 153.The scope of the work of the evaluation function of UN Environment Programme comprises the programmes and projects of the Environment Fund, related trust funds and projects of the Global Environmental Facility (GEF) and Green Climate Fund (GCF) that are implemented by UN Environment Programme. Specifically, the objectives of this plan are:
 - To assess the effectiveness, efficiency, relevance, quality, usefulness and impact of UN Environment Programme programmes;

 To derive and share lessons learned from the implementation of programme and
 - b)
 - project activities; and
 To ensure that evaluation recommendations issued and accepted by UN
 Environment Programme programme management and division directors are implemented.

Planned activities and related outputs

Subprogramme evaluations

154.The sequence of evaluations of UN Environment Programme subprogrammes will continue as set out in figure 2. As in previous years, all subprogramme evaluation reports and recommendations therein will be circulated to the UN Environment Programme senior management team and presented to the Committee of Permanent Representatives. A plan for the implementation of evaluation recommendations will be developed together with the respective divisions.

Figure 2 Proposed schedule of subprogramme evaluations

2017	2018	2019	2020	2021
	Resource Efficiency	•	Environmental Governance	Climate Change
		Environment under Review		ters and afflicts
			_	

Project evaluations

155. Projects that have reached completion will be evaluated, and it is estimated that approximately 60 project evaluations over the programme of work period (30 under the Environment Fund and counterpart contributions and 30 from GEF) will be completed. Evaluation reports are prepared in close cooperation with the relevant programme management, circulated to the senior management team, and posted on the

LINEP/EA 4/4

Evaluation Office website. The Evaluation Office will continue to draw lessons from these evaluations, and issue recommendations with formal implementation compliance tracking.

Evaluation synthesis report

156.At the end of the 2020–2021 biennium an evaluation synthesis report will be prepared, which will summarize the performance of UN Environment Programme through trends and patterns observed during the biennium from completed evaluations at all levels. The patterns and trends will be used to identify recommendations and lessons to be brought to the attention of, and discussed with, subprogramme coordinators and UN Environment Programme senior management. The report will be presented to the Committee of Permanent Representatives and the United Nations Environment Assembly and disseminated to national Governments and UN Environment Programme staff.

Compliance with evaluation recommendations

157. The Evaluation Office will follow up on the implementation of evaluation recommendations in order to ensure that actions required to improve programme performance and management are taken in a timely manner. The Evaluation Office will report on the status of these recommendations to the Executive Director every six months and publish compliance statistics for evaluation recommendations in the evaluation synthesis report and on the Evaluation Office website.