

# The second









#### E-waste Programme at IETC Capacity Building for Management of ULABs



#### Mushtaq Ahmed MEMON Programme Officer, UNEP - IETC







#### **Overview**

- E-waste Management Scenario
- E-waste Programme at IETC
- Pilot Project on E-waste Management
  Plan
- Designing a Pilot Project for ULABs Management Plan



### **Innovative Policies and Programmes**

#### 20<sup>th</sup> CENTURY

#### WASTE MANAGEMENT

"How do we get rid of our waste efficiently with minimum damage to public health and the environment?"

#### 21<sup>st</sup> CENTURY

RESOURCE MANAGEMENT – CIRCULAR ECONOMY

"How do we handle our discarded resources in ways which do not deprive future generations of some, if not all, of their value?"





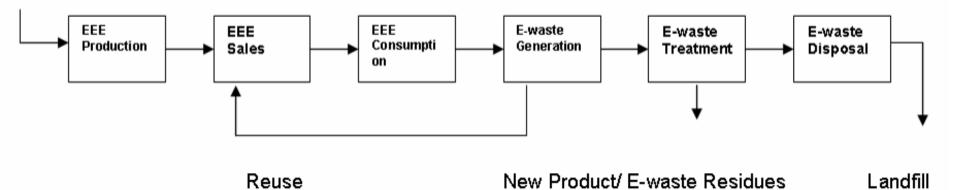
Source: Dr. Paul Connett, Zero Waste, Power Point





## **Metals Life Cycle and E-waste**

Raw Material Input





#### Figure 3.3: Conceptual Life Cycle of Electrical and Electronic Equipment

- 1. EEE production: import/ manufacturing of EEE
- 2. EEE sales
- 3. EEE consumption (stock)
- 4. E-waste generation
- 5. Re-use / down cycle
- 6. E-waste treatment/ Re-cycle
- 7. Secondary raw material / disposal





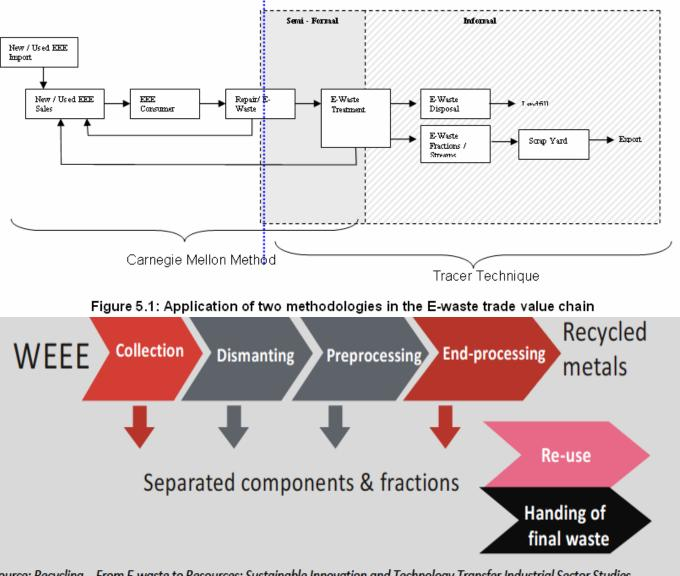




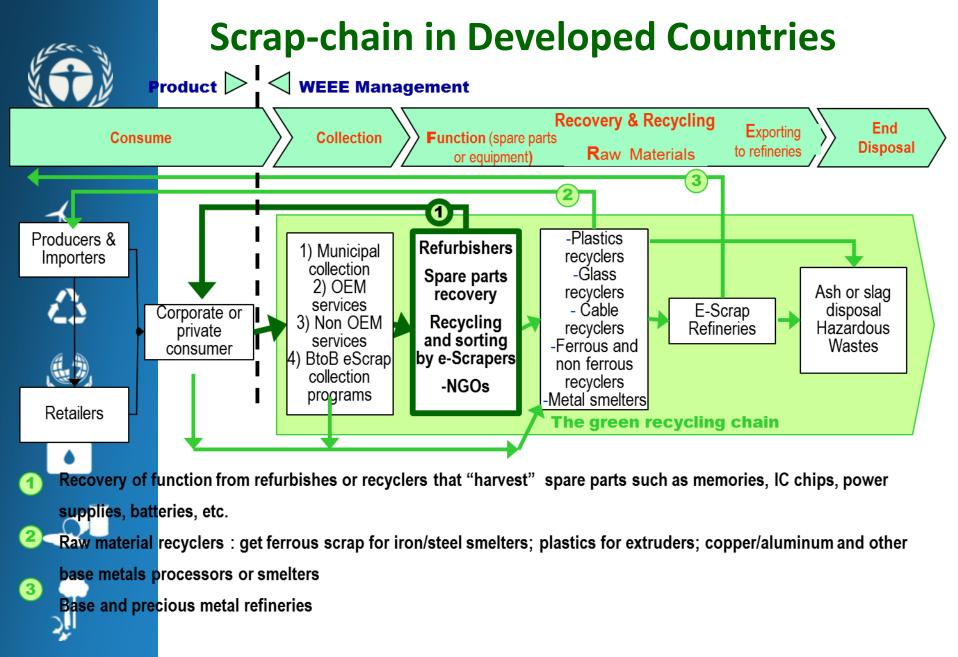




### Metals Life Cycle – Recovery Stages



Source: Recycling – From E-waste to Resources: Sustainable Innovation and Technology Transfer Industrial Sector Studies, UNEP, 2009



#### **Urban Mining – Metals Recovery**



weight-%	plastics	Fe	AI	Cu	Ag [ppm]	Au [ppm]	Pd [ppm]
TV-board	28%	28%	10%	10%	280	20	10
PC-board	23%	7%	5%	20%	1000	250	110
mobile phone	56%	5%	2%	13%	3500	340	130
portable audio	47%	23%	1%	21%	150	10	4
DVD-player	24%	62%	2%	5%	115	15	4
calculator	61%	4%	5%	3%	260	50	5

value-share		Fe	AI	Cu	Ag	Au	Pd	sum PM
TV-boa	rd	4%	10%	50%	7%	22%	7%	36%
PC-board		0%	1%	18%	5%	61%	15%	81%
mobile phone		0%	0%	9%	13%	64%	14%	91%
portable	e audio	2%	0%	82%	3%	10%	2%	15%
DVD-player		13%	3%	42%	5%	32%	5%	42%
calculator		0%	5%	14%	7%	69%	4%	80%
<1%		1-10	% 10-:	20% 20	)-50% 5	50-70%	>70%	Prices of Oct. 2006













#### **Metals Recovery Landscape**

















### IETC Programme on WEEE / E-waste Management

, Regional training workshops for national and local stakeholders

- Demonstration Projects at City / Municipality Level:
- E-Waste Inventory

Approach

- Situation Analysis of Present E-Waste Management System
- Target Setting and Identification of Issues of Concern
- Development of E-waste Management Plan
- Awareness Raising, Training and Public Dissemination
- Capacity building on development of specific activities / projects for Ewaste management

#### Activities (2007~):

• Normative: Three manuals on E-waste (E-waste inventory, E-waste management system, and take-back system), regional training workshops and policy dialogues – Compendium of technologies (under consideration) and disposal of counterfeit goods (led by CAP/OzonAction UNEP, Bangkok)

• Demonstration Projects: Phnom Penh – Cambodia













## **IETC' Support on E-waste Mangement**

- Project team-building and training
- Awareness raising and political/community support
- Baseline reports on

E-waste(quantification and characterization with future trends)
 Assessment of current E-waste management system (institutions, policies, financing, infrastructure and technology and stakeholder roles)

- Target setting for E-waste
- Stakeholders' concerns (environmental, economic, social and technical) for meeting the targets
- E-waste management plan with detailed actions (policy, technical and voluntary)
- Training and demonstration activities from E-waste management plan

# E-waste Volume I

### Step 1 - Training Materials E-waste Volume II

http://www.unep.or.jp/letc/Publications/spc/EWasteManual\_Vol1.pdf http://www.unep.or.jp/letc/Publications/spc/EWasteManual\_Vol2.pdf

#### **Inventory Assessment Manual E-waste Management Manual**

Manual 3: WEEE / E-waste "Take Back System"

Disclaimer

1. This document is being prepared for the sole use to provide training (educational purposes).

2. UNEP does not claim any responsibility for the data and information presented in the document – However,

corrections in next draft.

Case studies: experiences/lessons learned

**Compendium of technologies** 

http://www.unep.or.jp/IETC/SPC/news-jul11/UNEP\_Ewaste\_Manual3\_TakeBackSystem.pdf







## Workshop on Take Back System

In order to support development of policy framework and capacity building on WEEE/E-waste at national and local level, a training workshop on WEEE/E-waste management was held in Osaka, Japan, on 13-15 July 2011. This workshop was attended by national governments, international organizations, the private sector and civil society. The outcome of the workshop identified a need to build the capacity and policy framework on WEEE/E-waste "take back" system and financial mechanism to sustain this system. In this context, a third manual on WEEE/E-waste take-back system has been developed in continuation to the series of manual 1 and 2.



http://www.unep.org/ietc/wastemanagementworkshopontakebacksystem/ta bid/79437/default.aspx



### **Step 2 – Awareness Raising**

- 1. Government (National & Local) All relevant departments
- 2. Stakeholders (waste generators, service providers, informal and formal businesses)
- 3. Civil society and academia
- 4. Project Team





# **Step 3 – Training for Project Team**

Project team consists of:

- National government (Environment, Industries, Customs, etc.)
- Local government (provincial and local government)
- Local experts from academia and non-profit organizations





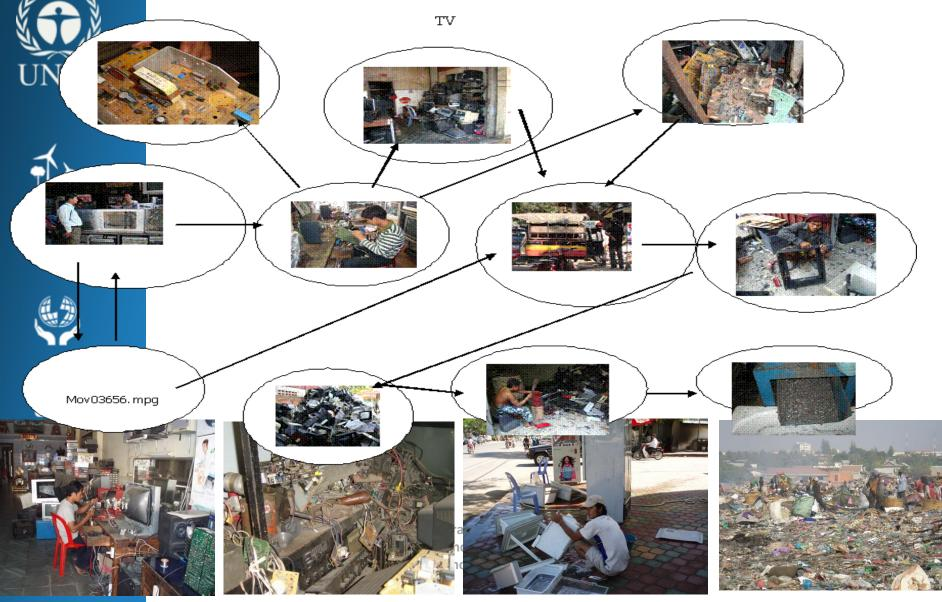
# **Step 4 – Data & Information Collection**

- 1. WEEE / E-waste Inventory
- Current management system for WEEE / E-waste (Policies/Regulations, Institutions, Financing Mechanisms, Technology and Stakeholders' role)





### **Step 5 – Tracer Tracking**



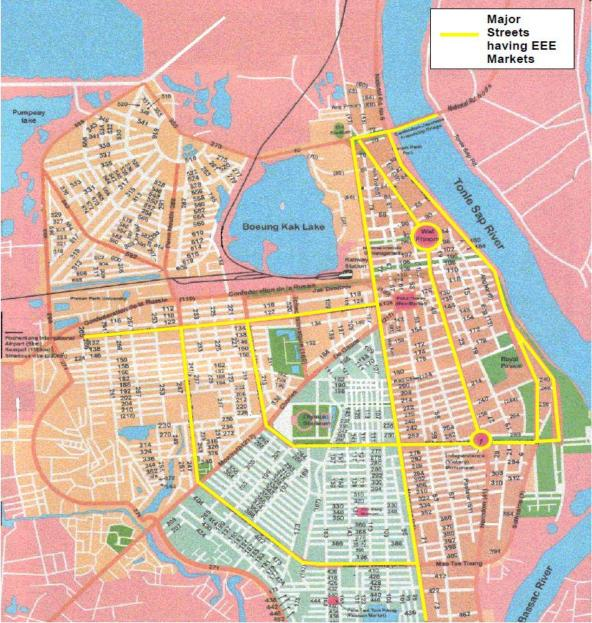




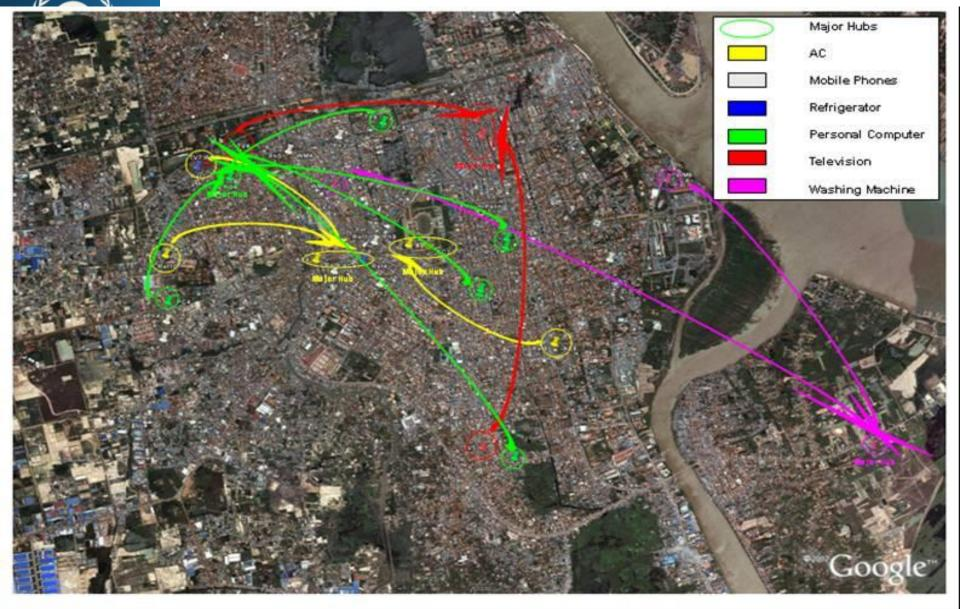


# **Step 6 – Mapping the Markets**





### Step 7 – Tracing the Trade Value Chain



Ler

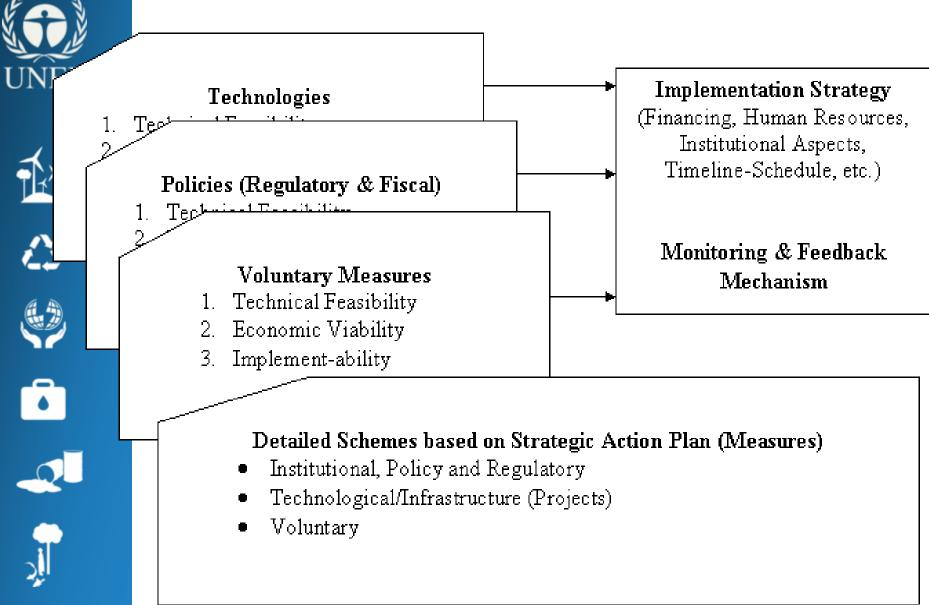
## **Step 8 – Smart Scenarios**

	<sup>N</sup>	Scenario	Scenario	Scenario			Scenario	Scenario	Scenario	Scenario	Scenario	Scenario
	Scenario 1:	_	1:	_	Scenario 1:			2:	1:	2:	1:	2:
	Inventory	(	Inventory			•		Inventory				
Year	(TV)	(TV)	(PC)	(PC)	(MP)	(MP)	(Ref)	(Ref)	(Air Con)	(Air Con)	(WM)	(WM)
2006	104907.47	69142.10	111858.79	106781.85	83200.00		19851.35	16464.02	18736.18		26440.24	24058.47
2007	109310.61	85977.85	110495.94	109228.35	138543.96		20821.86	18676.82	19741.84		27718.14	25221.26
2008	144272.21	104907.47	120616.08	111858.79	189756.39	83200.00	21609.34	19851.35	20699.28	18736.18	29057.81	26440.24
2009	179260.95	109310.61	122996.01	110495.94	269227.20	138543.96	26471.10	20821.86	23524.00	19741.84	30462.22	27718.14
2010	215480.22	144272.21	125514.78	120616.08	330980.65	189756.39	25950.54	21609.34	23968.12	20699.28	31934.51	29057.81
2011	251974.02	179260.95	128093.01	122996.01	380627.75	269227.20	27263.19	26471.10	25276.98	23524.00	33477.96	30462.22
2012	277661.25	215480.22	130672.39	125514.78	412976.40	330980.65	28494.58	25950.54	26592.70	23968.12	35096.00	31934.51
2013	306104.71	251974.02	135884.57	128093.01	474922.86	380627.75	30575.25	27263.19	28336.24	25276.98	36641.73	33477.96
2014	327659.82	277661.25	139911.21	130672.39	546161.29	412976.40	32580.81	28494.58	30095.06	26592.70	39244.08	35096.00
2015	347328.58	306104.71	143862.16	135884.57	628085.49	474922.86	33905.56	30575.25	31600.06	28336.24	40882.70	36641.73
2016	361299.89	327659.82	148877.13	139911.21	722298.31	546161.29	46184.10	32580.81	54556.21	30095.06	42764.64	39244.08
2017	454964.75	347328.58	154096.04	143862.16	775737.80	628085.49	65124.09	33905.56	76763.43	31600.06	43713.90	40882.70
2018	501110.51	361299.89	159528.23	148877.13	851637.30	722298.31	68420.98	46184.10	84878.56	54556.21	45971.00	42764.64
2019	548561.95	454964.75	165183.52	154096.04	929820.20	775737.80	71143.02	65124.09	88542.52	76763.43	47835.54	43713.90



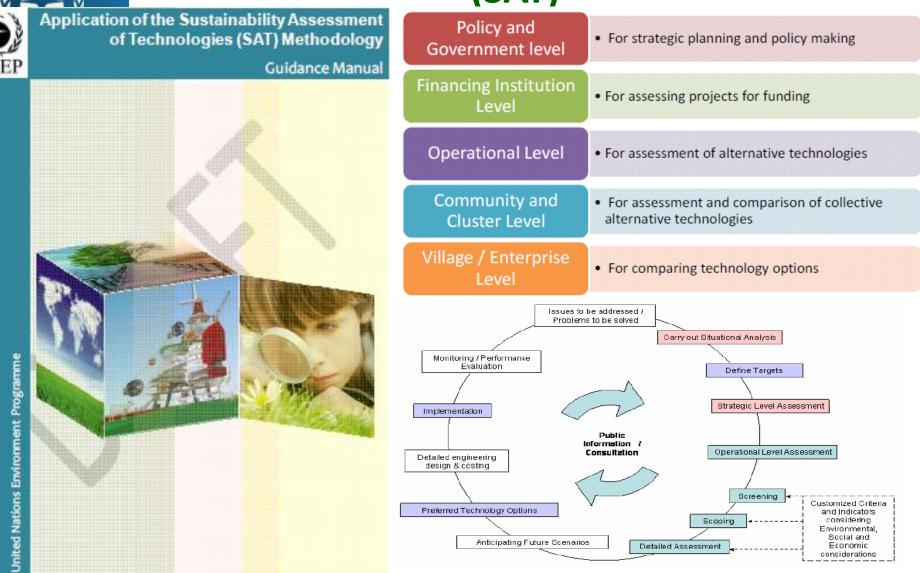
KER Y

#### **Step 9 – Preparing the Plan with Policy**



# **Sustainability Assessment of Technologies**

#### (SAT)



http://www.unep.org/ietc/InformationResources/Publications/tabid/56265/Default.aspx

## **Step 10 – SWOT Analysis for EPR**

Limited 1. N a ra e s ra 2. E c re s	EPR Mandates availability of raw material either free or at subsidized rates Ensures constant	1. Mark whicl limite regul	ket based ch require ed Ilatory rvention.	1.	EPR Leakages do exist e.g. collection	<b>Con</b> 1.	Availabili	1.	EPR Long term		nventional		EPR	Convention al
1. M a ra e s ra 2. E c c re s	Mandates availability of raw material either free or at subsidized rates Ensures	1. Mark whicl limite regul interv	ch require ed ilatory rvention.	1.	exist e.g.	1.		1.	Long term	A ct				al
1. M a ra e s ra 2. E c c re s	Mandates availability of raw material either free or at subsidized rates Ensures	1. Mark whicl limite regul interv	ch require ed ilatory rvention.	1.	exist e.g.	1.		1.	Long term	A et				
a ra e si ra 2. E ci re si	availability of raw material either free or at subsidized rates Ensures	whicl limite regul interv	ch require ed ilatory rvention.	1.	exist e.g.	1.		1.	Long term	A ct				
a o 3. M 4. P re a	revenue stream in terms of recycling fee and ownership of recovered material. Monitoring and compliances is stronger. Producers are made responsible for addressing pollution	3. Com vastu 3. Com contr trans 4. Can moni and r comp existi regul syste 5. Easy moni due t existi	brical and haned E- te. hplete trol over sportation be hitored made upliant to ting ulatory em. y of hitoring to ting	3. 4.	efficiency has been reported to be around 40% in EU Orphaned & historical E-waste are difficult to channelize into formal E-waste recycling stream. Requires time for implementation in Combodian context due to large geographical area. Needs capacity building to implement in Combodian context. Requires change in consumer behavior.	2.	ty of raw material is a constrain t. Revenue stream is subject to market fluctuatio n and depende nt on only recovery of base and precious metals.	2.	pollution abatement approach based on 3Rs. Producer's will be motivated for more R & D especially in the context of design for environmen t. Integration with international regulatory regime.	<u>step</u> 1.	rentional Provides stepping milestone for developing E-waste managem ent in the country. Promotion of recycling in waste managem ent Technolog y transfer and increase of knowledge base.	1.	May become monopolisti c	May not survive the market risks.

LER. W















## **Step 11 – Public Private Partnerships**

- Though Cambodia has not much experience of implementing PPP models in infrastructure sector, the proposed E-waste recycling project can be formulated and implemented along the PPP mechanism. Following are the salient features of this model:
  - 1. The project should fall under the category of urban infrastructure. In case, it is not included in this category then efforts should be made to included it under urban infrastructure category
  - 2. Any state statutory/ government agency can become partner in the project both in terms of provision of land on concession basis and/ or equity partnership
  - 3. 20% to 40% of the project cost can be contributed by the government in order to make it viable
  - 4. "User Fee" or "Service Fee" can be in the form of annuity transferred from the government to the recycling project operators every year. This annuity can be transferred by the authorized government agency in proportion to the recycled Ewaste by recycler every year









### Recommendations

- Multi-stakeholder support should be garnet through awareness raising campaigns and dialogue. Inter-agency support at international and national level is also vital for an effective and efficient project/programme
- Local project team should be trained for carrying out all the activities under "life cycle approach" and if some activities are beyond the borders then international partners should work closely with local partners and project team
- Training and information is the key so training materials and information should be updated and disseminate on regular basis either through face to face training or through follow-up virtual forums







# Pilot Project Concept – ULABs Management Plan

- Awareness raising- stakeholder participation and political will
- Team building and training
- Baseline reports with gap analysis current amount and practices for ULABs management
- Target setting and identification of stakeholder concerns
- Develop ULABs management plan to fill the gaps (achieve the targets)
- Capacity building for implementation of ULABs management plan



## Let us work together for better future!

#### International Environmental Technology Centre (IETC)



#### Osaka

2-110 Ryokuchi Koen Tsurumi-ku, Osaka 538-0036 Japan Tel : +81 (0) 6 6915 4581 Fax : +81 (0) 6 6915 0304 E-mail : ietc@unep.org Web: http://www.unep.org