Figure 1: Energy profile of Libya

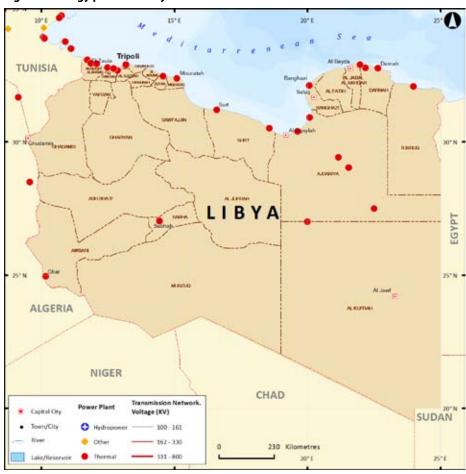


Figure 2: Total energy production, (ktoe)

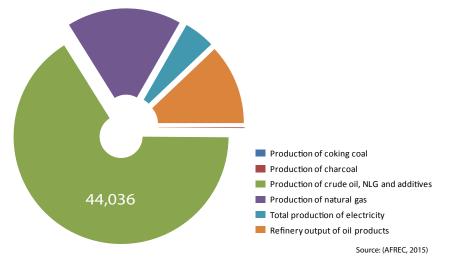
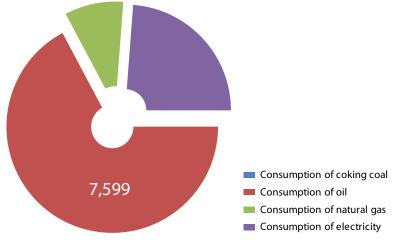


Figure 3: Total energy consumption, (ktoe)



Source: (AFREC, 2015)

Energy Consumption and Production

In 2013, Libya had a population of 6.2 million and in 2015, the total amount of electricity produced was 3,105 ktoe of which 99.9 per cent was from fossil fuels (Tables 1 and 2). In the same year, final consumption of electricity was 2,690 ktoe (AFREC, 2015). Figures 2 and 3 highlight the key energy statistics.

Table 1: Libya's key indicators

Key indicators	Amount
Population (million)	6.20
GDP (billion 2005 USD)	37.99
CO ₂ emission (Mt of CO ₂)	43.23
	Source: (World Bank, 2015)

_

Energy Resources

Biomass

Libya's biomass potential of 2 TWh/year is currently not an important energy source and is thought to be only suitable for domestic consumption (REEEP, 2012).

Hydropower

The lack of resources for hydropower seriously hinders the development of this sector, and it is likely to remain like this for the near future (REEEP, 2012).

Oil and natural gas

Libya is a net exporter of energy sources by a large amount, but imports petroleum products, amounting to 3,208 ktoe, due to inadequate refining capability. Total crude oil exports in 2013 were 48,307 increasing to 66,325 ktoe in 2015 (AFREC, 2015). Natural gas exports in the same period were 9,328 and 6,067 ktoe respectively (AFREC, 2015). Electricity produced from petroleum in 2015 was 3,103 ktoe (AFREC, 2015). The crude oil reserves in Libya are the largest in Africa, however the security situation is having impacts on the sector.

Wind

In Africa, high quality wind resources are confined to a few areas. Somalia has the highest onshore potential of any country, followed by Sudan, Libya, Mauritania, Egypt, Madagascar and Kenya (Mukasa, Mutambatsere,

Table 2: Total energy statistics (ktoe)

Category	2000	2005	2010	2015 P
Production of coking coal	-	-	-	-
Production of charcoal	0	0	77	79
Production of crude oil, NLG and additives	63,884	77,528	73,240	44,036
Production of natural gas	5,337	10,619	14,340	11,450
Production of electricity from biofuels and waste	0	0	0	0
Production of electricity from fossil fuels	1,316	1,935	2,816	3,103
Production of nuclear electricity	-	-	-	-
Production of hydro electricity	-	-	-	-
Production of geothermal electricity	-	-	-	-
Production of electricity from solar, wind, Etc.	0	0	0	2
Total production of electricity	1,316	1,935	2,816	3,105
Refinery output of oil products	15,128	15,877	19,478	8,053
Final Consumption of coking coal	0	0	0	0
Final consumption of oil	6,137	6,394	8,759	7,599
Final consumption of natural gas	2,388	3,228	1,971	1,015
Final consumption of electricity	1,051	1,679	2,442	2,690
Consumption of oil in industry	1,467	1,494	2,296	1,896
Consumption of natural gas in industry	1,027	984	421	204
Consumption of electricity in industry	263	273	179	124
Consumption of coking coal in industry	0	0	0	0
Consumption of oil in transport	3,845	3,974	5,770	5,204
Consumption of electricity in transport	0	0	0	0
Net imports of coking coal	0	0	0	0
Net imports of crude oil, NGL, Etc.	-46,518	-60,360	-48,307	-66,325
Net imports of oil product	-4,636	-4,889	-1,455	3,208
Net imports of natural gas	-726	-4,901	-9,328	-6,067
Net imports of electricity	0	0	-7	4
- : Data not applicable				(AFREC, 2015

[:] Data not applicable

(P): Projected

Arvani, & Triki, 2013). According to (Gatnash, 2012), average wind speeds of 5.3-6.2 m/s have been recorded at 40 m altitude. These speeds are suitable for the small-scale development of wind energy if commercial viability is difficult. It is likely that inland, wind speeds could be higher.

Tidal energy

Given that Libya has a coastline of 1,770 km, there is likely to be potential for the development of tidal energy but comprehensive studies to determine this need to be carried out (Gatnash, 2012).

Geothermal

The geothermal energy sector has some potential especially in the area of indoor cooling, along the lines of similar systems in Palestine. This would greatly reduce energy consumption contributing to environmental sustainability reducing home energy usage by much. The sector could benefit from more in depth studies to determine viability. However according to (REEEP, 2012) Underground Thermal Energy Storage (UTES), in which surplus heat is stored in pipes in the ground during the warmer months to be extracted during the cooler winter seasons is being looked at as an option. Furthermore, near Waddan City, new technology may make it possible to use the existing lowtemperature geothermal source for power generation (REEEP, 2012).

However according to (REEEP, 2012) Underground Thermal Energy Storage (UTES), in which surplus heat is stored in pipes in the ground during the warmer months to be extracted during the cooler winter seasons is being looked at as an option. Furthermore, near Waddan City, new technology may make it possible to use the existing lowtemperature geothermal source for power generation (REEEP, 2012).

Libya has expansive areas of unencumbered desert land that could lend itself to the development of solar energy. Daily solar radiation has been measured at 7.5 kWh/m² (REEEP, 2012). By 2015, there was 2 ktoe of solar and wind energy installed in the country (AFREC, 2015).

^{0 :} Data not available

Tracking progress towards sustainable energy for all (SE4All)

By 2010, 100 per cent of Libya had access to electricity in both rural and urban areas (Table 3 and Figure 4) (World Bank, 2015). By 2012, 99.99 per cent of the population also has access to non-solid fuels (World Bank, 2015) (World Bank, 2016).

Between the 1990-2000 and 2000-2010 period, the 2000, the energy intensity decreased from a compound annual growth rate (CAGR) of -3.10 per cent to -1.67 per cent respectively. Over the tracking period 2010-2012 it returned to 3.70 per cent . The energy intensity of the Libya economy (the ratio of the quantity of energy consumption per unit of economic output) increased from 4.7 MJ in 2010 to 5.1 MJ per US dollar (2005 dollars at PPP) (World Bank, 2015).

The share of renewable energy in the total final energy consumption has been declining. In 1990, it was 3.1 per cent decreasing to 1.69 per cent in 2012 (World Bank, 2015) (World Bank, 2016).

Table 3: Libya's progress towards achieving SDG7 – Ensure access to affordable, reliable, sustainable and modern energy for all

Target	Indicators Year			Year			
		1990	2000	2010	2012	2000- 2010	2011- 2015
7.1 By 2030, ensure universal access to affordable, reliable and modern energy services	7.1.1 Per cent of population with access to electricity	97	100	100	100		
	7.1.2 Per cent of population with primary reliance on non-solid fuels	90	99	100	99.99		
7.2 By 2030, increase substantially the share of renewable energy in the global energy mix	7.2.1 Renewable energy share in the total final energy consumption	3.1	2.1	2.1	1.7	2.26	1.69
7.3 By 2030, Double the rate of improvement of energy efficiency	7.3.1 GDP per unit of energy use (constant 2011 PPP \$ per kg of oil equivalent)			11.2	13.3 (2011)		
	Level of primary energy intensity(MJ/\$2005 PPP)			4.7	5.1		

Sources: (World Bank, 2015); (World Bank, 2016)

Figure 4: SDG indicators

Percentage of population with access to electricity	Access to non-solid fuel (% of population)	GDP per unit of energy use (PPP \$ per kg of oil equivalent) 2013	Renewable energy consumption (% of total final energy consumption), 2006-2011, 2012
100%	99.99%		1.69%
		7.45	



Table 4: Libya's institutional and legal framework

Basic Elements	Response
Presence of an Enabling Institutional Framework for sustainable energy development and services (Max 5 institutions) most critical ones	 Ministry of Electricity and Renewable Energy Energy Council Atomic Authority Solar Energy Research Centre management, Renewable Energy Authority of Libya (REAOL) 2007 Centre for Solar Energy Studies (CSES)
Presence of a Functional Energy Regulator	None
Ownership of sectoral resources and markets (Electricity/power market; liquid fuels and gas market)	State-owned General Electricity Company of Libya (GECOL)
Level of participation in regional energy infrastructure (Power Pools) and institutional arrangements	Comite Maghrebin De L'electricite (COMELEC) Power Pool
Environment for Private Sector Participation	
Whether the Power Utility(ies) is/are vertically integrated or there is unbundling (list the Companies)	
Where oil and gas production exists, whether upstream services and operations are privatized or state-owned, or a mixture (extent) e.g., licensed private exploration and development companies)	National Oil Corporation (NOC)
Extent to which Downstream services and operations are privatized or state-owned, or a mixture (extent)	
Presence of Functional (Feed in Tariffs) FIT systems	
Presence Functional IPPs and their contribution	
Legal, Policy and Strategy Frameworks	
Current enabling policies (including: RE; EE; private sector participation; & PPPs facilitation) (list 5 max) most critical ones	Renewable energy roadmap to 2030National Energy Efficiency Action Plan (NEEAP)
Current enabling laws/pieces of legislation (including: RE; EE; private sector participation; & PPPs facilitation) – including electricity/grid codes & oil codes (5 max or yes/no) most critical ones	 Prime Ministerial Decision of 8 September 2009 establishing Energy Council Draft Electricity Bill
	This table was compiled with material from (REFEP 2012

This table was compiled with material from (REEEP, 2012)

Intended Nationally Determined Contributions (INDC) within the framework of the Paris climate Agreement

The country has not defined its energy-related Intended Nationally Determined Contributions (INDC).

Institutional and Legal Framework

The Energy Council is in charge of the energy sector; and there is also a Ministry of Electricity and Renewable Energy which regulates and controls the electricity sector. The vertically structured General Electricity Company of Libya (GECOL) is in charge of generation, transmission and distribution of electricity; and it also works closely with the Renewable Energy Authority of Libya (REAOL). However, coordination between the two is weak (MOF, 2014). On a regional level, the country is a member of Comite Maghrebin De L'electricite (COMELEC) Power Pool. The legal framework is provided by the Draft Electricity Bill (Table 4).

