





UNITED NATIONS ENVIRONMENT PROGRAMME MEDITERRANEAN ACTION PLAN

4 March 2019 Original: English

Joint Meeting of the Ecosystem Approach Correspondence Group on Marine Litter Monitoring and ENI SEIS II Assessment of Horizon 2020/National Action Plans of Waste Indicators

Podgorica, Montenegro, 4-5 April 2019

Agenda item 3: State of Play of IMAP Implementation related to Marine Litter (EO10) and its further development

Defining the Most Representative Species for IMAP Candidate Indicator 24

The Meeting has been organized in collaboration with the European Union funded Project ENI SEIS II South Implementation of the Shared Environmental Information System (SEIS) principles and practices in the ENP South region – SEIS Support Mechanism

For environmental and economic reasons, this document is printed in a limited number. Delegates are kindly requested to bring their copies to meetings and not to request additional copies.

Note by the Secretariat

The Regional Plan on Marine Litter Management in the Mediterranean, adopted by the Contracting Parties to the Barcelona Convention during their 18th Meeting in Istanbul in 2013 (Decision IG.21/7) entered into force in 2014; it envisages a series of prevention and reduction measures, including a specific work plan and implementation timetable. Its overall aim is to anticipate and reduce the effects of litter on the coasts and in the marine environment in the Mediterranean.

Based on the Midterm Strategy and the Programme of Work 2016-2017 adopted by Decisions IG/22.2 and IG22/17 of the 19th Meeting of the Contracting Parties to the Barcelona Convention (CoP 19), the UN Environment/Mediterranean Action Plan - Barcelona Convention Secretariat is implementing the EU-funded Marine Litter MED project.

The Specially Protected Areas Regional Activity Center (SPA/RAC), as partner to the Marine Litter MED Project, is implementing a number of activities foreseen in the Project to support the implementation of the Regional Plan on Marine Litter Management in the Mediterranean as well as the Integrated Monitoring and Assessment Programme and related Assessment Criteria (IMAP) and its 10th Ecological Objective (EO10) on Marine Litter. EO 10 is elaborated into two Common Indicators and a single Candidate Indicator. EO10 Candidate Indicator 24 is referring to the "Trends in the amount of litter ingested by or entangling marine organisms focusing on selected mammals, marine birds, and marine turtles."

With the aim to improve knowledge of the impact of marine litter on marine fauna and also to facilitate the development of the IMAP Candidate Indicator 24, SPA/RAC elaborated, based on regional consultation, the report on the most representative species for the IMAP Candidate Indicator 24 (UNEP/MED WG.464/5) (deliverable 1, 4.14 of the Marine Litter MED Project). The study identifies and suggests the most pertinent and representative species in the Mediterranean to assess the amount of marine litter ingested by marine species and to measure the rates of entanglement/strangling for marine species. The study concludes that all Mediterranean marine mammals (permanent population or occasionally observed) and marine turtles have been reported to either ingest or get entangled in marine litter. Seabird species are also affected by entanglement or ingestion of marine litter.

This report is presented to the Ecosystem Approach Correspondence Group on Monitoring (CorMon) Marine Litter for the consideration of the meeting participants, as well as to receive comments and feedback with regards to which direction the IMAP Candidate Indicator 24 should be developed and further progressed at regional level.





DEFINING THE MOST REPRESENTATIVE SPECIES FOR IMAP CANDIDATE INDICATOR 24



Legal notice: The designations employed and the presentation of the material in this document do not imply the expression of any opinion whatsoever on the part of the Specially Protected Areas Regional Activity Centre (SPA/RAC) and UN Environment/Mediterranean Action Plan (MAP) concerning the legal status of any State, Territory, city or area, or of its authorities, or concerning the delimitation of their frontiers or boundaries.

Copyright: All property rights of texts and content of different types of this publication belong to SPA/RAC. Reproduction of these texts and contents, in whole or in part, and in any form, is prohibited without prior written permission from SPA/RAC, except for educational and other non-commercial purposes, provided that the source is fully acknowledged.

© 2018 - United Nations Environment Programme Mediterranean Action Plan Specially Protected Areas Regional Activity Centre (SPA/RAC) Boulevard du Leader Yasser Arafat B.P. 337

> 1080 Tunis Cedex - Tunisia. E-mail : car-asp@spa-rac.org

For bibliographic purposes, this document may be cited as:

UNEP/MAP SPA/RAC, 2018. Defining the most representative species for IMAP Candidate Indicator 24. By Fr. Galgani. Ed. SPA/RAC, Tunis: 37 pp + Annexes.

Layout:

Zine el Abidine MAHJOUB, www.zinetoon.com.

Cover photo credit:

Rich CAREY

The present report has been prepared in the framework of the Marine litter MED project financed by the European Union.



For more information: www.unepmap.org www.spa-rac.org

DEFINING THE MOST REPRESENTATIVE SPECIES FOR IMAP CANDIDATE INDICATOR 24

Study required by SPA/RAC in the framework of the Marine litter MED project financed by the European Union:

Specially Protected Areas Regional Activity Centre (SPA/RAC) Boulevard du Leader Yasser Arafat B.P. 337 1080 Tunis Cedex - Tunisia.

E-mail: car-asp@spa-rac.org

In charge of the study:

Lobna Ben Nakhla, Programme Officer – Species Conservation, SPA/RAC

Christos Loakeimidis, Marine Litter MED Project Expert, Mediterranean Pollution Assessment and Control Programme (MED POL)

Scientific responsible of the study:

The original version of this study was prepared by the Specially Protected Areas Regional Activity Centre (SPA/RAC) by François GALGANI, SPA/RAC consultant.

TABLE OF CONTENTS

ANALYTICAL SUMMARY	5
1. INTRODUCTION AND GENERAL CONTEXT	6
2. MARINE LITTER IN THE MEDITERRANEAN	6
3. INGESTION OF LITTER	6
3.1. STATE OF THE ART	7
3.2. BIO-INDICATOR SPECIES OF INGESTION OF MARINE LITTER	8
MARINE MAMMALS	9
BIRDS	9
MARINE TURTLES	10
FISHES	11
INVERTEBRATES	12
3.3. MONITORING THE INGESTION OF MARINE LITTER BY MARINE ORGANISMS	13
BIOLOGICAL CONSTRAINTS	13
METHODOLOGICAL CONSTRAINTS	15
ENVIRONMENTAL CONSTRAINTS	15
LOGISTIC CONSTRAINTS	16
CONSERVATION AND REGULATORY CONSTRAINTS	19
3.4. SELECTING APPROACHES AND SPECIES FOR MONITORING INGESTION	20
4. ENTANGLEMENT, STRANGLING	20
4.1. STATE OF THE ART	21
4.2. MONITORING THE ENTANGLEMENT/STRANGLING OF MARINE ORGANISMS BY MARINE LITTER	33
BIOLOGICAL ASPECTS	34
METHODOLOGICAL ASPECTS	37
ENVIRONMENTAL ASPECTS	51
LOGISTIC ASPECTS	51
5. OTHER IMPACTS	60
6. CONCLUSIONS, RECOMMANDATIONS AND PROSPECTS	62
7. BIBLIOGRAPHY	67
ANNEY	67



ANALYTICAL SUMMARY

In the Mediterranean, marine litter pose a critical problem because of its great quantity and effects on marine fauna. To deal with this problem, the UN Environment/ Mediterranean Action Plan - Barcelona Convention adopted the first ever legally binding Regional Plan on Marine Litter Management in the Mediterranean (Decision IG.21/7¹). The Regional Plan on Marine Litter, adopted by the Contracting Parties to the Barcelona Convention during their 18th Meeting in Istanbul in 2013, entered into force in 2014; envisages a series of prevention and reduction measures, including a specific work plan and implementation timetable. Its overall scope is to anticipate and reduce the effects of litter on the coasts and in the marine environment in the Mediterranean.

One of the steps identified in the Regional Plan on Marine Litter was linked to the implementation of the Integrated Monitoring and Assessment Programme of the Mediterranean Sea and Coasts and Related Assessment Criteria (IMAP) and its 10th Ecological Objective (EO10) i.e. Marine Litter, partly based on the Candidate Indicator 24 "Trends in the amount of litter ingested by or entangling marine organisms focusing on selected mammals, marine birds, and marine turtles".

This study's main aim is to improve knowledge of the impact of marine litter on marine fauna and also to assess the IMAP Candidate Indicator 24. This particularly involves continuing the work of selecting the most representative species to be used for the development and assessment of the IMAP Candidate Indicator 24 (deliverable 1, 4.14 of the Marine Litter MED Project).

The main results of the study can be summarized as follows:

- Marine litter affects various compartments of the marine environment and monitoring its impacts on marine organisms is of growing importance.
- Whatever temporal and spatial scale is considered, marine litter (mainly plastics) interact with a vast range of marine species. The different types of impact of marine litter on these organisms can be classified according to the modes of action such as entanglement, ingestion and transportation of species that may be colonized on them.
- Until now, no monitoring has been implemented to assess the impact of marine litter on marine organisms in the Mediterranean; but we have good scientific and technical basis to start doing so.
- On the basis of the available information, the approach that uses monitoring of the ingestion of

marine litter by marine turtles is consistent and compatible with the whole set of the identified biological, methodological, environmental, logistic and ethical constraints. The target species for the IMAP Candidate Indicator 24 and also for monitoring at basin scale are the marine turtles species, which are most commonly found in the Mediterranean, i.e. Caretta caretta. Caretta caretta has a wide distribution throughout the Mediterranean Sea and a great deal of information is already available. The potential for developing a monitoring network corresponds to the needs expressed by the Contracting Parties to the Barcelona Convention.

- The use of cetaceans as indicator species can only be considered on an opportunistic basis, and at the initiative of each Contracting Party that has preexisting stranding monitoring networks.
- Although protocols for monitoring the ingestion of marine litter by seabirds have been used for a long time in other marine regions, work is still required to identify the most representative species for developing a monitoring programme on the impact of marine litter on seabirds in the Mediterranean. A pilot monitoring programme of marine litter in cormorants' nests is recommended, at the initiative of the Contracting Parties to the Barcelona Convention.
- Monitoring the ingestion of micro-plastics by fishes or invertebrates presents a strong potential for developing a monitoring programme on the ingestion of marine litter by marine organisms in the Mediterranean. Supplementary work is however necessary to complete a rigorous protocol which eliminates any risk of contamination of the samples examined and thus of false positives due, for example, to the presence of natural fibres. For these pilot studies or for more in-depth research work, priority should be given to common fish species with a wide distribution and easily fished fish species, which are sensitive to micro particles. The selection of nekto-benthic fishes, already identified as being the most affected (i.e. Boops boops), of important commercial interest (i.e. Mullus sp.), or of farmed molluscs such as the mussel Mytilus edulis, could facilitate the monitoring approach.
- Concerning the entrapment/entanglement of marine species, observations have so far been poorly described, which restricts the development of corresponding monitoring networks. Carrying out coordinated pilot experiments based on a strategy of improved data collection, seems to be the most suitable preliminary step before envisaging developing regional

https://wedocs.unep.org/bitstream/handle/20.500.11822/6012/13ig21_09_annex2_21_07_eng pdf?sequence=1&isAllowed=y

monitoring. Work should focus on the prevalence of entrapment/entanglement of Mediterranean species, the identification and mapping of risk areas (presence of active or ghost fishing gear, distribution of susceptible species, probability of encounters between susceptible species and marine litter, etc.), and the rationalization of observation procedures on the basis of existing arrangements (stranding networks, Marine Protected Areasobservation

networks, opportunistic analyses of diving using submersibles or ROVs/Remotely Operated Vehicles).

All the recommended approaches should permit:

- i) acquiring of better information to support the implementation of reduction measures, and
- ii) defining of a Regional Plan-friendly monitoring strategy.

1. INTRODUCTION AND GENERAL CONTEXT

In order to implement the UN Environment / Mediterranean Action Plan, Regional Plan on Marine Litter Management in the Mediterranean and achieve the Good Environmental Status (GES) for the Mediterranean Sea, the EU-funded Marine Litter MED Project aims to support the Contracting Parties to the Barcelona Convention in the South-Eastern Mediterranean (i.e. Algeria, Egypt, Israel, Lebanon, Libya, Morocco and Tunisia), by stressing the five most common marine litter measures suggested by the updated National Action Plans (NAPs).

One of the measures identified is linked to the implementation of the Integrated Monitoring and Assessment Programme of the Mediterranean Sea and Coasts and Related Assessment Criteria (IMAP), Ecological Objective 10 i.e. Marine litter and particularly related to the Candidate Indicator 24 "Trends in the amount of litter ingested by or entangling marine organisms focusing on selected mammals, marine birds and marine turtles".

The main objective of this component of the Marine Litter MED Project is to improve knowledge and assessment for the IMAP Candidate Indicator 24; in particular to continue the work related to the selection of the most representative species so as to develop a monitoring strategy that is best suited to the Mediterranean context.

In this context, the implementation of the Marine Litter MED project will focus on:

 Defining the most representative species for the IMAP Candidate Indicator 24 (deliverable 1, 4.14 of the Marine Litter MED Project);

- Defining a specific protocol and enhancing monitoring capacities, particularly for marine turtles, to ensure that methods and data collection dovetail;
- iii. Assessing the available data to suggest thresholds and targets of the Good Environmental Status (GES) for the IMAP Candidate Indicator 24;
- iv. Crafting an operational monitoring strategy for the IMAP Candidate Indicator 24; and
- Setting up a Mediterranean network for the IMAP Candidate Indicator 24 to support the exchange of best practices.

The approach also takes into consideration the existence of ongoing scientific projects such as the University of Sienna's Plastic Buster Project on marine litter on a Mediterranean scale, and the INDICIT European research project (DG ENV 2017-2018), coordinated by the CNRS in France to support the harmonizing of marine litter impact monitoring in the Mediterranean.

In this context, this report aims at identifying and suggesting the most pertinent and representative species in the Mediterranean to assess the amount of marine litter ingested by marine species and to measure the rates of entanglement/strangling for marine species. It will support the identification of the candidate indicators to develop the IMAP Candidate Indicator 24.

2. MARINE LITTER IN THE MEDITERRANEAN

Litter is composed of objects and fragments of objects made or used by man, thrown away or deliberately abandoned at sea or on coasts, or litter brought down by larger or smaller rivers, water treatment plants, storms or wind. Their impact is usually chronic and linked to their persistent nature (Gregory, 2009). The most recent work (Gall and Thompson, 2015) shows about 700 species of invertebrates, fishes, birds, marine turtles and cetaceans that have been impacted, mainly by entrapment/entanglement and by ingestion.

Because of the diversity and complexity of sources and the means by which litter is brought down to the sea, the problem is hard to handle. Moreover, the Mediterranean context is special: a large human population in the coastal area, vast daily addition of plastic litter to the sea estimated at over 700 tonnes a day (UNEP/MAP, 2015), small exchange of water with the Atlantic and limited escape of litter through the Strait of Gibraltar, intense maritime traffic (about 30 % of world shipping traffic) and, lastly, insufficient infrastructure to process the waste. The consequence of these peculiarities is that the Mediterranean has one of the highest rates of density of marine litter in the world (Table 1), that can attain over 100,000 items per square kilometer of seafloor (UNEP/MAP, 2015a), and over 64 million particles per square kilometer in the case of floating micro-plastics (Van der Hal, 2017).

Table 1: Summary of the abundance of marine litter in the Mediterranean

	MIN	MAX	NUMBER OF STUDIES	LOCATION	REFERENCES
Beaches	30/km	36000/km	13	Western, eastern and central basin, Adriatic Sea	UNEP/MAP, 2015a; Martinez et al. 2009
Floating litter	1,98/km²	45/km²	10	Throughout the basin	UNEP/MAP, 2015a
Seafloor litter	24/km²	120000/km ²	37	Western, eastern and central basin, Adriatic Sea	loakeimidis et al., 2014; Angiolillo et al., 2015
Floating micro-plastic (average per study)	115000/km ²	1518 340/km²*	9	Throughout the basin	UNEP/MAP, 2015a, Van den Hal <i>et al</i> . 2017
Micro-plastic on beaches	10/m²	920/m²	3	Spain, Greece and France	UNEP/MAP, 2015a

Source UNEP/MAP, 2015, updated

*Maximum per sample at 64,800,000 particles per sq.km in the eastern Mediterranean

Water circulation is the main driver for marine litter distribution in the Mediterranean. However, the role of currents can be very complex intervening also on the distribution of species that may be affected by marine litter. The main patterns of aggregation observed are characterized by areas with a high density of marine litter, that is starting to be fairly well described, as well as the phenomena of strandings, surface transport or accumulation of litter at sea (Mansui *et al.*, 2014; Pham *et al.*, 2014).

Marine litter in the Mediterranean can have a great variety of shapes, colours and material composition. Besides the cigarette butts found on beaches, the most common marine litter items in the Mediterranean are plastic bags, bottles and caps, food packaging and to a lesser extent metal beverage cans and glass bottles. The objects found indicate a predominance of land-origin waste resulting mainly from leisure/tourist

activities (ARCADIS, 2014) and increase markedly during and after the tourist season. However, out at sea and on the seafloor, certain parts of the Mediterranean are more affected by fisheries-related marine litter, constituting a major risk of entrapment/entanglement for marine fauna.

Marine litter can persist for long periods of time in the marine environment due to the slow decomposition rate, based on processes of abrasion (mechanical), heat, chemical and biological photo-degradation that can slow down at sea when in the dark, and where there are low levels of oxygen. Until now, there is little data available on the degradation and standard tests are still necessary. One of the more common phenomena for degradation is fragmentation, leading to the presence of micro-plastics (smaller than 5 mm), even potentially of nano-plastics less than a micron in size. Little is known about the impacts of small plastic particles on

marine organisms, and the rate of entanglement of marine species in these particles seems small; however, their ingestion could be the source of more substantial effects that should be taken into consideration when monitoring. So far, there is a lack of validated research methodologies and data to assess their concentration levels and the real environmental impacts, particularly related to the smaller litter particles.

Fishing gear (gillnets, trammel nets, ghost nets, pots and traps) when damaged or worn out may be thrown away or abandoned by fishermen, or broken and dispersed by storms. Some of this fishing gear may continue to catch and kill marine organisms (fishes and crustaceans, of commercial value or not, birds, mammals and marine turtles) for months, even years, until they totally degrade (UNEP/MAP, 2015b). The results of a recent regional survey carried out in 12 non-European Mediterranean countries by UN Environment/ MAP and its MEDPOL programme (UNEP/MAP, 2015b) indicate that abandoned ghost nets and fishing gear are considered as a problem by 71% of fishermen, skippers and sailors, who are also aware of the environmental harm and specific impacts they cause. Although the rates of gear loss are low, the risk of impact still remains significant, with gillnet fishing being very common throughout the Mediterranean basin with over 20,000 boats involved in this kind of fishing¹.

Marine litter affects marine organisms at different levels of biological organisation, via entrapment/entanglement, ingestion, contamination, acting as a vector of species and by harming assemblages of different species (Werner et al., 2017). The study of these impacts should consider the different trophic levels. A summary of the literature

published between 1986 and 2014 on the interactions between plastic litter and marine organisms shows that 134 species from different taxa can be affected (Deudero and Alomar, 2015). In the context of monitoring, only a few species are of interest, particularly those that are of special concern for biological reasons. Thus, marine turtles' inability to distinguish gelatinous prey from certain transparent plastic packaging, the fact that some birds can accumulate litter in the gizzard, the presence of certain species (plankton, fishes) in the upper layers of the water where micro-plastics proliferate, the high rates of filtration in species like filtering cetaceans and molluscs, or the diet of other detritus-eating species means that they ingest micro-plastic present in the sediment, so that these biological features deserve special attention when selecting target species for monitoring. Similarly, the information gathered can be of interest in the field of health, such as the ingestion of micro-plastics by commercially important species consumed by humans. In the case of entanglement, species with a vulnerable conservation status, at risk of extinction, or scarcity should also be considered with attention because of their heritage interest.

So far, over 80 studies have dealt with interactions between marine organisms and marine litter (mainly plastics) in the Mediterranean basin (reviewed in Deudero & Alomar, in CIESM, 2014; Galgani et al., 2014; Deudero and Alomar, 2015; UNEP/MAP, 2015). These studies cover a wide range of depths (0 to 850 meters down), an extended timescale (1986-2017), and identify a vast range of species affected by marine litter from invertebrates (polychaeta, ascidians, bryozoa, sponges, etc.) to fishes, reptiles and cetaceans. The effects identified in these studies concern entanglement, ingestion, and to a lesser extent colonization by and transporting of species.

¹ http://firms.fao.org/firms/fishery/761/en



3. INGESTION OF LITTER

3.1 STATE OF THE ART

It has been estimated that over 62 million marine litter items are floating around the Mediterranean (Suaria and Aliani, 2014) and can affect marine organisms through indirect effects on their health, particularly after ingestion. Moreover, certain species can also ingest marine litter directly from the seafloor where they feed. Above and beyond the direct impact on survival, the ingestion of marine litter provokes sub-lethal effects linked, for example, to the proportional dwindling of natural food within the stomach, or to the ingestion of toxic substances absorbed on or directly freed by the litter when this is made of plastic (Gregory, 2009). These substances can act as endocrine disrupters and thus affect the development and state of health of individuals (Teuten et al., 2009). Over 180 marine species have been listed for ingesting plastic litter, among them different species of seabirds (Van Franeker et al., 2011), fishes (Boerger et al., 2010), marine mammals (De Stefanis et al., 2013), and many invertebrate species including plankton species (Cole et al., 2013; UNEP, 2016b). It has also been remarked that all the species of Mediterranean marine turtles, listed as vulnerable or even endangered worldwide (IUCN), ingest marine litter. Except in the case of occlusions (marine turtles, mammals etc.) or storing by some species (Procellariforms), particles that cannot be digested are usually excreted in the faecal matter by all sorts of organisms. The most serious direct effects of ingestion of marine litter are occlusion of the digestive tract and internal lesions from sharp objects that can result in death (Katsanevakis, 2008).

The sub-lethal effects caused by the ingestion of marine litter can affect not only individuals but also populations in the long term. When a large amount of marine litter occupies the stomach of an organism like a marine turtle, the sensation of satiety is distorted and the appetite declines. The nutritive elements, diluted in a mass almost exclusively made up of artificial matter, are not sufficient for the organism to develop and continue its vital functions. Several harmful consequences of this state of malnutrition may follow: a drop in the growth rate for juveniles, lower reproductive performance for adults, a state of weakness making the individual less mobile and more vulnerable to predators, and thus a lower survival rate at both individual and population levels (McCauley and Bjorndal, 1999). These sub-lethal effects of marine litter and their impacts on the populations must be better understood as well as the effects of micro-plastics (GESAMP, 2015), the absorption of great amounts of which could also have effects on energy reserves, feeding behaviour, movement, growth and reproduction (GESAMP, 2015; Sussarellu *et al.*, 2015).

Depending on their feeding behaviour and strategy, the modalities and consequences of the absorption of marine litter by predator marine organisms, planktoneaters, filterers, detritus-eaters etc. are variable. Food chains can be long or very short, as in the case of plankton-eating filtering cetaceans, which, when they absorb large amounts of water, also filter many microplastics (Fossi et al., 2014). The organisms' marine litter excreting capacity has been documented by several studies recently carried out in situ in rescue centers (turtles) or in laboratories (Cole, 2013; Camedda et al., 2013; Van Cauwenberghe et al., 2013; Darmon et al., 2014). The results of these works show that the average duration of retention of marine litter in the digestive tract varies, depending on the species, from several hours (for plankton) to several days (for filtering molluscs) and several weeks or months (for marine turtles). For turtles, the duration of retention depends on many factors (temperature of the environment, state of health, type of food, characteristics of the litter) and some types of marine litter can be excreted whereas other marine litter items will remain longer in the digestive tract. For mussels, it has been possible to measure the retention rate, which is about 0.013% (Van Cauwenberghe, 2013). These bits of information encourage us to think that the risk of marine litter being transferred within a food chain is less high than had been feared, due to the direct excretion capacity of marine litter ingested by marine organisms, and to the excretion at every trophic level of the marine litter ingested by predators. In the light of the present data, the accumulation of marine litter at the end of the food chain does not appear probable; so far, in any case, it has not been demonstrated. When ingested marine litter is monitored, the interpretation of the data must bear in mind the potential distance travelled by an individual during the digestive transit in order to avoid any error as to the geographical origin of the marine litter. The issue of trophic transfer does however remain for the smallest particles, some nanometers or hundreds of nanometers in size (nano-plastics). Indeed, if these particles exist at sea, it is possible that their minute size allows them to traverse the intestinal wall and be present in the tissues of the organisms that ingested them.

3.2. BIO-INDICATOR SPECIES OF INGESTION OF MARINE LITTER

Marine mammals

The ingestion of litter by a wide range of species of whales and dolphins is known (De Stephanis et al., 2013; Jacobsen et al., 2010; NOAA, 2014). The published work concerns dead, stranded or accidentally caught animals. A recent analysis of data of strandings in the Atlantic (Pibot et al., 2012) on several thousand individuals (whales, dolphins) shows generally low rates of incidence of the order of one per cent. In some cases, these were animals that accidentally ingested marine litter when feeding on marine beds, such as, for example, the sperm whale Physeter macrocephalus. In the Mediterranean, a young sperm whale was found dead in 2011 off the Greek island of Mykonos with 100 plastic items in its stomach, and in March 2014 the autopsy of a sperm whale stranded in the south of Spain showed that it had ingested 59 bits of plastic. Usually, the diagnosis of the cause of death is difficult, and the ingestion of marine litter has only rarely been formally identified as the cause of death.

Work on the humpback whales Megaptera novaeangliae, rare in the Mediterranean, have shown in the digestive tract the presence of polyethylene, polypropylene, polychlorovinyl, polyethylene terephthalate (PET) and nylon of size varying from 1 mm to 17 cm (Besseling et al., 2015). The big marine organisms that live in the Mediterranean and are relatively abundant, like the baleen whales, also feed by filtering. Due to the vast amounts of water filtered with every mouthful (about 70,000 litres of water for the fin whale Balaenoptera physalus), these organisms could be exposed to risks caused by the ingestion and degradation of micro-plastics. Indeed, this is what is suggested by the presence of plastic additives (e.g. phthalates) in the tissues of stranded animals and in skin samples taken by biopsy from animals at sea (Fossi et al., 2012).

Despite these observations, it seems difficult to integrate marine mammals as indicator species for pollution by marine macro-litter as part of a regional scale monitoring. Monitoring the ingestion of marine litter by cetaceans is difficult because of the small number and heterogeneous distribution of the stranded animals, as well as the logistic difficulties linked to the size of some species. In the case of seals, the Mediterranean populations are extremely localized and very scarce, which restricts the potential for monitoring these species and acquiring sufficient data for regional long-term monitoring.

Birds

Birds are the species most studied as regards ingestion of marine litter. In some regions, over 50 % of the species ingest marine litter (NOAA, 2014). Some species are abundant and present high rates of ingestion, which makes them interesting a priori candidates to be indicators for

monitoring. There do however exist a great diversity of behaviours and the choice of suitable indicator species integrates many criteria. The most important of these criteria are the geographical distribution of these species and their mobility. It is important to take this feature into account since their sometimes migratory movements can limit the significance of the data measured. The Procellaria (albatrosses, fulmars, puffins) have a special habit of keeping part of the ingested marine litter in their gizzards and are probably more affected by marine litter due to obstructions and ulcerations that can follow prolonged retention of these foreign elements (NOAA, 2014; Van Franeker et al., 2011). These species mainly feed out at sea, on the surface, and constitute good indicators since they more significantly reflect the state of pollution of the sea than those that also feed on land (e.g. gulls). The marine litter ingested by seabirds are micro-plastics, also meso-plastics (of between 5 and 25 mm in size). Although seemingly the ingestion of marine litter by birds may not be a problem for managers, work has however shown that the amounts ingested can be high in proportion to the bird's size (about 0.6 g per bird weighing on average 1 kilo in the case of the Fulmarus glacialis fulmars of the North Sea) (Van Franeker et al., 2011), and the physiological state of these birds is weakened.

In the Mediterranean, work has unfortunately been restricted to some rare studies. Except for a video observation of the ingestion of plastics in the Aegean Sea by a falcon (Falco eleonorae, Steen et al., 2016), a single study has gone into the ingestion of plastics by seabirds in this region (Codina et al., 2013). The results of the work done on 171 individuals of 9 species of bird accidentally caught by long lines in the western Mediterranean between 2003 and 2010 show very significant differences in the rates of ingestion, without any difference in the features of the plastic ingested or between the sexes. The puffins Calonectris diomedea, Puffinus yelkouan and Puffinus mauretanicus have the highest rate of marine litter ingestion (70-94 % of individuals depending on the species) and the greatest number of tiny particles of plastic per affected bird. Yet these species have a restricted distribution in the Mediterranean. The other species, like Audouin's gull and the yellow legged gull (Ichthyaetus audouinii, Larus michahellis), skuas (Catharacta skua), and northern gannets (Morus bassanus) are less affected (10-33 %). The kittiwake (Rissa tridactylus), with an ingestion rate of nearly 50 %, represents a locally interesting target species but its distribution in the Mediterranean remains fairly restricted.

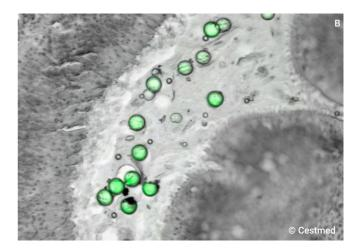
Marine turtles

All the species of marine turtle have been found to ingest marine litter; plastic constitutes the main type of litter ingested (NOAA, 2014). According to Norton (2005), turtles' long-life expectancy and late sexual maturity (25-35 years for loggerheads) mean that these

animals are extremely vulnerable to human impacts. In the Mediterranean, the loggerhead turtle (*Caretta caretta*) is the most abundant of marine chelonians (Casale and Margaritoulis, 2010). Among the marine litter ingested by the species are plastic bags that it mistakes for jellyfish and other transparent gelatinous prey when feeding in neritic habitats and out at sea. The loggerhead is very sensitive to marine litter and one of the most studied species of marine turtle in the Mediterranean. Although the species is able to ingest all sorts of marine litter (Figure 1), plastic objects are more often ingested (Lazar and Graçan, 2011; Campani

et al., 2013; Camedda et al., 2014; Darmon et al., 2016). In France, the autopsies of loggerheads having ingested marine litter, Darmon et al. (2016) showed that in 80 % of cases the marine litter was mainly consisting of plastics, and less than 2 % of ingested marine litter was paper, metal or glass. No difference is observed between the marine litter found in stranded marine turtles when autopsied and that excreted by animals kept in rescue centers (Camedda et al., 2014), as an analysis showed homogeneity as regards total abundance, weight and composition of the marine litter whether the animals were living or dead.







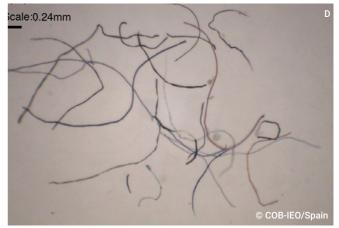


Figure 1: Marine litter ingested by Mediterranean marine organisms.

- (A) Marine litter excreted by a turtle in a rescuecenter in the French Mediterranean (species *Caretta caretta*, rescue center CESTMed,).
 (B) Micro-plastics highlighted by fluorescence during an experimental study of the (in vitro) transit of micro-plastics in the digestive gland of an oyster (*Crassostrea gigas*).
 - (C) Marine litter ingested by a North Sea northern fulmar (Fulmaris glacialis).
 - (D) Fibres ingested by an individual of the fish species *Boops boops* sampled in the Balearic Islands.

The effects of the presence of marine litter in the digestive tract may be direct or indirect, in the shorter or longer term.

Fragments of plastic and other human-origin material can be directly responsible for the death of marine turtles through the occlusion of the digestive tract or through lesions in the digestive mucous membrane (UNEP/ MAP, 2015a) when the volume and nature of the marine litter are such as to block all transit and/or perforate the digestive wall. In the long term, as described in Paragraph 3.1, the presence of marine litter ingested by turtles can have a certain number of consequences for their health. i.e. growth, capacity to move about, and this can have repercussions on their migratory aptitude and chances of escaping from predators, and lastly on reproduction. Teuten et al. (2009) estimate that the long period of retention of plastic marine litter in the digestive tract can provoke the liberation of toxic chemical substances (e.g. phthalates, PCBs) that can act as endocrine disrupters and thus compromise the health of individuals and their various endocrine functions. Thus, we can grasp to what extent the ingestion of marine litter can affect both individual survival and that of the populations of marine turtle, whose conservation state is already highly precarious due to other human-origin and natural threats.

Marine turtle species have ways of life that vary depending on the different phases of their development. So they can frequent different areas where they feed on epipelagic or benthic prey in areas that are oceanic and neritic. In the early phase of life, marine turtles are probably essentially inactive, and on the surface, but in the adult phase, depending on the species, they can exploit the seafloor and the water column to feed (Casale et al., 2012; Lazar and Graçan, 2012). It has been remarked that certain adult loggerheads were faithful to their neritic feeding areas that can be those where they were recruited in the juvenile phase (Casale et al., 2012); they are thus likely to ingest marine litter in different types of habitat over the course of their lives. Transition from the pelagic phase to the neritic phase happens in the Mediterranean when the curved length of the shell is about 40 cm (Darmon et al., 2014). Although some studies have reported that young oceanic turtles are more likely to ingest marine litter than big turtles, most of the results obtained in the Mediterranean have shown that the adult loggerheads had higher amounts of marine litter than the juveniles (Campani et al., 2013). Adult individuals are able to distinguish colours to find food, but adults and young alike ingest plastic matter 'taken' on the surface or subsurface of the sea. The loggerhead turtle Caretta caretta has a great tolerance for the ingestion of human-origin marine litter and the species is usually able to excrete these objects (Casale et al., 2012; Frick et al., 2009). Camedda et al. (2014) remarked that although marine turtles excreted human-origin litter in the faeces after over one month of hospitalisation, most of the litter was expelled in the first two weeks. Studies on the duration of transit of the substances in the gastrointestinal tract of loggerhead turtles have shown that the materials (like polyethylene spheres) are expelled in about ten days (review in Darmon et al., 2014). Consequently, the authors conclude that given the average distance covered in ten days by Caretta caretta, the marine litter excreted in pools during hospitalisation is likely to have been ingested at a distance of less than 120 km (Camedda et al. 2014).

The populations of marine turtles studied in the Mediterranean are more affected by the ingestion of marine litter than those in other parts of the world (review in Darmon et al., 2014). Table 2 shows the ingestion rates measured in marine turtles in various parts of the Mediterranean. For the autopsied marine turtles, the cases of ingestion of marine litter recorded from the Adriatic Sea (35.2 %) seem to be less frequent that in the western (79.7 % for Spain) and central (51.1 % for Lampedusa) Mediterranean. However, these figures may be biased underestimations, as the number of samples for some studies is relatively low, and, the analyses dating from several years back in in some of the areas, it is possible that the figures have changed since, and are higher (Table 2). In France, for example, a rise in the ingestion rate was observed over time; indeed, the analyses done as part of the DCSMM in 2016 revealed that the ingestion rates were rising compared to those done earlier (Table 2 and Darmon et al., 2014). Between 2003 and 2008, 35 % of autopsied turtles had marine litter in their digestive tract, whereas between 2013 and 2016 the figure for the rate of ingestion was 76 %.

Table 2: Rate of ingestion of marine litter by marine turtles (mainly Caretta caretta) in the Mediterranean

Zone	Date	Size (cm)	Nb dead	With Litter (%)	Nb* alive	With litter (%)	Total	With litter (%)	References
Sardinia	2008 - 2012	21 - 73	30	20	91	12	121	14,04	Camedda et al., 2013
Tuscany	2010 - 2011	29 - 73	31	71	_	-	31	71	Campani et al., 2013
Adriatic	2001 - 2004	25 - 79	54	35,2	_	-	54	35,2	Lazar & Graçan, 2011
Turkey	2001	-	_	-	_	_	65**	5	Kaska et <i>al</i> ., 2004
Spain	nd	34 - 69	54	79,6	-	_	54	79,6	Tomas <i>et al.</i> , 2012 in UNEP/MAP, 2015a
Lampedusa	2001 - 2005	25 - 80	47	51,5	33	44,7	79	48,1	Casale et al., 2008
Malta	1988	20 - 69	_	-	99	20,2	99	20,2	Grammentz, 1988, in UNEP/MAP, 2015a
France	2003 - 2008	nc	20	35	225	0,02	245	0,04	Claro & Hubert, 2011
France	2011 - 2012	nc	2	0	54	20,4	56	19,6	Dell [,] Amico & Gambaiani, 2012; UNEP/MAP, 2015a
France	2013 - 2016	25 - 65	23	75,6	36	41,7	59	54	Darmon & Miaud, 2016
Balearics	2002 - 2004	36 - 57	19	37,5	_	-	19	37,5	Revelles et al., 2007
Linosa	2006 - 2007	26,7 - 69	-	-	-	-	32	93,5	Botteon et al., 2012, in UNEP/MAP, 2015a
Italy/Spain	2001 - 2011	-	-	-	155	50	155	50	Casini et al., 2012, in UNEP/MAP, 2015a

UNEP/MAP 2015a, modified as per Darmon et al., 2014 nd=non determined; nc=non communicated *Observations and rescue centers; ** Both living and dead

Fishes

The ingestion of marine litter by fishes is less well described than for birds or marine turtles. Planktoneating fishes feed in areas where both prey and plastics are common. Boerger et al. (2010) have shown that the nature of the marine litter ingested by fishes corresponds in 35 % of cases to the marine litter present in their feeding areas. Furthermore, Carson et al. (2013) showed that predator fishes can also confuse marine litter with prey, especially if the objects are long and blue. Rates of ingestion can be over 50 % for individuals, and such rates are observed even in areas where there is not much marine litter, like the deeper parts of the Mediterranean (Anastasopoulou et al., 2013). In the case of micro-plastics, it seems that omnivorous species have higher rates of ingestion than herbivores or carnivores (Mizraji et al., 2017). Fishes however do seem to be more selective than turtles or plankton and rates of ingestion seem to be linked to feeding behaviours, the aggregation of marine litter and distribution constraints (currents, advection), although this must be confirmed. It also seems that the larger the size of the fish, the greater the selectivity of marine litter and the less passive or accidental the ingestion. Sharks are among the species of fish affected by litter. But only a low rate, under 0.5 % of 15,600 individuals of 14 species studied in the world ocean (Gregory, 2009), is found. The marine litter ingested is mainly fragments of plastic and objects from fisheries related activities.

In the Mediterranean, the impact of marine litter on fishes varies considerably depending on the ecological compartments they exploit. Rates of ingestion also vary depending on the species (Table 3).

Typically, Boops boops, the Myctophids, Schedophilus ovalis and Naucrates ductor are among the most affected species (Deudero and Alomar, 2014; Nadal et al., 2016). But the possibility of sampling these species is not homogeneous in the monitoring context. Recently, Teresa et al. (2015) showed that the Mediterranean bluefin tuna (Thunnus thynnus) and swordfish (Xyphias gladius) were also affected and ingested micro- (<5 mm) and meso-plastics (5 to 25 mm) as well as, in over 18 % of samples, bigger plastics (>25 mm). Similarly, sharks can ingest macro-litter (NOAA, 2014) and even micro-plastics in the case of basking sharks (Cetorhinus maximus) that feed by filtering (Fossi et al., 2014).

Table 3: Ingestion prevalence of macro and micro-litter in individuals of various fish species present in the Mediterranean according to studies published between 1998 and 2016.

SPECIES	HABITAT	PREVALENCE (%)	REFERENCES
Balistes carolinensis	nektobenthic	14	Deudero, 1998
Boops boops	nektobenthic	29	Deudero and Alomar, 2014
Cetorhinus maximus	pelagic	83	Fossi et al., 2014
Coryphaena hippurus	pelagic	6, 7	Deudero, 1998; Massuti, 1998
Etmopterus spinax	benthic	6, 8	Madurell, 2003; Anastasopoulou et al., 2013
Galeus melastomus	nektobenthic	3, 13	Madurell, 2003; Anastasopoulou et al., 2013
Helicolenus galepterus	nektobenthic	2	Madurell, 2003
Mullus sp. (Portugal)	nektobenthic	64-100	Neves et al., 2015
Myctophum punctatum	pelagic	100	Collignon et al., 2012
Naucrates ductor	pelagic	18	Deudero, 1998
Polyprion americanus	pelagic	55	Deudero, 1998
Pteroplatytrygon violacea	nektobenthic	50	Anastasopoulou et al., 2013
Sardina pilchardus	pelagic	0-19	Neves et al., 2015; Avio et al., 2015;
Schedophilus ovalis	pelagic	50	Deudero, 1998
Seriola dumerilii	pelagic	2	Deudero, 1998
Squalus blainville	pelagic	1	Deudero, 1998
Thunnus alalunga	pelagic	32,4	Romeo et al., 2015
Thunnus thynnus	pelagic	12,9	Romeo et al., 2015
Trachurus sp.	nektobenthic	1	Anastasopoulou et al., 2013
Xyphias gladius	pelagic	12,5	Romeo et al., 2015

A study, using a large sample of individuals, was done in the Atlantic on species of fishes that were also found in the Mediterranean (Neves et al., 2015). The results confirm the interest as indicator species of Boop boops (9 % of 32 individuals affected) and to a lesser extent Trachurus trachurus (7 % out of 44 individuals). Moreover, the species Scomber sp. (31 % of individuals affected), Scyliorhinus sp. (12 % out of 17 individuals affected) and Trigla lyra (19 % of individuals affected) had significant rates of ingestion, highlighting their potential as indicator with a view to monitoring. Among the widely sampled species, some, like the sardine (Sardina pilchardus) have highly variable ingestion rates.

More recently, Bella et al. (2016) measured the rates of ingestion of micro-plastics by demersal species in the Atlantic and the Mediterranean. Out of 212 individuals belonging to the three species *Scyliorhinus canicula* (spotted dog fish), *Merluccius merluccius* (hake) and *Mullus barbatus* (striped mullet) the prevalences are respectively 15.3 %, 16.7 %, and 18.8 %; the size of the micro-plastics ingested varied from 0.38 to 3.1 mm. These species, regularly used as bio-indicators, could be the subject of a data collection based on commercial and/or scientific fishing.

Work by Neves et al. (2015) shows a prevalence of marine litter ingestion of 64 to 100 % in the species of the genus *Mullus sp.* Similarly, work done in the laboratory shows that a species like *Dicentrarchus labrax* is likely to ingest marine litter (Peda et al., 2016), but no study has been done in situ on this species. Because of their commercial interest and their wide Mediterranean distribution, the two last species deserve more attention with a view to monitoring.

Invertebrates

Micro-plastics are ingested actively or passively. Fishes and certain invertebrates seem to actively ingest micro-plastics because they fail to distinguish them from plankton or food. Laboratory work (Cole et al., 2013) has shown that active catch was, however, rare for plankton organisms, for these in fact ingest particles of micro-plastic passively, as do filtering cetaceans.

Most of the impacts from marine litter on invertebrates have been demonstrated in the laboratory, sometimes with high doses that do not automatically correspond to concentrations found in the natural environment.

Various studies have highlighted marine litter ingestion for several taxa of benthic invertebrates like annelids (Arenicola), molluscs (Mytilidae, Ostreidae, Veneridae, Pectinidae), crustaceans and echinoderms (GESAMP, 2015; Wesch et al., 2016). The data is scarcer concerning high sea and surface species, but ingestion was also observed for jellyfish (Paradinas, 2016) and some crustaceans (copepods Calanideae, Euphausiaceae). Generally speaking, the sedentary species that feed

on detritus or filter food (Mytilus galloprovincialis, sea cucumbers, Talitrus saltator) are more exposed than others to the ingestion of marine litter. These present, therefore, a certain interest for a better grasp of the harm suffered by invertebrate species by ingesting marine litter. The high filtration rates can typically explain why we see high rates of ingestion of micro-plastics in these species. Thus, in the case of M. galloprovincialis, the amounts of micro-plastics ranging from 0.04 to 0.34 particles per individual have been observed in the Mediterranean (Van Cauwenberghe et al., 2015; Vandemeersh et al., 2015). Similarly, species of commercial interest like oysters or mussels are important because they enable us to measure rates of ingestion in farmed species and assess the risks for human consumption. In the laboratory, the size of the micro-particles ingested by molluscs is of the order of 80 µm, but it is much lower in the natural environment (Wesch et al., 2016). When the micro-particles are bits of polystyrene, a rise in energy expenditure can be seen (Van Cauwenberghe et al., 2015). For these species, and for copepods, it was also observed that in strong concentrations the ingested micro-particles affect fertility and feeding (Wegner et al., 2012; Cole, 2013; Sussarellu et al., 2015).

Sensitivity to the ingestion of micro-plastics is high in the case of scavengers that ingest a lot of sand particles (Graham and Thompson, 2009). The ingestion of micro-plastics was also demonstrated for different carnivores that are sometimes present in the Mediterranean, such as crabs (review by Wesch et al., 2016), the shrimp Crangon crangon (Cole et al., 2013; Devriese et al., 2015) and the langoustine Nephrops norvegicus (Murray and Cowie, 2011). Despite these studies suggesting a trophic transfer in the laboratory (Farrell and Nelson, 2013), this mechanism remains hypothetical in the natural environment.

3.3. MONITORING THE INGESTION OF MARINE LITTER BY MARINE ORGANISMS

Monitoring the ingestion of marine litter is a complex task, with ever more important stakes, partly because of the ever-growing quantity of waste at sea, and partly because recent results show that a large number of species is affected, including by micro-plastics.

Identifying interactions between marine litter and fauna depends to a great extent on data collection methods. Most of the data on fishes, turtles and cetaceans is provided by analyzing the digestive contents of stranded or accidentally caught individuals, but this reflects only a small part of the real interactions that may occur. The rate of interaction between marine organisms and marine litter and the impact on populations of marine species is hard to quantify. Generally speaking, in the literature, one finds percentages of animals that ingested marine litter compared to the number of specimens that could be autopsied, but still remains

an unknown proportion of dead marine animals that cannot be taken into account (death at sea, being eaten by predators, advanced state of decomposition of a carcass, etc.). Thus, there is an urgent need for new methods to be developed to assess, in an unbiased way, the death rates and the effects on the dynamics of populations of the affected species. The existing approaches and the setting up of monitoring networks are subject to a certain number of constraints that are biological, methodological, environmental, logistic and ethical.

Biological constraints

The choice of a good target or indicator species is a major element when developing a monitoring strategy. This choice depends on various factors that can be extremely constrictive:

a) The chosen species must have a wide distribution to enable a comparison to be made between sites on a large scale. In order to facilitate the interpretation of the monitoring results, a species with a wide Mediterranean distribution is thus necessary.

- b) The species must be sensitive to marine litter and ingest significant and sufficient amounts of it for measurements to be comparable. Low rates of ingestion and small amounts of ingested litter make sampling and counting difficult.
- c) Ingestion and impact mechanisms must be known. It is, for example, important to possess basic knowledge such as the duration of the intestinal transit, nature of ingested objects, etc., to enable a rational interpretation of the results and an optimization of protocols. Interpreting data collected only on individuals that are found dead or have been placed in a rescue center (turtles) can constitute a bias. Indeed, these turtles were stranded because of an acute or chronic pathology, linked or not to direct or indirect interaction with litter (disorders of the pica appetite in animals that have been suffering for a long time).

Table 4 sums up the main constraints recently identified with a view to a pertinent definition of the Good Environmental Status (GES) for marine turtles (Claro *et al.*, 2014).

Table 4: Pertinent biological constraints and parameters for defining the Good Environmental Status (GES), concerning the ingestion of marine litter by marine turtles (adapted from Claro et al., 2014)

Parameter / Constraint	Pertinence	Considerations	Possible bias	Need for knowledge
Sex	?	Possible differences of feeding diet according to sex and reproductive phase (before or after egg-laying, etc.)	Not much known on the influence of sex on the level of ingestion of marine litter (2 studies)	Yes
Size, development phase, origin of population	Yes	The level of ingestion depends on the mode of feeding which is linked to size, itself dependent on the individual's origin (Atlantic, Mediterranean)	Depending on the structure and origin of the sampled population	Yes
Habitat	Yes	Depending on the development phase, habitat and resources available, the individuals feed in a neritic or pelagic habitat (or both) with variable levels of concentration of marine litter	The value of the indicator is affected by the habitat exploited by the turtles sampled in a given region	Yes
State of health	Yes	Possible differences of ingestion between individuals that died suddenly (collision, by-catch) and stranded individuals	If the animals were ill for a long time before the stranding they may have excreted all or part of the ingested litter, whereas animals that died suddenly did not have the time for this	Yes
Capacity for moving/ duration of digestive transit	No	Ingestion is subject to the Amount of marine litter present in the living areas or those crossed during migrations. The movements of the turtles (speed, distance travelled) and the duration of intestinal transit are not constant.	Possible error of Interpretation if the scale for measuring the impact of marine litter by ingestion is not correct	Characterisation Needed of biological distribution areas and migrations

In an in-depth study on the whole set of published work based on the analysis of dead and living stranded specimens, Casale et al. (2016) argue that the rates of ingestion are subject to many factors such as the area of origin, date of stranding, state of health or duration of residence in captivity. Under these conditions, the authors suggest that the aggregation of data causes a loss of homogeneity of data that must be taken into account. For these authors, monitoring should only consider individuals that lived under natural conditions (feeding, etc.) in order to facilitate the interpretation of the results and trends.

- d) Other basic data must be available to make clearer the sensitivity of species and the conditions of interpretation of the measurements, like for example the 'ingestion/age' or 'ingestion/size' relationship, sensitivity at different stages of development, etc.
- e) The movements (if these exist) of the animals (particularly migratory species) must be limited for the spatial scale of the measurements to be precisely grasped.
- f) The target elements of the sampling must be clearly defined and pertinent. In the case of small species that ingest micro-plastics, for example, these elements can be the whole animal, the entire digestive organ, or elements of the digestive structure (oesophagus, stomach, intestine, etc.).
- g) Taking excreta into account can be a good strategy, especially for animals kept in rescue centerss or pools.
- h) Scientific information must be accessible and accepted/recognized by the scientific community.

Methodological constraints

The choice of suitable protocols depends on several constraints:

- a) The availability of dependable protocols is essential.
- b) Developing inter-calibrated protocols can take years and this limits the development of harmonized monitoring. It is necessary to have protocols that have been referenced, tested, compared and validated by the community of specialists.
- c) The existence of bias in measurements must stop the use of a protocol. The example of microplastics is important here. There are many studies

that show very variable results depending on the size of the particles considered. In some samples, organic non-human-origin natural fibres have been confused with micro-plastics because of the impossibility of confirming the plastic nature of certain marine little particles, or because of the possible contamination of samples by fibres during packaging (GESAMP, 2016). These works show the limits of the development or validation of protocols suited to measuring micro-plastics ingested by various species. Only big particles that can be chemically characterized should be considered within the current context of knowledge.

- d) Conservation procedures (freezing, fixing, eliminating the organic elements in the samples, etc.) must not be destructive for the plastic marine litter items.
- e) Common banking of the data according to recognized and validated procedures must be organized.
- f) Reproducibility and representativity must be guaranteed by adopting standard operational procedures with quality assurance. Generally speaking, these standard approaches are not very well developed for harmonizing the monitoring of ingestion. Similarly, reference documents and methodological guides are not yet sufficiently widely circulated and used.
- g) Standardization, the final stage when developing a protocol, is to be aimed at within the context of monitoring the IMAP Candidate Indicator 24.

In a recent analysis of the work published between 1949 and 2015 on the ingestion of marine litter by macrofauna (Provencher et al., 2017), the importance of standardization of methods was noted. Although the number of studies differs depending on the target species considered, the metrics used are common. Frequency of observation of ingestion, called frequency percentage or prevalence, is the most commonly used approach. For all groups, the number of ingested objects and their mass are also used, with a recent tendency to assess average values of density or weight of the ingested marine litter. Colour and size of objects are however less considered. For these authors, necropsies on stranded animals, collected for other work, found dead and accidentally caught are the most frequent methods of collection. For turtles, retention in a rescue center is a significant source of data.

Environmental constraints

- The data must be representative of the state of the environment and of the Good Environmental Status (GES).
- b) The significance of the results is important. It must be possible to establish a diagnosis for deaths, pathologies and the physiological state of the affected individuals to avoid merely counting ingested marine litter without information on the associated lethal or sub-lethal effects.
- c) The results must enable areas to be categorized according to their level of pollution.
- d) The results must allow different types of objective to be met depending on the type of marine litter. Thus, categorizing litter and the choice of an indicator species will differ depending on the size of the marine litter in which we are interested (micro-plastics or macro-litter) and depending on its nature (plastic, metal, etc.). This constraint is particularly important when aiming at the definition of measures to be undertaken for a particular kind of marine litter within the context of reduction measures envisaged by the UN Environment/MAP Regional Plan on Marine Litter Management in the Mediterranean. In this case, the strategy will aim at choosing a suitable target species (turtles/plastic wrappings; filterers/micro-plastics, etc.).

Logistic constraints

The logistic aspects and existing infrastructures must not be neglected, for to a great extent the development of monitoring depends on them.

- a) The cost: deep sea sampling of species with a narrow distribution can be very expensive. Although the data obtained during the monitoring can be of scientific interest, the perpetuating of data collection can only be envisaged if its cost is reasonable and the sampling conditions the simplest possible.
- b) An opportunistic approach using existing monitoring networks can be an attractive alternative. For example, the systematic sampling of fish stocks associated with a regular analysis of the stomach contents of species of commercial interest offers an attractive opportunity for monitoring the ingestions of micro-plastics by marine species. Similarly, the existence of stranding networks and structured observation, where samples of dead specimens of

- turtles, birds or cetaceans are collected in a simple, routine way, constitutes a favourable opportunity for monitoring marine litter ingested by marine fauna.
- c) Accessibility is an important constraint for monitoring, and the choice of a very accessible species can prove judicious. It is preferable to encourage sampling in an area very much affected by marine litter, and/or with a lot of species that are marine litter-sensitive. Sampling on beaches, for example, appears to be a simple approach, either for monitoring the ingestion of marine litter by species that get stranded, or monitoring the effects of micro-plastics for species that depend on this environment (Ugolini et al., 2013).
- d) In the case of marine turtles, the existence of rescue centers makes available living individuals that are the subject of in-depth veterinary analysis (radiology etc.) and excreta of marine litter that can be analyzed. This is a complementary approach to data collection from dead animals.
- e) As for the logistics level, the existence of good practices and common approaches must encourage the comparability and harmonization of results.

Conservation and regulatory constraints

The monitoring objective can coincide with the managers' conservation goals and must not be neglected.

- a) It is perhaps interesting within the context of continuous monitoring on a Mediterranean scale to consider the ingestion of marine litter by rare species, even with a narrow distribution and with small numbers (the monk seal Monachus monachus, for example). In fact, opportunistic analysis of dead individuals can provide useful data to monitor population trends over time and be representative of a specific sub-region. Under these conditions, the monitoring modes must be adapted (duration, assessment of trends) and considered over a very long term.
- b) The protection status of the species must be examined before including them in a monitoring programme. In the case of protected species, sampling through the destruction of individuals is prohibited and intervention on living specimens (including autopsies) may or may not be the subject of exemptions, depending on the regulatory provisions made at national level.

3.4. SELECTION OF THE MOST SUITABLE APPROACHES AND SPECIES FOR MONITORING INGESTED MARINE LITTER

With the present state of knowledge, and only if the Mediterranean is being considered, it is recommended to choose different approaches depending on the species, compartments of the marine environment, or the nature of the marine litter being considered.

- On the basis of accessible expertise and available information, the approach that uses the monitoring of marine litter ingestion by marine turtles is consistent and compatible with the whole set of existing constraints. It also corresponds to the approach recently chosen in the southern OSPAR zone. In the Mediterranean, the target species is the most common species of marine turtle, i.e. Caretta caretta, with its wide distribution around the Mediterranean Sea and for which a lot of information and certain monitoring structures are already available. The potential for developing a monitoring network corresponds to the needs expressed by the Contracting Parties. Also, it is a good idea to use Caretta caretta as the most representative species to monitor the IMAP Candidate Indicator 24 concerning marine litter ingestion for a basin-wide monitoring programme.
- The use of stranded cetaceans can only be envisaged on an opportunistic basis and at the initiative of each Contracting Party that possesses existing networks for monitoring stranded animals. These indicator species cannot be adopted as part of a voluntary monitoring approach throughout the Mediterranean basin because of the low number of stranded organisms, the small rates of marine litter ingestion recorded so far, and the impossibility of keeping the wounded animals in rescue centers.
- There are protocols which are suitable for the monitoring of ingestion of marine litter by birds. Since these protocols are being used in the North Sea (Van Franeker et al., 2011) on the species of this northern region, relevant work is still necessary to be carried out in the Mediterranean. The indicator species that are abundant on a Mediterranean scale and for which protocols could be implemented remain to be identified before any of these species can be considered for monitoring purposes.

Monitoring the ingestion of micro-plastics by fishes or invertebrates presents a big potential for the development of monitoring of marine litter ingestion in the Mediterranean. This requires, however, supplementary work to perfect a rigorous protocol that will eliminate the risks of contamination and false positives, such as the presence of natural fibers. The existing monitoring infrastructures should encourage the development of networks and take advantage of the regular campaigns to analyze stomach contents that are already in place in certain countries bordering on the Sea, or again of the existence of networks for measuring chemical contamination using mussels ('mussel watch'). These arrangements could provide the necessary samples for a regular and organized monitoring of ingested micro-plastics. At this stage of development, we shall encourage the implementing of complementary work to rationalize a method of measuring marine litter that is suitable and standardized. For pilot studies or for in-depth research work, common species with a wide distribution, that are easily fished and are sensitive to micro-plastics, must be given priority. Among these species can be mentioned the most affected nekto-benthic fishes (Boops boops) or those of great commercial interest (Mullus sp., Trigla sp., Dicentrarchus labrax) and the pelagic species Scomber sp. The mussel Mytilus galloprovincialis, a benthic species that feeds on food in suspension, a bioindicator traditionally used for monitoring, must be the subject of complementary studies so that scientific and technical basis are provided for it to be used as part of an operational monitoring programme.

In conclusion, the search for other species must not be neglected, but their application to monitoring programmes must go through the diverse stages of validation. Moreover, a particular specific need of one or several of the Contracting Parties to the Barcelona Convention can lead to more specific strategic choices. To give an example, the choice to monitor the impact of marine litter in deep sea environments will require the choice of suitable species. In this case, existing programmes of trawling for demersal species would be a suitable solution.



4. ENTANGLEMENT, STRANGLING

4.1. STATE OF THE ART

In 2015, 340 original works were published recording the interactions between organisms and marine litter corresponding to entanglement (Gall and Thompson, 2015). Birds represented nearly 35 % of entangled species, followed by fishes (27 %), invertebrates (20 %), mammals (almost 13 %) and reptiles (nearly 5 %). Among the species described, pinnipeds and marine turtles were the species on which the occurrence of impacts was the highest (NOAA, 2014), the latter being on the beaches during the egg laying period.

According to UNEP (2016), entanglement incidents lead to wounds or death, with a declining order of species affected per taxon, for 192 species of invertebrate, 89 species of fish, 83 species of bird, 38 species of mammal and all species of marine turtles (7).

Dolphins and other cetaceans are often caught by the neck and fins when they get tangled up in marine litter (Kuhn et al., 2015). More generally for the cetaceans, the factors that may contribute to organisms being entangled in or strangled by abandoned fishing gear or marine litter include:

- a. presence of organisms in or near the nets;
- Water turbidity, making marine litter and gear less visible:
- Ambient noise in the marine environment that can hide or distort the echoes produced by fishing gear;
 and
- d. Ability to detect nets by echolocation.

Furthermore, the lack of experience of juvenile or immature individuals can make them more vulnerable to being caught in gillnets. In certain cases, entanglement can lead to deformations (constriction of part of the body of growing individuals, for example; Gregory, 2009). Birds are caught by the beak, wings or claws, which restricts their agility, and their ability to fly and to feed. Some species, particularly sharks, also very sensitive to this type of impact (NOAA, 2014), may no longer be able to open their jaws.

Benthic organisms can also be caught in traps or objects on the seafloor. Typically, crabs, octopus, fishes and many small invertebrates get caught in traps on the seafloor and die of stress, wounds, or prolonged fasting (review in Kuhn et al., 2015).

Abandoned mono-filament fishing lines are perhaps the most dangerous kind of marine litter, for they can represent up to 45 % of entanglements observed³. Indeed, abandoned, lost, or otherwise discarded fishing gear, including fishing lines, nets, orins (*ropes*) and traps and pots for crab/lobster/fishes represent 72 % of all observations of entanglement. Lost gear can have an impact on the environment in many different ways, including:

- i) the continuing catch of target species;
- ii) the catching of non-target fishes and crustaceans, and of all other species;
- iii) the entanglement of turtles, mammals, seabirds and fishes in lost nets and litter; and
- iv) the physical impact of gear on the benthic environment (Ayaz et al., 2006; MacFayden et al., 2009). Factors that complicate the analysis of entanglement data were described in the FANTARED Project (mentioned in UNEP/MAP, 2005a; Table 5).

Table 5: Factors influencing the analysis of trends of entanglement of fauna at sea (adapted from UNEP/MAP, 2015)

Detection	Sampling and detection bias
The entanglement happens due to isolated events distributed over a wide distribution area	Practically no direct and systematic sampling has been done and there are few long-term studies
The marine litter responsible for entanglement is not always identifiable at sea because it is not very, or only partially, visible	Inadequate sampling methods, to be improved
Dead animals are hard to see because they float under the surface and are sometimes caught up in the marine litter	Strandings represent an unknown part of the total number of entanglements
	Counting stranded animals does not take into account surviving animals and those taken in small litter
	Entangled animals spend more time feeding at sea than near the shore
Animals that are entangled disappear after death by sinking or predation	Some entanglements reflect interaction with active fishing gear rather than lost nets
	Many observations are not declared or published or are but in an anecdotal way
	Scarce data available before the 1980s

³ http://www.monachus-guardian.org/mguard21/2121covsto.htm

In the Mediterranean there is a general lack of data. Entanglement has been described for cetaceans, pinnipeds, marine turtles, birds, fishes including sharks and for many invertebrates (Galgani et al., 1996; UNEP/MAP, 2005a; Cedrian, 2008; Rodriguez et al., 2013; Bo et al., 2014; Tubau et al., 2015; Colmenero et al., 2017).

As recent work has shown, lost gear or marine litter in general can also harm benthic organisms and habitats, including deep sea Mediterranean species like sponges, gorgonians, or certain cold water corals (Pham et al., 2014; Fabri et al., 2014).









Figure 2: Strangling/entanglement of marine organisms.

(A) A *Paramuricea sp. gorgonian* entangled in a ghost fishing net (as per Werner *et al.*, 2017);

(B) An urchin covered with two plastic sheets (unpublished);

(C) A *Prionace glauca* shark strangled by a plastic ring (as per Colmenero *et al.*, 2017);

(D) Turtle entangled in a lost net

The incidence of entanglement can vary strongly depending on the regions and other factors as well. A study done by Rodriguez et al. (2013) on the northern gannets (*Morus bassanus*) showed a different incidence between the Atlantic and the western Mediterranean depending on the fishing activities with which these birds interacted, and also according to age, the immature birds seeming to be more sensitive than the adults.

Fasting is one of the frequent consequences of entanglement, as well as the impossibility of moving and thus escaping from predators; it also leads to

wounds and secondarily to infections and sometimes amputation when a prolonged constriction prevents the blood supply from reaching the limbs (NOAA, 2014).

Certain marine organisms, when caught in active fishing gear (cordage, nets and lines) can tear it off and attempt to free themselves and so continue to move with bits of gear around their bodies. They can thus carry these bits of gear over considerable distances. It is in this case not easy for the observer to make out whether the animal is entangled in an existing bit of marine litter or in an initially active piece of fishing gear.

Monitoring the impacts of strangling must make it possible to distinguish the impact of marine litter from the impact of active nets. Current difficulties of data interpretation, the relatively small number of stranded animals currently recorded and the problems associated with wide-scale risk assessment because of the rarity of strandings, clearly indicate that this approach can only be reasonably applied to particular species that can be very locally affected, particularly in areas of intense fishing activity, or strong presence of marine litter, or abundance of sensitive species (i.e. turtles' egg-laying areas, or protected areas with a high diversity (MFSD TSGML, 2013; UNEP/MAP, 2015a).

Scientific research can contribute to the crafting of new, more specific, indicators of entanglement. Work by Votier et al. (2011), for example, has led to the currently ongoing crafting of master guidelines for monitoring marine litter found present in the nests of seabirds as a source of

entanglement for fledglings, it being impossible that such marine litter comes from active fishing gear (Van Francker. personal contribution). Even if additional research work is needed to make more clear the reproductive seasons and the types of marine litter brought to the nests by seabirds, and the description of the behaviour that leads to this phenomenon, species like the Mediterranean shag (Phalacrocorax aristotelis) are promising as indicator species for Mediterranean monitoring (Figure 3). This species is very common throughout the Sea and nests in the coastal areas of most of the Mediterranean countries. The approach consisting of recording data on marine litter brought back to their nests by seabirds is routinely used in many sites all over the world, especially in protected areas. In the Mediterranean, this approach is still experimental but has a strong potential for setting up future monitoring within the framework of the UN Environment/Mediterranean Action Plan, Regional Plan on Marine Litter Management in the Mediterranean.

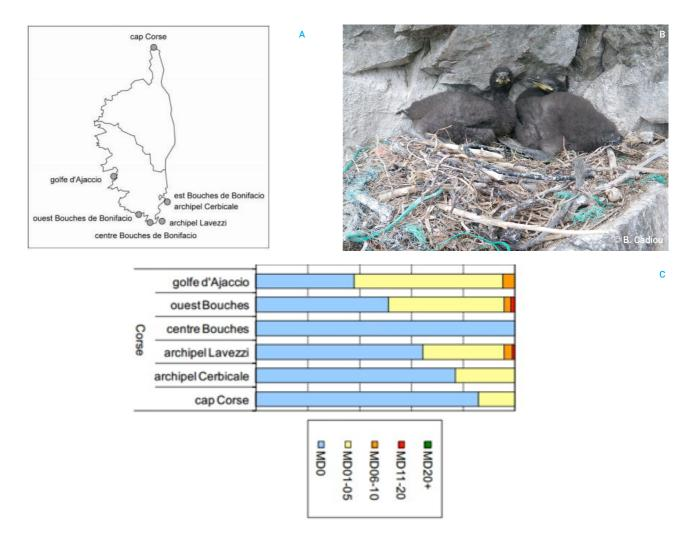


Figure 3: Percentage of nests containing marine litter and average number of bits of litter observed in the nests of Mediterranean shags (Phalacrocorax aristotelis) in Corsica (Work of the Bonifacio Reserve, the Corsican Conservatory of Natural Species, and IFREMER and Bretagne Vivante: Cadiou et al., 2016). The results show the possibility of distinguishing the areas subject to human-origin impact from the areas least affected by pollution.

(A) Sites of observations;

(B) Nest of Mediterranean shag (credit B. Cadiou) occupied by two fledglings; the marine litter, here mainly cordage, has been used just like natural materials to build the nest;

(C) Number of bits of litter per nest (N=556 sampled nests). Each horizontal histogram represents for each site 100 % of nests and each colour the percentage of nests (vertical graduation =. 20 %) with a variable number of bits of litter (MD) (0.1 to 5.6 to 10.11 to 20 and over 20).

4.2. MONITORING THE ENTANGLEMENT/ STRANGLING OF MARINE ORGANISMS BY MARINE LITTER

As indicated above, although the monitoring of ingested marine litter can be envisaged on solid scientific and technical bases, that of entanglement in and strangling by marine litter demands an in-depth analysis of the existing work, to this day greatly insufficient in the Mediterranean, and requires envisaging substantial development work before an optimal strategy is defined.

Monitoring ingested marine litter is based on the monitoring of indicator species, whereas monitoring entanglement and strangling, based on arrangements that are very often non-species selective, must consider several zoological groups (cetaceans, birds, reptiles, fishes, and invertebrates) and be organized by compartments. Observations of various entangled species and specimens can indeed be recorded of:

- beaches via stranding networks;
- ii) of the surface during oceanographic campaigns;
 and
- iii) of the seafloor, thanks to underwater means of observation like divers for shallow areas, or submersibles/ROVs (Remotely Operated Vehicles) for deep water areas.

According to the arrangements used, the observations will concern dead organisms, as in the case of most of the strandings, or living organisms out at sea and on the seafloor. This last approach is important, for out at sea and on the seafloor the dead animals decompose quickly and disappear. It is also important for monitoring the impact of abandoned fishing nets, which constitute a special category of marine litter on the bed. Generally speaking, entanglement/strangling out at sea and on the beaches are found on big organisms, mainly mammals and marine turtles. On the seafloor, the potential to use invertebrates as an entanglement indicator is interesting because of the possibility of significant observations at all depths, including the benthic level.

At the present stage of development of thinking on the subject, it appears to be necessary to identify the constraints inherent in a possible monitoring of the entanglement/strangling of fauna by marine litter.

Biological constraints

The biological constraints on monitoring entanglement/ strangling include several elements:

 The choice of a number of species to monitor: this can involve a small number of target species or every one of the species listed exhaustively;

- The life cycle of the different species (behaviour linked to reproduction, to the development phase/ to the size and associated feeding behaviour, to sex, to migration, etc.); a complex cycle can induce a great variability of sensitivities according to the various phases of the species and thus a strong variability of results;
- The probability of encounters between species and marine litter. An analysis of the risks as defined in the recent work on the loggerhead turtle, for example (Darmon et al., 2016) can help, by locating risk areas, in defining priority monitoring areas;
- Knowledge of the prevalence or rate of entanglement (proportion of entangled individuals in a sample) is an important preliminary element to defining a monitoring programme. High rates, representing a real risk for populations, must be a priority criterion in decision-making;
- From the veterinary point of view, a knowledge of pathologies to be able to describe exactly the impact of the entanglement of marine animals on marine litter (wounds, strangulation, amputation etc.) and criteria for diagnosis are essential;
- Some basic knowledge on the biology of species likely to be the subject of the monitoring must exist and be available.

Methodological aspects

As regards the method used, a certain number of elements are needed to set up a monitoring programme:

- Organizing data collection;
- Improving or developing protocols; the protocols currently available are few in number or badly described, or to be developed, whether this involves monitoring by diving, by ROV or submersible, or from the stranding of marine organisms;
- Criteria that allow entanglement/strangling due to litter to be distinguished from active fishing gear.
 This would enable a correct interpretation to be made of data from the point of view of the Good Environmental Status (GES). The current absence of criteria is a source of great bias in the case of monitoring carried out by stranding networks;
- Identification of factors that can interfere with the results, particularly the possible loss of information due, for example, to the movement of living individuals after entanglement, or the speed at which their tissues decompose at sea when the animals are dead;
- Correct knowledge of the seasonal variations in the presence of marine litter (fishing activity, tourist

season) and species (migration) to be taken into consideration when organizing data collection.

Once these elements have been acquired, it would be suitable to adopt, on a Mediterranean scale, common, harmonized protocols that are accompanied by quality assurance and banking arrangements and procedures that would guarantee optimal monitoring.

Environmental aspects

As for the environment and from the point of view of GES, the significance and representatively of entanglement/ strangling as a pollution indicator have not yet been confirmed. It is necessary for scientists to test already available sets of data before envisaging this kind of monitoring.

Logistic aspects

From the logistics viewpoint, aspects linked to:

- i) the cost of the monitoring;
- ii) the accessibility of samples and data;
- the prior existence of permanent or seasonal data collection arrangements (stranding networks, campaign for observation and monitoring by diving, etc.) are essential and must be widely taken into account. Continuous monitoring of entanglement/strangling by existing stranding networks would for example enable us to break free from the constraints related to seasonal variations. Sharing pre-existing campaigns of observation by diving, to which an additional monitoring objective is assigned (entanglement), would lessen monitoring costs and guarantee

accessibility to data and samples that would be less random than that based on the unpredictable nature of events such as strandings.

To sum up, existing data on the strangling and entanglement of marine species is still inadequately recorded and insufficient for making impact analyses and for justifying the development of permanent monitoring networks. The strategy recommended at this stage is to organize and structure complementary data collection and to do pilot experiments in a coordinated way which would then establish the scientific and technical bases for monitoring this kind of interaction and which would also specify the modes of monitoring which are suitable for the Mediterranean.

The work should focus on:

- the prevalence of entanglement/strangling of Mediterranean species;
- the identification and mapping of risk areas (presence of fishing gear, distribution of sensitive species, probability of encounters between sensitive species and marine litter, etc.); and
- iii) the rationalizing of existing data collection arrangements and procedures (stranding networks, networks for observing Marine Protected Areas, campaigns of diving in submersibles or ROVs (Remotely Operated Vehicles). The entire approach should give rise to better information in support of the measures to reduce marine litter that will be implemented in the future and permit the defining of a monitoring strategy that is suited to the UN Environment/MAP Regional Plan on Marine Litter Management in the Mediterranean.



5. OTHER IMPACTS

Some marine organisms use marine litter for shelter, for hanging onto, and for settling in. Since much of the litter is mobile and moves around with the currents, it in fact constitutes a means of transport that helps these organisms move to new territories. This kind of dispersion, now well known on a world scale, presents a problem that is particularly acute in that a recent increase in floating particles, mainly plastics, has been noted. Thus, in the Mediterranean, the some 250 billion bits of microplastic measured on the surface and floating in the Sea (Collignon et al., 2012) could all be potential carriers of harmful alien species and 'invasive' species. As described by Katsanevakis et al. (in CIESM, 2014), the organisms that litter can carry represent all taxonomic groups, such as unicellular organisms, filtering (polychaetes, bryozoa, hydras, and balans) organisms, detritus-eaters (crustaceans), molluscs, echinoderms and algae, whose distribution is affected by many factors such as the location, the nature and roughness of the substratum, temperature, salinity, abundance of plankton, and the concentration of plastics (Carson et al., 2013). Floating marine litter can help carry species beyond their natural distribution borders. This role is less well known in the Mediterranean Sea, with the result that marine litter has not so far been included as a potential vector of the introduction of alien species in the latest assessments of primary pathways of introduction (Katsanevakis et al., 2013). In terms of impact, the diversity of the mechanisms that preside over the transporting of species by marine litter makes it difficult to carry out regular monitoring. Despite all this, as indicated by CIESM (2014), thirteen alien species to the Mediterranean are known to colonize floating marine litter elsewhere in the world.

Moreover, for these authors, over 80 % of alien species known in the Mediterranean could have been introduced

by colonizing marine litter or could potentially use litter to extend their geographical distribution (secondary invasion).

At greater depths, marine litter could potentially provide substrata and new habitats for marine organisms with the result that they can influence the distribution of benthic species (Pham et al., 2014).

In both cases, an inventory of species that are fixed onto litter in the Mediterranean or a monitoring of populations that are attached to marine litter could constitute indicators of impact on biodiversity.

But structuring a monitoring network for these species still lacks scientific and technical bases, and developing operational monitoring must be the subject of much research work before being envisaged. Taking this type of approach into consideration would however make sense in the context of monitoring impacts on fishing, fish farming, tourism, water purification, or the diversity of protected species, particularly in that pathogenic germs can potentially be among the species that are likely to be carried and dispersed by marine litter.

Among the species which use marine litter as shelter are cephalopods (octopuses). This observation is very common in the Mediterranean, and the phenomenon could be the subject of research work to determine the effects it could have on the ecosystem equilibrium, and the potential of these species for developing original impact indicators. Such an approach can only be envisaged within the boundaries of the interpretation of effects and in the wider context of the Good Environmental Status (GES).

6. CONCLUSIONS, RECOMMENDATIONS AND PROSPECTS

Monitoring the impacts of marine litter on marine fauna depends strongly on the availability of indicator species to measure the prevalence and effects of ingestion of marine litter and entanglement/strangling. Monitoring these effects can be designed within a multi-species approach in order to cover the range of impacts linked to both the diverse types of marine litter, of varied size (micro-particles and macro-litter) and nature (plastics, metal, glass, etc.), and also with the varied ways of life (sedentary, benthic, nekto-benthic, pelagic, aerial) and feeding (detritus-eaters, suspension eaters, omnivores, carnivores) of the species that interact with it. The multiplicity of approaches needed to take this variability into account thus requires the use of many target species, and this is only possible if infrastructures crafted using diverse skills are in place. In the present state of our knowledge, monitoring can only be done gradually, stage by stage, depending on the degree of maturity of the indicators. Initially it is recommended that a pilot monitoring network be developed based on the use of the *Caretta caretta* marine turtle species, the indicator of ingestion of marine litter by this species being at the most advanced stage of development.

It seems reasonable to also envisage starting experimental work to test the potential of new indicator species, mainly to measure the impact of micro-plastics, in particular certain species of fish that have a high rate of ingestion and wide distribution (Boops boops, Mullus sp.) and invertebrates, particularly the mussel Mytilus galloprovincialis, present throughout a vast area of the Mediterranean Basin. Table 6 lists the species/taxa already used, or that could be used, as bio-indicators, and their potential for use in the context of monitoring.

Table 6: Selection of indicator species for monitoring ingestion of marine litter by marine organisms in the Mediterranean

Taxon	Type of litter	Method	Infrastructure	Indicative Species	Priority	Remarks
Birds	macro-litter	Autopsy	Stranding networks, by-catch	To be researched	+	Work needed in the Mediterranean
Cetaceans	macro-litter	Autopsy	Stranding networks, by-catch	All species	+	Small number of species, low rate of ingestion, opportunistic approach only
Cetaceans	micro-plastics	Autopsy / chemical	Stranding networks, by-catch	All species	+	Sampling and measuring difficult
Marine turtles	macro-litter	Autopsy / excreta monitoring	Stranding networks, by-catch, rescue centers	Caretta caretta	+++	Necessity of mastering biological parameters
Nektobenthic fishes	micro-plastics	Stomach contents	Coastal fishing and trawling	Mullus sp., Boops sp.	++	Wide distribution of species, easily caught
Demersal fishes	macro-litter	Stomach contents	Scientific and commercial trawling	Scyliorhinus sp.	+	Opportunistic collection possible
Pelagic fishes	micro-plastics	Stomach contents	Commercial fishing		+	Opportunistic collection possible
Molluscs	micro-plastics	Stomach contents / chemical	Collection, farming, chemical monitoring networks	Mytilus sp.	++	Existing collection networks, concerning public health
Crustacean	micro-plastics	Stomach contents / chemical	Collection		+	Work needed in the Mediterranean
Other invertebrates	micro-plastics	Stomach contents / chemical	Collection	Sea cucumbers	+	Work needed in the Mediterranean

Concerning the entanglement / strangling, it is still necessary, under the present conditions, to organize the collection of information and to define the monitoring modes (Table 7). The mobilization of stranding networks

must be considered as a priority by the Contracting Parties to the Barcelona Convention on a voluntary basis at first for experimental monitoring of entanglement/strangling of the main most sensitive species (mammals, birds, turtles).

Table 7: Monitoring arrangements and indicator species to be tested for monitoring entanglement/strangling in the Mediterranean

SPECIES	TYPES OF LITTER	METHOD	EXISTING NETWORKS	SPECIES	PRIORITY	REMARKS
Birds	Fishing gear, macro-litter	Observations , diagnosis	Stranding networks	All species	+	The many is a single many at he
Cetaceans	Lost nets, ghost nets	Observations , diagnosis	Stranding & observation networks at sea	All species	+	The monitoring must be organized per system with the following priorities:
Turtles	Lost nets, ghost nets	Video monitoring (diving and ROVs)	Stranding & observation networks at sea	All species	+	Pilot study concerning opportunistic monitoring by stranding networks
Nektobenthic fishes	Fishing gear	Video monitoring (diving and ROVs)	Video monitoring (diving and ROVs)	All species	+++	2) Evaluation and tests of video/diving monitoring systems in protected areas3) Surface observation
Pelagic fishes	Lost nets, surface ghost nets	Observations, fishing	networks of sea observation	Big pelagic sharks	++	
Invertebrates	Lost nets, macro-litter	Video monitoring (diving and ROVs)	Protected area monitoring, scientific campaign	All species	+	test
Birds	Meso-/ macro-litter	Observation, litter in nests	Nesting monitoring networks	European Shag	+	Indicator of effect partially concerning strangling. To be tested on a pilot scale

The potential of monitoring marine litter in nests must be re-examined by experts in order to propose guidelines; to this effect, an experimental monitoring should be set up, particularly in the Mediterranean protected areas and on the basis of voluntary action by the Contracting Parties.

As part of future development, we recommend that the potential of surface and underwater observation campaigns (Table 6) be assessed. The interest of shallow diving, especially in Marine Protected Areas, and using submersibles or ROVs (Remotely Operated Vehicles) for greater depths as tools for collecting observations on entanglement/strangling of the most affected species (invertebrates and fishes) must be assessed. This last approach (submersibles/ROVs) should not be dissociated from operations of inventorying or reducing abandoned fishing gear/nets in areas defined as priority areas within the context of the UN Environment/MAP Regional Plan on Marine Litter Management in the Mediterranean.



7. BIBLIOGRAPHY

Anastasopoulou A., C.Mytilineou, C.Smith, K.Papadopoulou (2013). Plastic debris ingested by deepwater fish of the Ionian Sea (Eastern Mediterranean). Deep-Sea Res., I, 74, 11–13.

Angiolillo M., B.Lorenzo, A.Farcomeni, M.Bo., G.Bavestrello, G.Santangelo, A.Cau., V.Mastascusa, F.Sacco F., S. Canese (2015) Distribution and assessment of marine debris in the deep Tyrrhenian Sea (NW Mediterranean Sea, Italy). Mar. Poll. Bull., 2(1-2), 149-59. doi:

10.1016/j.marpolbul.2014.12.044

Ayaz A., D.Acarli, U.Altinagac, U. Ozekinci, A.Kara, O.Ozen (2006). Ghost fishing by monofilament and multifilament gillnets in Izmir Bay, Turkey. Fish. Res., 79, 267–271.

Arcadis (2014) Marine litter study to support the establishment of an initial headline reduction target- SFRA0025? European commission / DG ENV, project number BE0113.000668, 127 p.

Baulch S., C.Perry (2014) Evaluating the impacts of marine debris on cetaceans. Mar. Poll. Bull., 80 (1-2):210-21. doi, 10.1016/j.marpolbul.2013.12.050. Epub 2014 Feb 11.

Bella J., J.Martínez-ArmentalaBella J., J.Martínez-Armentala, A.Martinez Camara, V. Besada, C. Martinez-Gomez (2016) Ingestion of microplastics by demersal fish from the Spanish Atlantic and Mediterranean coasts. Mar. Pollut. Bull., 109 (1), 55–60.

Bentivegna F., F.Valentino, P.Falco, E.Zambianchi, S.Hochscheid (2007) The relationship between loggerhead turtle (Caretta caretta) movement patterns and Mediterranean currents. Mar. Biol. 151, 1605-1614.

Bentivegna, F., S.Hochscheid (2011) Satellite tracking of marine turtles in the Mediterranean. Current knowledge and conservation implications. UNEP (DEPI)/MED WG. 359/inf.8 Rev.1. UNEP/RAC/SPATunis, 19 p.

Bentivegna F., A.Travaglini, M.Matiddi, M.Baini, A.Camedda, A.De Lucia, M.Fossi, M.Giannetti, C.Mancusi, E.Marchiori, I.Poppi, F.Serena, L.Alcaro (2013) First data on ingestion of marine litter by loggerhead sea turtles, *Caretta caretta*, in Italian waters (Mediterranean sea). Proceedings of the Biology and ecotoxicology of large marine vertebrates and sea birds: potential sentinels of Good Environmental Status of marine environment, implication on European Marine Strategy Framework Directive. 5-6 June, Siena.

Besseling E., E.Foekema, J. Van Franeker, M.Leopold, S. Kühn, E.Bravo Rebolledo, E. Heße, L. Mielke, J. IJzer, P. Kamminga, A.Koelmans (2015) Microplastic in a macro filter feeder: Humpback whale *Megaptera novaeangliae*. Mar. Pollut. Bull., 95, 1, 248-252.

Bo M., S.Bava, S.Canese, M.Angiolillo, R.Cattaneo-Vietti, G.Bavestrello (2014) Fishing impact on deep Mediterranean rocky habitats as revealed by ROV investigation. Biol. Cons., 171, 167-176.

BoergerC. G.Lattin, S.Moore, C. Moore (2010). Plastic ingestion by planktivorous fishes in the North pacific Central Gyre. Mar. Poll. Bull., 60(12), 2275–2278. doi: DOI: 10.1016/j.marpolbul.2010.08.007.

Cadiou B., M.Fortin. (2015) Utilisation des macrodechets come materiaux de nids par les cormorants. Proposition d'un indicateur pour la DCSMM. Rapport interne IFREMER/Bretagne vivante/PNC, contrat IFREMER/convention MEDDE 2013-2014, 9 p.

Camedda A., S.Marra, M.Matiddi, G.Massaro, S.Coppa, A.Perilli, A.Ruiu, P.Briguglio, G. Andrea de Lucia (2014) Interaction between loggerhead sea turtles (*Caretta caretta*) and marine litter in Sardinia (Western Mediterranean Sea). Mar. Env. Res., 100, 25-32.

Campani T., M. Baini, M. Giannetti, F. Cancelli, C. Mancusi, F. Serena, L. Marsili, S. Casini, M.C. Fossi (2013) Presence of plastic debris in loggerhead turtle stranded along the Tuscany coasts of the Pelagos Sanctuary for Mediterranean Marine Mammals (Italy), Mar. Poll. Bull., 74, 225–230.

Carson, H. S. (2013). The incidence of plastic ingestion by fishes: From the prey's perspective. Mar. Pollut. Bull., doi: http://dx.doi. org/10.1016/j.marpolbul.2013.07.008.

Casale P., D.Margaritoulis (2010) Sea Turtles in the Mediterranean: Distribution, Threats and Conservation Priorities. IUCN: Gland, Switzerland. 304 p.

Casale P., M.Affronte, D.Scaravelli, B.Lazar, C.Vallini, P.Luschi (2012) Foraging grounds, movement patterns and habitat connectivity of juvenile loggerhead turtles (Caretta caretta) tracked from the Adriatic Sea. Mar. Biol. 159, 1527–1535. doi:10.1007/s00227-012-1937-2.

Casale P., D.Freggi, V. Paduano, M.Oliverio (2016) Biases and best approaches for assessing debris ingestion in sea turtles, with a case study in the Mediterranean. Mar. Poll. Bull., 110, 1, 238-249.

Cedrian D. (2008) Seals-fisheries interactions in the Mediterranean monk seal (*Monachus monachus*): related mortality, mitigating measures and comparison to dolphin-fisheries interactions. Transversal Working Group on by catch/incidental catches. O Headquarters, Rome (Italy), 15-16 September 2008, 21 p.s.

CIESM (2014) Plastic Litter and the dispersion of alien species and contaminants in the Mediterranean Sea. Ciesm Workshop N°46 (Coordination F. Galgani), Tirana, 18-21 juin 2014, 172 p.

Claro F., G.Darmon, C.Miaud, F. Galgani (2014) « Project of EcoQO/GES for marine litter ingested by Sea Turtles (MSFD D10.2.1.)", Minutes of the European workshop, October 13th, 2014- Marseille (Mediterranean Institute of Oceanology), 16 p.

Codina-García M., T.Militão, J.Moreno, J. González-Solís (2013). Plastic debris in Mediterranean seabirds. Mar. Poll. Bull., 77, 220–226.

Cole M., P.Lindeque, E.Fileman, C.Halsband, R.Goodhead, J.Moger (2013). Microplastic ingestion by zooplankton. Env. Sc. and Tech., 47, 6646–6655.

Collignon A., J.Hecq, F.Galgani, P.Voisin, A.Goffard (2012) Neustonic microplastics and zooplankton in the western Mediterranean sea. Mar. Poll. Bull. 64, 861-864.

Colmenero A., C.Barría, E.Broglio, S.García-Barcelona (2017) Plastic debris straps on threatened blue shark *Prionace glauca*. Mar. Pollut. Bull., *in press*.

Darmon G., C.Miaud, F.Claro, F.Dell'Amico, D.Gambaiani, F.Galgani (2014) Pertinence des tortues caouannes comme indicateur de densité de déchets en Méditerranée dans le cadre de la Directive Cadre Stratégie pour le Milieu Marin (indicateur 2.1 du descripteur n°10). Rapport technique/contrat IFREMER- CEFE, Montpellier, 28p + annexes.

Darmon G., C.Miaud, F.Claro, G.Doremus, F.Galgani (2016) Risk assessment reveals high exposure of sea turtles to marine debris in French Mediterranean and metropolitan Atlantic waters. Deep Sea Res. Part II: Topical Studies in Oceanography, online first. http://doi.org/10.1016/j.dsr2.2016.07.005

De Lucia G., M.Matiddi, A.Travaglini, A.Camedda, F.Bentivegna, L.Alcaro (2012) Marine litter ingestion in loggerhead sea turtles as indicator of floating plastic debris along Italian coasts.

Proceedings of the Biology and ecotoxicology of large marine vertebrates: potential sentinels of Good Environmental Status of marine environment, implication on European Marine Strategy Framework Directive. 31 January, Siena.

De Stephanis R., J.Gimenez, E.Carpinelli, C.Gutierrez-Exposito, A.Canadas (2013). As main meal for sperm whales: Plastics debris. Mar. Poll. Bull., 69(1–2), 206–214. doi: DOI 10.1016/j.marpolbul.2013.01.033.

Deudero, S., C.Alomar (2014). Revising interactions of plastics with marine biota: evidence from the Mediterranean in CIESM 2014. Marine litter in the Mediterranean and Black Seas. CIESM Workshop Monograph n 46 [F. Briand, ed.], 180 p., CIESM Publisher, Monaco.

Deudero S., C.Alomar (2015) Mediterranean marine biodiversity under threat: Reviewing influence of marine litter on species. Mar. Poll. Bull., 98, 1–2, 58-68.

De Witte B., L.Devriese, K.Bekaert, S.Hoffman, G.Vandermeersch, K.Cooreman, J.Robbens (2014). Quality assessment of the blue mussel (*Mytilus edulis*): comparison between commercial and wild types. Mar. Poll. Bull. 85 (1), 146-155.

Fabri M., I.Pedel, L.Beuck, F.Galgani, D.Hebbeln, A.Freiwald (2014). Megafauna of vulnerable marine ecosystems in French Mediterranean submarine canyons: Spatial distribution and anthropogenic impacts. Deep-Sea Res. II, 104, 184–207.

Farrell P., K.Nelson (2013) Trophic level transfer of microplastic: *Mytilus edulis* (L.) to *Carcinus maenas* (L.). Env. Pollut. (Barking, Essex, 177, 1-3.

Fossi M., C.Panti, C.Guerranti, D.Coppola, M.Giannetti, L.Marsili, R.Minutoli (2012). Are baleen whales exposed to the threat of microplastics? A case study of the Mediterranean fin whale (*Balaenoptera physalus*). Mar. Poll. Bull., 64(11), 2374–2379. doi: 10.1016/j. marpolbul.2012.08.013.

Fossi C., D.Coppola, M.Baini, M.Giannetti, C.Guerranti, L.Marsili, C.Panti, E.de Sabata, S.Clò (2014) Large filter feeding marine organisms as indicators of microplastic in the pelagic environment: The case studies of the Mediterranean basking shark (*Cetorhinus maximus*) and fin whale (*Balaenoptera physalus*). Mar. Env. Res., 100, 1-8.

Frick M., K.Williams, A.Bolten, K.Bjorndal, H.Martins (2009) Foraging ecology of oceanic-stage loggerhead turtles *Caretta caretta*. Endangered Species Research 9, 91–97.

Galgani F., A.Souplet, Y. Cadiou (1996). Accumulation of debris on the deep sea floor off the French Mediterranean coast. Mar. Ecol. Progr. Ser., 142, 225–234.

Galgani F., F.Claro, M.Depledge, C.Fossi (2014). Monitoring the impact of litter in large vertebrates in the Mediterranean Sea within the European Marine Strategy Framework Directive: constraints, specificities and recommendations. Mar. Envir. Res., 100, 3-9.

Gall S., R. Thompson (2015) The impact of debris on marine life. Mar. Poll. Bull., V92, 12, 170-179.

GESAMP (2015). "Sources, fate and effects of microplastics in the marine environment: a global assessment" (Kershaw, P. J., ed.).(IMO/FAO/UNESCO-IOC/UNIDO/WMO/ IAEA/UN/UNEP /UNDP Joint Group of Experts on the Scientific Aspects of Marine Environmental Protection). Rep. Stud. GESAMP No. 90, 96 p.

Graham E., J.Thompson (2009). Deposit- and suspension-feeding sea cucumbers (*Echinodermata*) ingest plastic fragments. J. Exp. Mar. Biol. Ecol. 368 (1), 22-29.

Gregory M. (2009). Environmental implications of plastic debris in marine settings—entanglement, ingestion, smothering, hangers-on, hitch-hiking and alien invasions. Philos Trans R Soc Lond B Biol Sci, 364(1526), 2013–2025. doi: 10.1098/rstb.2008.0265.

Ioakeimidis C., C.Zeri, E.Kaberi, M.Galatchi, K.Antoniadis, N.Streftaris, F.Galgani,

E.Papathanassiou, G. Papatheodorou (2014). A comparative study of marine litter on the seafloor of coastal areas in the Eastern Mediterranean and Black Seas. Mar. Poll. Bull., 89, 296–30.

Jacobsen J., L.Massey, F.Gulland (2010). Fatal ingestion of floating net debris by two sperm whales (*Physeter macrocephalus*). Mar. Poll. Bull., 60, 765-767.

Kaska Y., A.Celik, H.Bag, M.Aureggi, K.Ozel, A.Elci, A.Kaska, L.Elca (2004) Heavy metal monitoring in stranded sea turtles along the Mediterranean coast of Turkey. Fresenius Env. Bull. 13, 769–776.

Katsanevakis S., G.Verriopoulos, A.Nicolaidou, M.Thessalou-Legaki (2007). Effect of marine litter on the benthic megafauna of coastal soft bottoms: A manipulative field experiment. Mar. Pollut. Bull., 54, 771–778.

Katsanevakis S, A. Zenetos, C. Belchior, A. Cardoso (2013a) Invading European Seas: assessing pathways of introduction of marine aliens. Ocean and Coast. Manag, 76: 64–74, http://dx.doi.org/10.1016/j.ocecoaman.2013.02.024.

Kühn S., E. Bravo Rebolledo, J.A. Van Franeker (2015) Deleterious Effects of Litter on Marine Life, In Marine Anthropogenic Litter, M. Bergmann et al. (eds.), Springer. Chapter IV, p75-116. doi:10.1007/978-3-319-16510-3 (B)4.

Lazar, B., R.Gracan (2011). Ingestion of marine debris by loggerhead sea turtles, *Caretta caretta*, in the Adriatic Sea. Mar. Poll. Bull., 62, 43-47.

Mansui J., A.Molcard, Y.Ourmieres (2015) Modelling the transport and accumulation of floating marine debris in the Mediterranean basin.Mar. Poll. Bull. ,91, 249-257.

McCauley S., K.Bjorndal (1999) Conservation implications of dietary dilution from debris ingestion: sublethal effects in post-hatchling loggerhead sea turtles. Conservation Biology 13, 925-929

Macfadyen G., T.Huntington, R.Cappell (2009) Abandoned, lost or otherwise discarded fishing gear. UNEP Regional Seas Reports and Studies No.185; FAO Fisheries and Aquaculture Technical Paper, No. 523. Rome, UNEP/FAO. 2009. 115p.

Mizraji R., C.Ahrendt, D.Perez-Venegas, J.Vargas, J. Pulgar, M.Aldana, F.Patricio Ojeda, C.Duarte, C. Galbán-Malagón (2017) Is the feeding type related with the content of microplastics in intertidal fish gut? Mar. Poll. Bull., sous presse

MSFD-TSGML (2013). Guidance on monitoring of marine litter in European Seas. A guidance document within the common implementation strategy for the marine strategy framework directive. EUR-26113 EN. JRC Scientific and Policy Reports JRC83985. 128 p. http://dx.doi.org/10.2788/99475.

Murray F., P.Cowie (2011). Plastic contamination in the decapod crustacean *Nephrops norvegicus* (Linnaeus, 1758). Mar. Poll. Bull., 62(6), 1207–1217.

Nadal M., C.Alomar, S.Deudero (2016) High levels of microplastic ingestion by the semipelagic fish bogue *Boops boops* (L.) around the Balearic Islands. Env. Poll., 214, 517–523.

Neves D., P.Sobral, J.Lia Ferreira, T.Pereira (2015) Ingestion of microplastics by commercial fish off the Portuguese coast. Mar. Poll. Bull., 101, 119–126.

NOAA (National Oceanic and Atmospheric Administration Marine Debris Program.) (2014) Report on the Entanglement of Marine Species in Marine Debris with an Emphasis on Species in the United States. Silver Spring, MD. 28 pp.

NOAA (National Oceanic and Atmospheric Administration Marine Debris Program) (2014) Report on the Occurrence and Health Effects of Anthropogenic Debris Ingested by Marine Organisms. Silver Spring, MD. 19 pp.

Paradinas L. (2016) The incidence of microplastics in the scyphozoan *Pelagia noctiluca* and the anthozoan *Actinia* equina. Thesis Univ Paris VI, October 2016, 47 p. DOI: 10.13140/RG.2.2.19967.20642

Pham C., E.Ramirez-Llodra, H.Claudia, T.Amaro, M.Bergmann, M.Canals, J.Company, J.Davies,

G.Duineveld, F.Galgani, K.Howell, A.Huvenne Veerle, E.Isidro, D.Jones, G.Lastras, T.Morato, J.Gomes-Pereira, A.Purser, H.Stewart, I.Tojeira, X.Tubau, D.Van Rooij, P.Tyler (2014). Marine Litter Distribution and Density in European Seas, from the Shelves to Deep Basins. Plos One, 9(4), 95839. http://dx.doi.org/10.1371/journal.pone.0095839.

Peda C., L. Caccamo, MC. Fossi; F.Andaloro, F. Gai, L. Genovese, A. Perdichizzi, T. Romeo, G. Maricchiolo (2016) Intestinal alterations in European sea bass *Dicentrarchus labrax* (Linnaeus, 1758) exposed to microplastics: Preliminary results. Env. Poll., 12, 251–256.

Pibot A., F.Claro (2012) Impacts écologiques des déchets marins. Méditerranée occidentale. MSFD initial assesment. Paris, France. Reports of the French MSFD initial assessment, SRM MO & GDG, 12 & 13 11 p.s. http://sextant.ifremer. fr/fr/web/dcsmm/pressions-et-impacts

Poullain P., M.Menna, E. Mauri (2012) Surface Geostrophic Circulation of the Mediterranean Sea Derived from Drifter and Satellite Altimeter Data. J. of Phys. Oceanog., 42(6). 973-990, 2012. doi:10.1175/JPO-D-11-0159.1

Provencher J., A. Bond, S.Avery-Gomm, S.Borrelle, E.Bravo Rebolledo, S.Hammer, S.Kuhn, L.Lavers, M. Mallory, A.Trevaili, J.van Franeker (2017) Quantifying ingested debris in marine megafauna: a review and recommendations for standardization. Analyt. Methods (Online), DOI: 10.1039/c6ay02419j

Revelles M., L.Cardona, A.Aguilar, M.Felix, G.Fernandez (2007) Habitat use by immature loggerhead sea turtles in the Algerian Basin (western Mediterranean): swimming behaviour, seasonality and dispersal pattern. Mar. Biol. 151,1501–1515.doi:10.1007/s00227-006-0602-z.

Rodríguez B., J. Bécares, A.Rodríguez, J.Manuel Arcos (2013) Incidence of entanglements with marine debris by northern gannets (Morus bassanus) in the non-breeding grounds. Mar. Poll. Bull., 75, 259–263.

Romeo T., P.Battaglia, C.Pedà, P.Consoli, F.Andaloro, M.C.Fossi (2015) First evidence of presence of plastic debris in stomach of large pelagic fish in the Mediterranean Sea. Mar. Poll. Bull., 95, 1, 358361.

Steen M., C.Torjussen, D.Thodoris, T. Simpidis, A.Miliou (2016) Plastic mistaken for prey by a colony-breeding Eleonora's falcon ($Falco\ eleonorae$) in the Mediterranean Sea, revealed by cameratrap. Mar. Poll. Bull., 106, 1–2, 200-201.

Suaria G., S.Aliani (2014) Floating debris in the Mediterranean sea. Mar. Poll. Bull., 86, 1-2, 494-504.

Sussarellu, R., M. Suquet, Y. Thomas, C. Lambert, C. Fabioux, M. Pernet, C. Mingant, C. Corporeau, J. Guyomarch, J. Robbens, I. Paulpont, P.Soudant, A Huvet (2016) Oyster reproduction is affected by exposure to polystyrene microplastics. Proc. Ntl. Acad Sc. USA, 113 no. 9, 2430–2435. Teuten E., J.Saquing, D.Knappe, M.Barlaz, S.Jonsson, A.BjArn, A.Rowland, R.Thompson,

T.Galloway, T.Yamashita, D.Ochi, T.Watanuki, C.Moore, P.Viet, P.Tana, M.Prudente,

R.Boonyatumanond, M.Zakaria, K.Akkhavong, K.Ogata, H.Hirai, S.Iwasa, I.Mizukawa, U.Hagino, A.Imamura, M.Saha, H. Takada (2009) Transport and release of chemicals from plastics to the environment and to wildlife. Phil. Trans. of the Royal Soc., B, 364, 2027-2045.

Tubau X., M.Canals, G.Lastras, X.Rayo, J.Rivera, D.Amblas (2015) Marine litter on the floor of deep submarine canyons of the Northwestern Mediterranean Sea: The role of hydrodynamic processes. Progr. in Oceanog., 134, 379-403.

Ugolini A., G.UnghereseG.Ungheresea, M. CiofiniM. Ciofini, A. LapucciA. Lapucci, M. CamaitiM. Camaiti (2013) Microplastic debris in sandhoppers. Estuarine, Coastal and Shelf ScienceEstuarine, Coastal and Shelf Science. 129, 19–22.

UNEP/MAP (2015a) Litter Assessment in the Mediterranean, UNEP/MAP, Athens, 2015. 86 p.

UNEP/MAP (2015b) Regional survey on abandoned, lost or discarded fishing gear & ghost nets in the Mediterranean Sea - A contribution to the implementation of the UNEP/ MAP Regional Plan on marine litter management in the Mediterranean, UNEP/MAP, Athens, 2015, 41 p.

UNEP (2016a) Marine plastic debris and microplastics – Global lessons and research to inspire action and guide policy change. United Nations Environment Programme, Nairobi, 192 p.

UNEP (2016b). Annex VI of the UNEA Resolution 1/6 Marine plastic debris and microplastics (http://www.unep.org/about/sgb/Portals/50153/UNEA/Marine%20Plastic%20Debris%20and%20Microplastic%20Technical%20Report%20Advance%20Copy%20Annex.pdf).

Van Cauwenberghe L., M.Claessens, M.Vandegehuchte, C.Janssen (2015). Microplastics are taken up by mussels (*Mytilus edulis*) and lugworms (*Arenicola marina*) living in natural habitats Env. Pollut. 199, 10-7. Doi: 10.1016/j. envpol.2015.01.008.

Van der Hal N., A. Asaf, A.Dror (2017) exceptionally high abundances of microplastics in the oligotrophic Israeli Mediterranean coastal waters. Mar.Poll. Bull., *in press*.

Vandermeersch G, L. Van Cauwenberghe, C. Janssen, A. Marques, K. Granby, G. Fait, M. Kotterman, , J. Diogène K. Bekaert, J. Robbens, L. Devriese (2015) A critical view on microplastic quantification in aquatic organisms. Environ Res. 143(Pt B):46-55. doi: 10.1016/j.envres.2015.07.016.

Van Franeker J., C, Blaize, J.Danielsen, K.Fairclough, J.Gollan, N.Guse, (2011). Monitoring plastic ingestion by the northern fulmar Fulmarus glacialis in the North Sea. Env. Poll, 159, 2609–2615.

Votier, S., K.Archibald, G.Morgan, L.Morgan (2011). The use of plastic debris as nesting material by a colonial nesting seabird and associated entanglement mortality. Mar. Poll. Bull., 62, 168–172.

Wegner A., E.Besseling, E.Foekema, P.Kamermans, A.Koelmans (2012) Effects of nanopolystyrene on the feeding behavior of the blue mussel (*Mytilus edulis L.*). Environ. Toxicol. Chem./ SETAC 31 (11), 2490-2497.

Werner S., A.Budziak, J. Van Franeker, F. Galgani, G. Hanke, T. Maes, M. Matiddi, P. Nilsson,

L.Oosterbaan, E.Priestland, R.Thompson, J.Veiga; T.Vlachogianni (2017) Harm caused by marine litter, MSFD GES TG Marine Litter, Thematic Report, Technical report by the European commission/ Joint Research Centre, in press.

Wesch C., K.Bredimus, M.Paulus, R.Klein (2016) Towards the suitable monitoring of ingestion of microplastics by marine biota, A review. Env. Poll., 218, 1200-1208

Zambianchi E, I.Iermano, S. Aliani (2014) Marine litter in the Mediterranean Sea, An Oceanographic perspective. In Ciesm Workshop N°46 (Coordination F Galgani), Tirana, 18-21 juin 2014, 172 p.

ANNEXE

ANNEXE I: ABREVIATIONS

LIST OF ABREVIATIONS / ACCRONYMS

GES Good Environmental Status

MSFD Marine Strategy Framework Directive

ICC International Coastal Cleanup

MIO-ECSDE Mediterranean Information Office for Environment, Culture and Sustainable Development

NGO Non-Governmental Organisation

GAP Global Action Programme

RPML Regional Plan on Marine Litter Management in the Mediterranean



