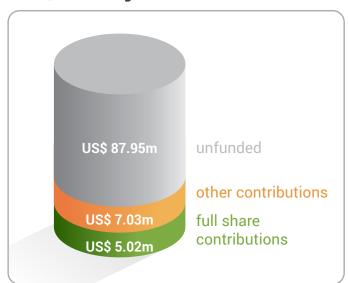
The Environment Fund is a true green investment – and benefits all nations.



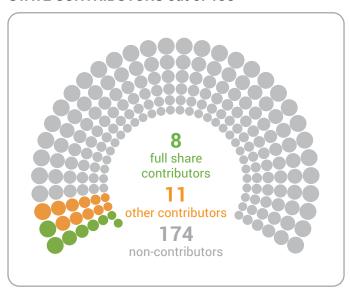
# **ENVIRONMENT FUND**

2022 CONTRIBUTIONS AS AT 28 FEBRUARY 2022 INTERNAL REPORT

## INCOME vs UNFUNDED BALANCE of US\$ 100m budget



## NUMBER AND CATEGORY OF MEMBER STATE CONTRIBUTORS out of 193

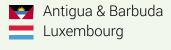


#### **TOP 15 CONTRIBUTIONS**

<ul> <li>Belgium</li> <li>Germany</li> <li>Canada</li> <li>Austria</li> <li>Luxembourg</li> </ul>	\$4.54m \$3.88m \$2.42m \$0.34m \$0.28m	6 Slovenia 7 Slovakia 8 Portugal 9 Peru 10 Malaysia	\$0.14m \$0.11m \$0.10m \$0.08m \$0.04m	11 ₩ Iceland 12 Lithuania 13 Mauritius 14 Trinidad & Tobago 15 South Africa	\$0.04m \$0.03m \$0.02m \$0.02m \$0.01m

#### **CONTRIBUTIONS EQUAL TO FULL SHARE \*\*\***

*	Albania	
#-	Iceland	





	Eritrea
•	Slovenia

#### **TOP INCREASES \*\***

Trinidad & Tobago 200%

Portugal 100%

Luxembourg 1%

### **MULTI-YEAR PLEDGES**

■ Austria■ Belgium

■ Canada

### **COMEBACKS**

😝 Antigua & Barbuda

Peru

## **OTHER CONTRIBUTIONS**

Bulgaria



 $<sup>{}^{\</sup>star}\textit{Amounts based on pledges, to be confirmed at the time of payment including possible effect of exchange rate fluctuation}$ 

<sup>\*\*</sup> Based on percentage increase from previous year's contribution

<sup>\*\*\*</sup> full share as per the Environment Fund Voluntary Indicative Scale of Contributions (VISC)