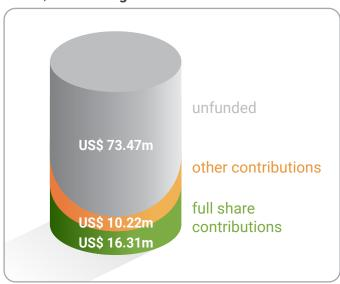


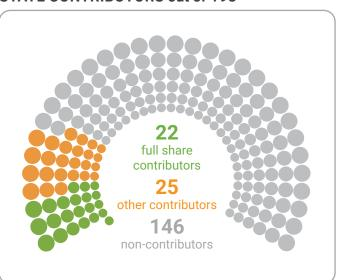
ENVIRONMENT FUND

2022 CONTRIBUTIONS AS AT 31 MAY 2022 REPORT

INCOME vs UNFUNDED BALANCE of US\$ 100m budget



NUMBER AND CATEGORY OF MEMBER STATE CONTRIBUTORS out of 193



TOP 15 CONTRIBUTIONS

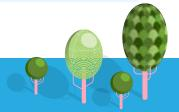
1	France*	7.55m	6	Japan*	1.47m	11 Luxembourg	0.28m				
2	Belgium*	4.50m	7	Ireland	0.60m	12 Kuwait	0.20m				
3	Germany	3.88m	8	💥 Australia*	0.57m	13 Slovenia	0.14m				
4	Norway*	3.00m	9	Mexico	0.50m	14 Slovakia	0.11m				
5	Canada	2.47m	10	Austria*	0.44m	15 Portugal*	0.10m				

CONTRIBUTIONS EQUAL TO FULL SHARE ***

CONTRIBUTIONS EQUAL TO TOLE STAKE										
*	Albania	€	Cyprus		Ireland		Seychelles			
এ	Angola	0	Eritrea		Latvia	•	Slovenia			
*	Antigua and Barbuda		Fiji*		Luxembourg	•	Timor-Leste			
Ψ	Barbados*		France*		Mauritius		United Republic of Tanzania			
	Belgium*	+ +	Georgia	*	Myanmar					
•	Belize	+	Iceland	#	Norway*					

TOP INCREASES **

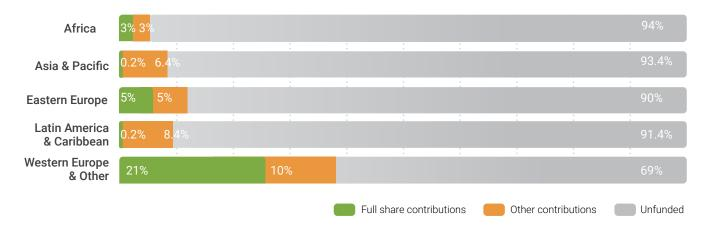
	Trinidad and Tobago*	200%		Austria*	21%		Luxembourg	1%
•	Portugal*	100%	•	Japan*	14%	*	Canada	1%





CONTRIBUTIONS AT REGIONAL LEVEL

(in % of total funds requested)



NUMBER OF COUNTRIES BY REGION

(by status of their contribution)

