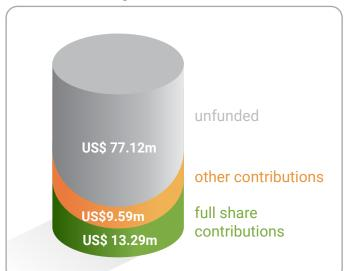
The Environment Fund is a true green investment – and benefits all nations.

environment programme

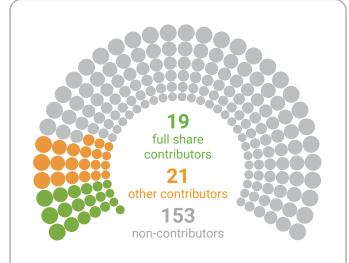
ENVIRONMENT FUND

2022 CONTRIBUTIONS AS AT 30 APRIL 2022 REPORT

INCOME vs UNFUNDED BALANCE of US\$ 100m budget



NUMBER AND CATEGORY OF MEMBER STATE CONTRIBUTORS out of 193



TOP 15 CONTRIBUTIONS

1		France*	
2		Belgium*	
3		Germany	
4		Canada	
5	•	Japan*	

\$7.55m \$4.50m \$3.88m \$2.47m \$1.47m 1

6 I Ireland
7 II Mexico*
8 Austria*
9 Luxembourg
10 Kuwait

\$0.60m	
\$0.50m	
\$0.44m	
\$0.28m	
\$0.20m	

 11
 Slovenia
 \$0.14m

 12
 Slovakia
 \$0.11m

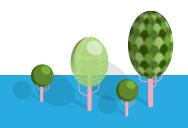
 13
 Portugal*
 \$0.10m


 14
 Peru
 \$0.08m

 15
 Kazakhstan
 \$0.07m

CONTRIBUTIONS EQUAL TO FULL SHARE *** 🕷 Albania Eritrea Mauritius Seychelles 💷 Fiji* Angola Slovenia France Mantigua and Barbuda Timor-Leste Iceland Ψ Barbados* Ireland United Republic of Tanzania Belaium* Latvia Belize Luxembourg Cyprus

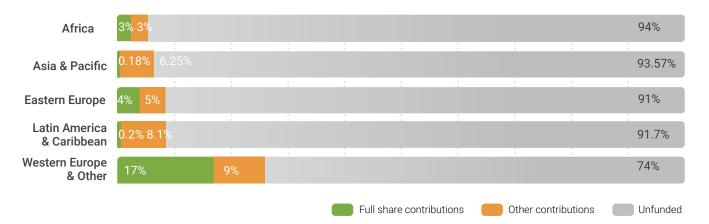
TOP INCREASES **						
Trinidad and Tobago* 200%	Austria*	21%	Luxembourg 1%			
Portugal* 100%	Japan*	14%	Canada 1%			





CONTRIBUTIONS AT REGIONAL LEVEL

(in % of total funds requested)



NUMBER OF COUNTRIES BY REGION (by status of their contribution)

