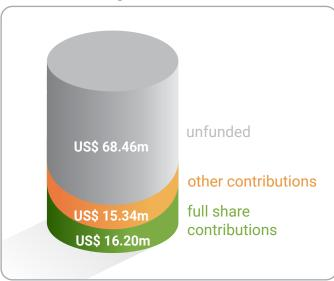


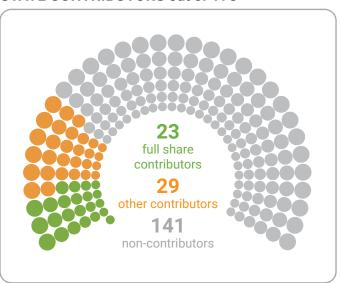
ENVIRONMENT FUND

2022 CONTRIBUTIONS AS AT 30 JUNE 2022 **REPORT**

INCOME vs UNFUNDED BALANCE of US\$ 100m budget



NUMBER AND CATEGORY OF MEMBER **STATE CONTRIBUTORS out of 193**



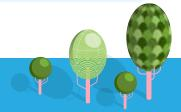
TOP 15 CONTRIBUTIONS


1 France	7.55m	6 🙀 Canada	2.47m	11 Mexico	0.50m
2 Belgium	4.20m	7 Japan	1.47m	12 Austria	0.42m
3 - Switzerla	and* 4.03m	8 Russian Federa	ation* 0.90m	13 🗮 New Zealand*	0.36m
4 Germany	/ 3.88m	9 Ireland	0.60m	14 Luxembourg	0.28m
5 Norway	3.00m	10 Australia	0.55m	15 Kuwait	0.20m

CONTRIBUTIONS EQUAL TO FULL SHARE ***							
X	Albania	0	Eritrea		Latvia		Seychelles
<u>Q</u>	Angola		Fiji*		Luxembourg	0	Slovenia
*	Antigua and Barbuda		France		Mauritius	+	Switzerland*
Ψ	Barbados*	+ +	Georgia	*	Myanmar	•	Timor-Leste
	Belize	-	Iceland	*	New Zealand*		United Republic of Tanzania
€	Cyprus		Ireland	#	Norway		

TOP INCREASES **

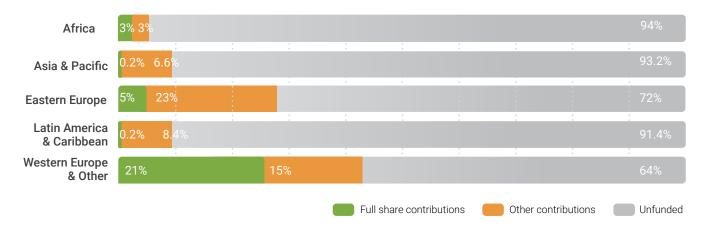
Trinidad and Tobago	200%	Austria	15%	Luxembourg	1%
Portugal*	100%	Japan*	14%	Canada	1%





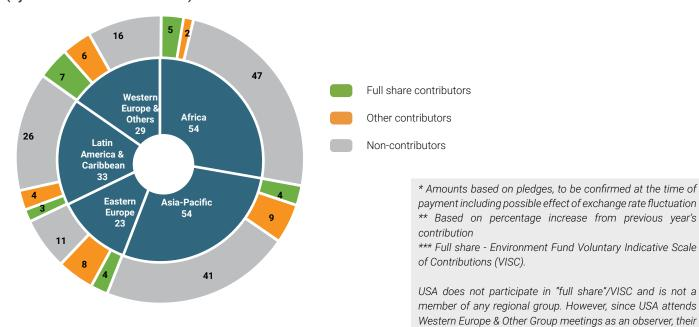
CONTRIBUTIONS AT REGIONAL LEVEL

(in % of total funds requested)



NUMBER OF COUNTRIES BY REGION

(by status of their contribution)



contributions are reported as part of the WEOG summary.