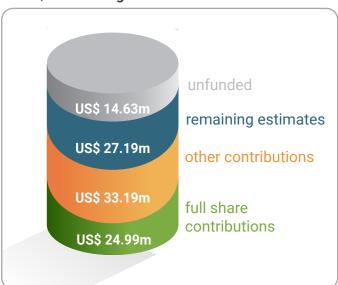


# **ENVIRONMENT FUND**

2022 CONTRIBUTIONS AS AT 31 AUGUST 2022 INTERNAL REPORT

#### **INCOME vs UNFUNDED BALANCE** of US\$ 100m budget



#### NUMBER AND CATEGORY OF MEMBER **STATE CONTRIBUTORS out of 193**



### **TOP 15 CONTRIBUTIONS**

1 Germany	\$7.91m	6 United Kingdom	\$4.46m	11 China \$1.35m
2 United States of America*	\$7.60m	<b>7</b> ■ Belgium	\$4.20m	12 Russian Federation* \$0.90m
<b>3</b> ■ France	\$7.55m	8 - Switzerland*	\$4.03m	13   Ireland \$0.60m
4 H Norway*	\$7.09m	9 🙌 Canada	\$2.47m	<b>14</b> Australia \$0.55m
5 Sweden	\$4.87m	10 • Japan	\$1.47m	<b>15</b> ■•■ Mexico \$0.50m

#### **CONTRIBUTIONS ABOVE FULL SHARE**

■ Norway\*


## CONTRIBUTIONS EQUAL TO FULL SHARE

- Albania
- Angola
- Antigua and Barbuda
- Barbados\*
- Belize
- Botswana
- Cyprus
- Dominican Republic\*

- Eritrea
- 🗯 Fiji
- France
- ## Georgia
- Guyana
- **Iceland** Ireland
- Jordan

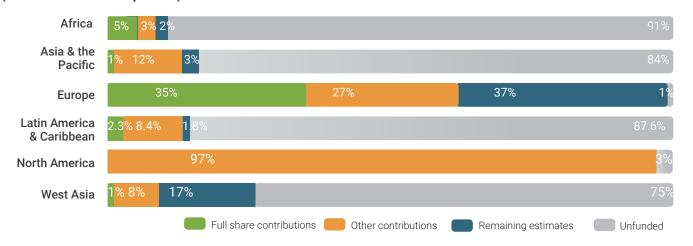
- Latvia
- Luxembourg
- Mauritius
- Micronesia (Federated States of)\*
  Switzerland\*
- Mozambique
- Myanmar Myanmar New Zealand\*
- San Marino

- Serbia\*
- Seychelles
- Slovenia
- Timor-Leste
- United Kingdom
- United Republic of Tanzania
- Uruguay



#### **CONTRIBUTIONS AT REGIONAL LEVEL**

(in % of total funds requested)



#### NUMBER OF COUNTRIES BY REGION

(by status of their contribution)

