# THE THIRD SESSION OF THE INTERGOVERNMENTAL NEGOTIATING COMMITTEE (INC-3) TO DEVELOP AN INTERNATIONALLY LEGALLY BINDING INSTRUMENT ON PLASTIC POLLUTION, INCLUDING IN THE MARINE ENVIRONMENT

## **INDICO REGISTRATION GUIDE**

This guide is for registrants who would like to attend the meeting in person in Nairobi, Kenya

#### I. Creating and INDICO Account

For the third session of the intergovernmental negotiating committee (INC-3) to develop an internationally legally binding instrument on plastic pollution, including in the marine environment, registration system runs on the Indico platform. To register for this meeting, **first-time users** need to first create an account as shown below. If you have an INDICO account, please move to page 4 of this Annex.

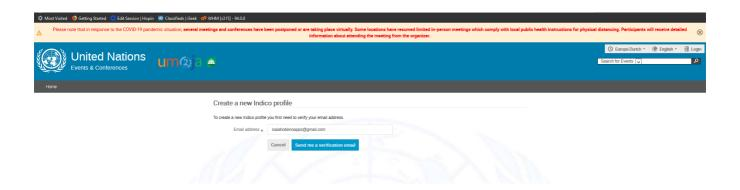
- 1. Use Mozilla Firefox or Google Chrome browsers.
- 2. Kindly use the **registration link by choosing the appropriate registration category** under the 'Registration' page in the INC-3 webpage to create an account.
- 3. Click login on the top right corner.



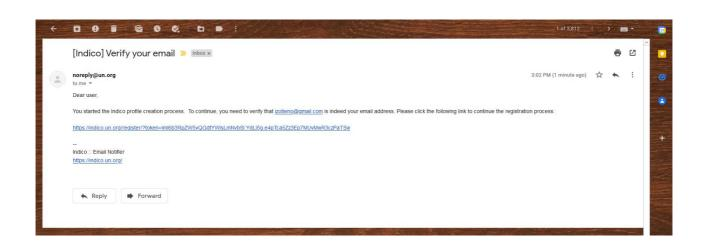
4. For first-time users, click on create an Indico account as shown below.



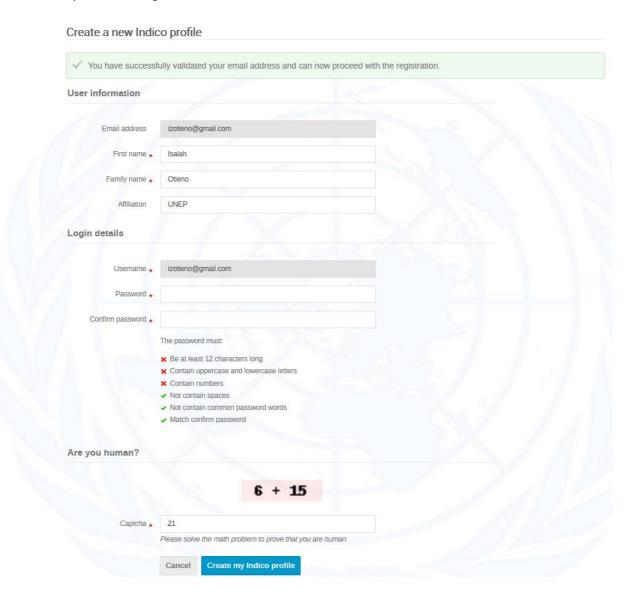
5. Enter your email address in the presented field to receive further details on the next steps.



6. An email similar to the one below will be sent to your email account. Click on the link to verify your email account.



7. A page with fields to complete your INDICO account creation as shown below will open upon clicking the above-mentioned link. Please fill the data as per requirement on the page to proceed to registration.



#### II. Registering for the third session of the INC on Plastic Pollution

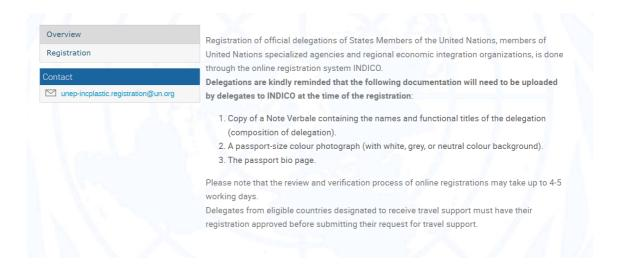
To register for the third session of the Intergovernmental Negotiating Committee to develop an international legally binding instrument on plastic pollution, including in the marine environment please follow the instructions as detailed below:

- 1. Use Mozilla Firefox or Google Chrome browsers.
- 2. Kindly use the **registration link by choosing the appropriate registration category** under the 'Registration' page in the INC-3 webpage to create an account.
- 3. Login into you INDICO account by clicking login on the top right corner using your registration details.

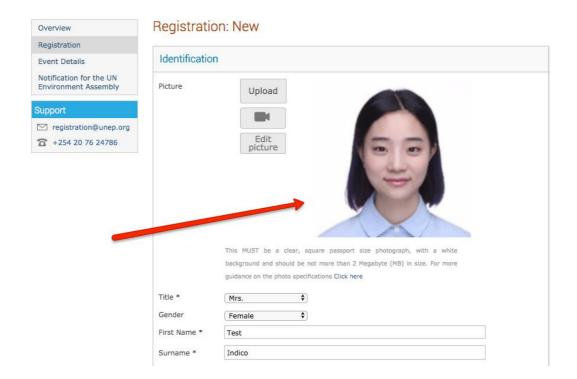


4. On successful login to Indico, you will be presented with a registration form to fill out. All registrations are required to attach the necessary credentials, as per the guidance on the overview page of the registration portal, as indicated below.

Please note that all participants will be required to upload a **Note Verbale** with the composition of the delegation with the names and functional titles of the nominated delegates.

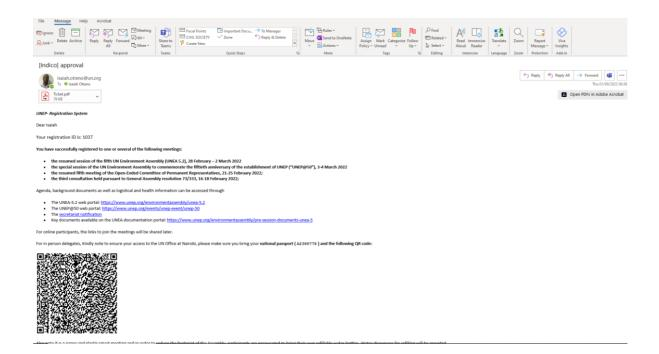


Please fill in all relevant fields. Mandatory fields are marked with "\*".
 Kindly make sure that you upload the right picture as shown below. Use the below link for guidance: <a href="http://wedocs.unep.org//handle/20.500.11822/21753">http://wedocs.unep.org//handle/20.500.11822/21753</a>




### III. Downloading Your E-Ticket

On approval of your registration, you will get an email with a QR code similar to the one shown below:



16 February to 04 March 2022 Mässvägen 1, Älvsjö, Stockholm, Sweden Telephone: +46 8 749 41 00

# **UN EVENT PASS**



**Mr. Isaiah Otieno**Secretariat of the Assembly
Division or Office

Please print this or have it on your mobile device. Please present the UN EVENT PASS and a valid passport or identification card with a photograph at the meeting venue to receive with meeting badge.