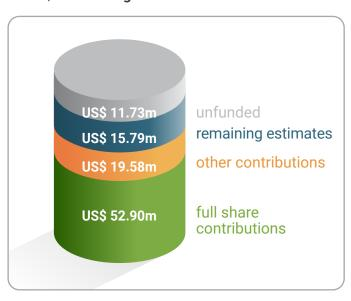
The Environment Fund is a true green investment – and benefits all nations.

ENVIRONMENT FUND

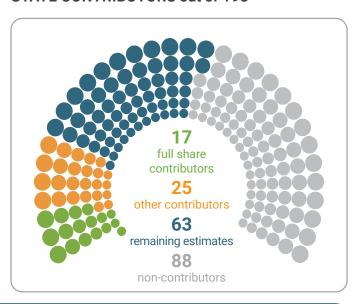
2023 CONTRIBUTIONS AS AT 31 AUGUST 2023 INTERNAL REPORT



INCOME vs UNFUNDED BALANCE of US\$ 100m budget



NUMBER AND CATEGORY OF MEMBER STATE CONTRIBUTORS out of 193



TOP 15 CONTRIBUTIONS

Netherlands (KOT)GermanyFrance	\$8.1m \$7.6m	7 Belgium*8 Switzerland9 Sweden	\$4.4m \$4.0m \$3.9m	11 + Finland 12 Spain 13 China 14 Australia	\$2.3m \$1.4m \$1.3m \$1.0m
5 Denmark*	\$7.4m	10 【◆】 Canada	\$2.8m	15 ■ Ireland	\$0.6m

CONTRIBUTIONS ABOVE FULL SHARE ***

Canada	Denmark*	≡ Kenya	Norway	Peru	United Kingdom*
--------	----------	----------------	--------	------	-----------------

CONTRIBUTIONS EQUAL TO FULL SHARE ***

■ Belgium*	■ France	■■ Ireland	Mauritius	Slovenia	✓ Tanzania (URO)*
^{≋ls} ₹ Fiii	Guvana	Latvia	Netherlands (KOT)	Switzerland	

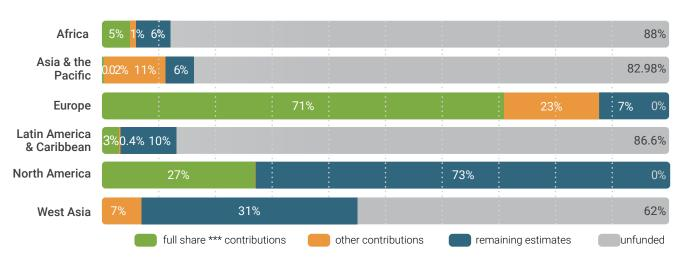
TOP INCREASES **

(å)	Peru	153%	*	Canada	1	4%		Belgium*	5 %
≱ ≰	Australia	81%		Denmark*	1	3%		United Kingdom*	4%
	Norway	76%	(数)	Spain	1	0%		Netherlands (KOT)	3%
" ●"	Republic of Korea	16%		Guyana	6	%	•	Germany	2%

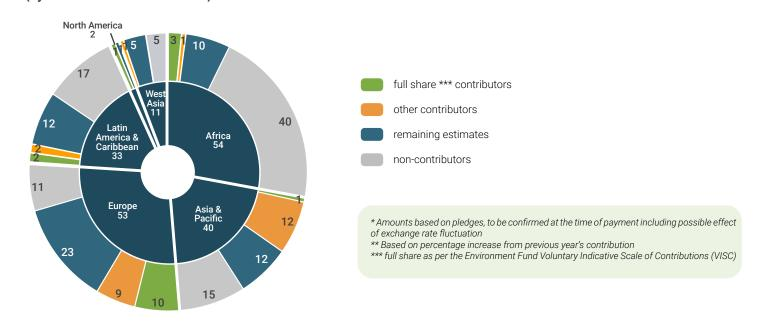
MULTI-YEAR PLEDGES	COMEBACKS	OTHER CONTRIBUTIONS						
Belgium Canada Denmark Netherlands (KOT) South Africa	Kenya	Chile Croatia Hungary India*	Indonesia Japan Kazakhstan Kuwait	Malaysia Micronesia (FSO) Philippines	Portugal Singapore Slovakia Thailand	Iran (IRO)* Trinidad & Tobago		

CONTRIBUTIONS AT REGIONAL LEVEL

(in % of total funds requested)



NUMBER OF COUNTRIES BY REGION (by status of their contribution)



UNEP - Your Partner for People and Planet

The popular booklet is now updated in a 2023 edition – and is also available in French and **Spanish**! It gives an overview of UNEP – our mission, vision, strategy – highlighting important milestones over the last 50 years, and making the case for why we are a partner of choice, and why core contributions matter in ensuring UNEP delivers results in support of people and planet.

