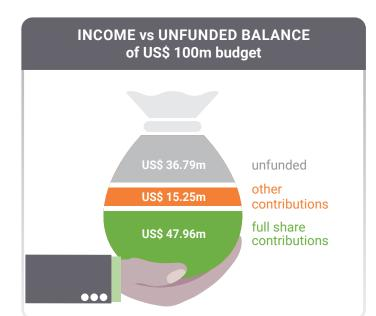
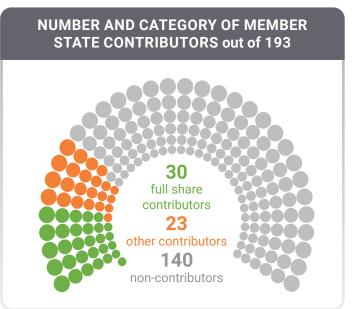


CONTRIBUTIONS AS AT 30 JUNE 2024

THE ENVIRONMENT
FUND IS A TRUE GREEN
INVESTMENT –
AND BENEFITS ALL
NATIONS








TOP 15 CONTRIBUTIONS					
1 Norway*	\$12.4m	6 Sweden*	\$5.1m	11 🔅 Republic of Korea* \$0.6	m
2 Netherlands	\$10.3m	7 ■ Belgium	\$4.3m	12 ■•■ Mexico \$0.5i	m
3 Germany*	\$8.0m	8 Canada	\$2.3m	13 = Austria \$0.4	m
4 ■ France*	\$7.6m	9 Spain*	\$1.4m	14 Czechia \$0.3	m
5 Denmark	\$7.4m	10 5 Australia	\$1.0m	15 Philippines \$0.2	m

CONTRIBUTIONS ABOVE AND EQUAL TO FULL SHARE**						
Armenia	Dominican Republic	Iceland	Malta	Netherlands	Saint Kitts & Nevis	
Belgium	Eswatini	Kenya	Mauritius	Norway*	Saint Lucia	
Belize	Fiji	Latvia	Monaco*	Palau	Slovenia	
Denmark France*		Lithuania	Mongolia	Peru	Somalia	
Dominica	Gambia*	Maldives	Nauru	Philippines	Sweden*	

OTHER CONTRIBUTIONS					
Australia	Croatia*	Kuwait	Republic of Korea*	Thailand	
Austria	Czechia	Malaysia	Singapore	Trinidad & Tobago	
Botswana*	Germany*	Mexico	Slovakia	Viet Nam	
Bulgaria	Hungary*	Pakistan	South Africa*		
Canada	Kazakhstan	Portugal	Spain*		

		20.49/	Dhilinnings	20/	A
	*	324%	Philippines	3%	Austria
	*SII	50 %	Portugal	3%	Belgium
	ASI	48%	Saint Lucia	3%	Denmark
	RE	26%	Dominican Republic	3%	Fiji
	S	22%	Republic of Korea*	1%	Norway*
	TOP INCREASES**	17 %	Mauritius	1%	Slovakia
	ĭ	10%	Lithuania		
		7 %	Thailand		
١					





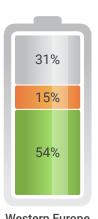












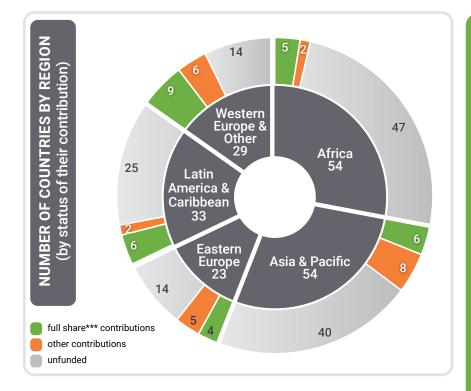


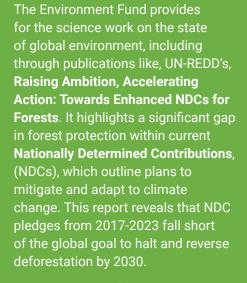
Africa

Eastern Europe

Latin America & Caribbean

Western Europe & Other







^{*} Amounts based on pledges, to be confirmed at the time of payment including possible effect of exchange

USA does not participate in VISC and is not a member of any regional group. However, since USA attends Western Europe & Other Group meetings as an observer, their contributions are reported as part of the WEOG summary.

^{**} Based on percentage increase from previous year's contribution

^{***} full share as per the Environment Fund Voluntary Indicative Scale of Contributions (VISC)