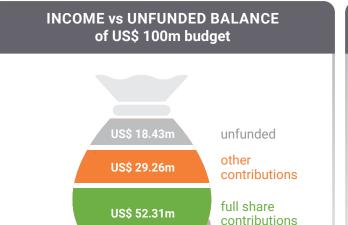
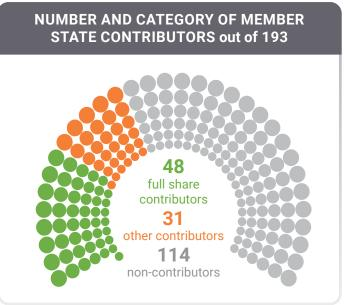
ENVIRONMENT FUND REPORT

CONTRIBUTIONS AS AT 30 SEPTEMBER 2024

THE ENVIRONMENT FUND IS A TRUE GREEN INVESTMENT – AND BENEFITS ALL NATIONS







TOP 15 CONTRIBUTIONS					
1 He Norway	\$12.2m	6 USA*	\$7.2m	11	\$2.3m
2 Netherlands	\$10.3m	7 Esweden	\$5.1m	12 Spain*	\$1.5m
3 Germany	\$8.0m	8 Belgium	\$4.3m	13 • Japan	\$1.4m
4 France	\$7.6m	9 • Switzerland	\$3.8m	14 China	\$1.3m
5 Denmark	\$7.4m	10 📕 📕 Italy	\$3.3m	15 🐺 Australia	\$1.0m

CONTRIBUTIONS ABOVE AND EQUAL TO FULL SHARE***						
Albania	Dominica	Iceland	Luxembourg	Morocco	Peru	
Armenia	Dominican Republic	Iraq	Madagascar	Nauru	Philippines	
Belgium	Eswatini	Italy	Maldives	Nepal	Saint Kitts & Nevis	
Belize	Fiji	Jamaica	Malta	Netherlands	Saint Lucia	
Bhutan France		Jordan	Mauritius	New Zealand	Slovenia	
Bosnia & Herzegovina	Gambia	Kenya	Monaco*	Norway	Somalia	
Cyprus	Georgia	Latvia	Mongolia	Oman	Sweden	
Denmark	Grenada	Lithuania	Montenegro	Palau	Uruguay	
OTHER CONTRIBUTIONS						
Australia	China	Japan	Pakistan	Spain*	Viet Nam	
Austria	Croatia	Kazakhstan	Portugal	Switzerland		
Botswana*	Czechia	Kuwait	Republic of Korea*	Thailand		
Bulgaria	Germany	Malaysia	Singapore	Trinidad & Tobago		
Cambodia	Hungary	Mexico	Slovakia	Uganda		
Canada	Indonesia	Micronesia	South Africa*	USA*		

_	
40	
(41)	
ш	
$\overline{}$	
_	
$\mathbf{-}$	
⊢	

324 %	Philippines	7 %	Thailand
50 %	Portugal	6%	Uruguay
48%	Saint Lucia	4 %	Monaco*
29 %	Italy	3 %	China
29 %	Republic of Korea*	3 %	Austria
26 %	Dominican Republic	3 %	Fiji
17 %	Mauritius	3 %	Denmark
10%	Lithuania	3 %	Belgium
8%	Luxembourg	1%	Slovakia

MULTI-YEAR PLEDGES

Belgium Canada Denmark Monaco Netherlands South Africa

COMEBACKS

Belize Madagascar Cambodia Nepal Czechia Pakistan Dominica Palau Saint Kitts & Nevis Eswatini

Somalia Gambia Uganda Iraq

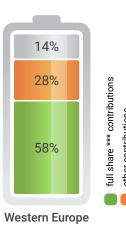
EVEL (in % of total funds requested **CONTRIBUTIONS AT REGIONAL**














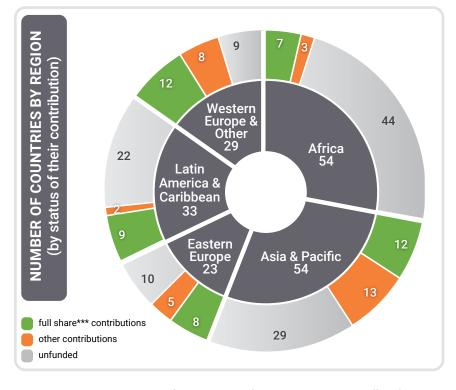


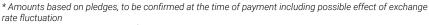
Asia & Pacific

Eastern Europe









^{**} Based on percentage increase from previous year's contribution

USA does not participate in VISC and is not a member of any regional group. However, since USA attends Western Europe & Other Group meetings as an observer, their contributions are reported as part of the WEOG summary.

As climate impacts intensify globally, the Emissions Gap Report 2024: No more hot air ... please! finds that nations must deliver dramatically stronger ambition and action - or the Paris Agreement's 1.5°C goal will be gone within a few years. The report, financed by the Environment Fund, is the 15th edition in a series that brings together many of the world's top climate scientists to look at future trends in greenhouse gas emissions and provide potential solutions to the challenge of global warming.



^{***} full share as per the Environment Fund Voluntary Indicative Scale of Contributions (VISC)