

Economy-Wide Material Flow Accounts (EW-MFA)

11-15 November 2024 | Quito, Ecuador

Mónica Luz Ureña

What's Economy-Wide Material Flow Accounts (EW-MFA)?


EW-MFA represents a framework for measuring the natural resources extraction, the natural resources trade and the flows of waste and emissions to the environment.

EW-MFA deliver a comprehensive overview of the interaction of a domestic economy with the natural environment and the economy of the rest of the world in terms of flows of materials, waste and emissions.

EW-MFA summarize the situation of natural resources in terms of extraction, trade and final destination.

EW-MFA data sets are basic for calculating SDG indicators related to resource productivity (SDG 8.4) and sustainable use of natural resources (SDG 12.2).







International Methodology

Global manual on EW-MFA:

UNEP (2023). The use of natural resources in the economy: A Global Manual on Economy-Wide Material Flow Accounting

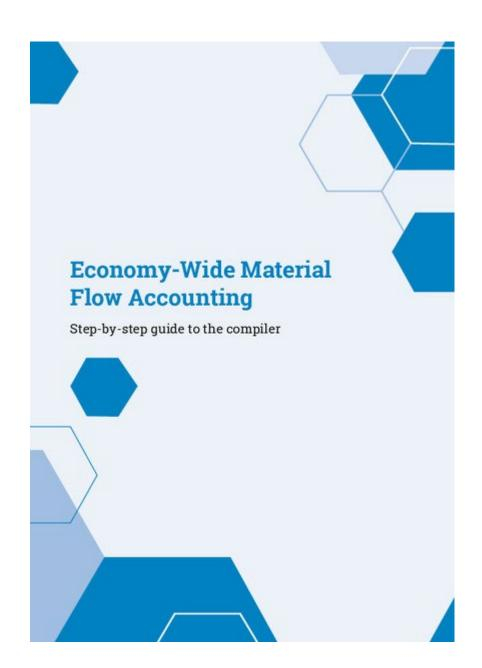
- First published in 2021
- Revised in 2023













Methodological support

Step by step guide for compilers

<u>UNEP (2024). Economy-Wide Material Flow Accounting. Step-by-step guide to the compiler</u>

Published in 2024

Data collection tool for national use





United Nations Environment Programme

QUESTIONNAIRE ON ECONOMY-WIDE MATERIAL FLOW ACCOUNTS for the SDG indicators 8.4.1/12.2.1 and 8.4.2/12.2.2

(EW-MFA Questionnaire for SDGs)

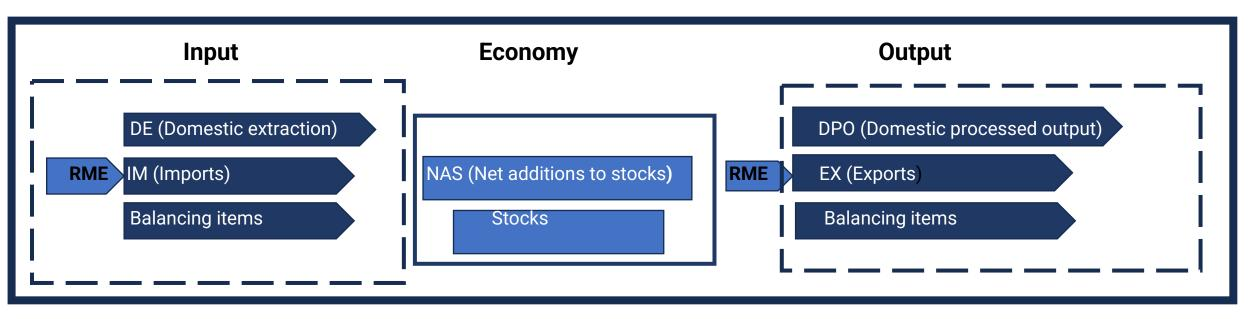
Country:	
Deadline for returning the EW-MFA Questionnaire for SDGs:	
If you have any questions, please contact us at the following email address:	unep-ewad-sdgs@un.org

TABLE OF CONTENTS

Sheet	Title	Status	
Intro & Contents	Introduction and table of contents	for information	
Methodology & Guidance	Methodological sources and guidance for working with this Questionnaire	for information	
Description & Definitions	Description of tables and definitions	for information	
Table A	Domestic extraction	to review / re-fill in	
Table B	Imports of materials	to review / re-fill in	
Table C	Exports of materials	to review / re-fill in	
Table D	Headline indicators	filled automatically	
Table E	Material flow accounts in raw material equivalents	to review / re-fill in	
Table F	Supplementary information from the country	to fill in	

Last update: June 1, 2024

Simplified structure of EW-MFA



Unused extraction (not included)



Indicators based on EW-MFA



Domestic extraction (DE)

Imports (IM)

Exports (EX)

Direct material input (DMI) = DE + IM

Domestic material consumption (DMC) = DE + IM - EX

Physical trade balance (PTB) = IMP -EX

Domestic processed output (DPO)


Material productivity = PIB / DMC

Material intensity = DMC / PIB





Global Material Flows Database



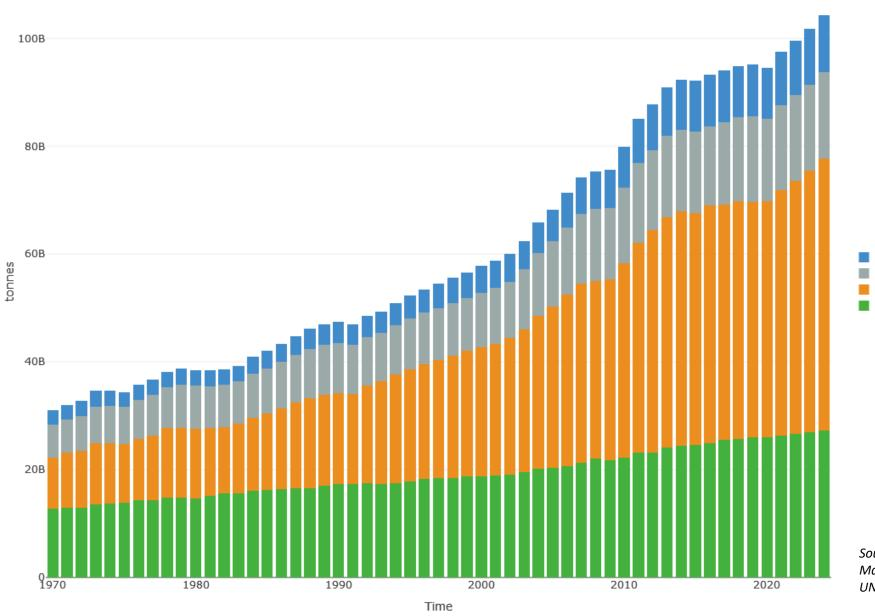


Global Material Flows Database

Supporting evidence-based decision-making by policy and business communities

Here

- Coverage: 217 countries/territories
- Period: 1970 2024
- Aligned with the SEEA Central Framework
- Provides indicators on extraction and direct trade of raw materials, as well as indirect trade flows (including material footprints)
- Material categories: biomass, fossil fuels, metals, non-metallic minerals (disaggregated into 13 sub-categories)
- Main data sources: FAO, UNSD, UN COMTRADE, IEA, US EIA, World Mining Data, British Geological Survey, US **Geological Survey**





Sources: MaterialFlows.net UNEP-IRP Global Material Flows Database

Fossil fuels

Biomass

Non-metallic minerals

Vinculation with public policies

- 1. What is the amount of extracted natural resources?
- 2. What are the categories of extracted natural resources?
- 3. How does the economy depend on imports?
- 4. What are the materials exported?
- 5. What materials are consumed in the country?
- 6. What is the amount of waste going to the environment?



Data sources - **DOMESTIC EXTRACTION**

BIOMASS

Crops (cereals, roots, sugar crops, pulses, tobacco...)

Crop residues (staw, grazed biomass...)

Wood

Wild harvest (wild fish catch, wild aquatic plant harvest...)

METALLIC MINERALS: Iron, Aluminium, other metal ores

NON-METALLIC MINERALS: Ornamental or building stone, salt, gypsum, clays...

FOSSIL FUELS



Data sources - TRADE OF MATERIALS

IMPORTS

EXPORTS



Data sources - MATERIAL OUTFLOWS

EMISSIONS TO AIR: CO2, CH4, N2O, NOx, HFCs, PFCs, SF6, CO...

WASTE LANDFILLED (UNCONTROLLED): municipal waste (uncontrolled) and industrial waste (uncontrolled).

EMISSIONS TO WATER: N, P, heavy metals, organic materials and dumping of materials at sea

DISSIPATIVE USE OF PRODUCTS

DISSIPATIVE LOSSES



Data sources - MATERIAL OUTFLOWS

DISSIPATIVE USE OF PRODUCTS

Organic fertilizer (manure)

Mineral fertilizer

Sewage sludge

Compost

Pesticides

Seeds

Salt and other thawing materials spread on roads

Solvents, laughing gas and other



Data sources - MATERIAL OUTFLOWS

DISSIPATIVE LOSSES

Abrasion from tyres and brakes

Losses of materials due to corrosion, abrasión and erosión of buildings

Losses of roducts during transportation (chemicals)

Gas pipeline transport losses



EXCEL Tool for EW-MFA calculation

Table A- Domestic Extraction

Table B – Imports

Table C - Exports

Table D - Material outflows

Table E – Balancing items

Table F - Indicators



IDENTIFICATION OF DATA SOURCES

NEEDED DATA	INSTITUTION	AVAILABLE DATA	VALIDATED DATA
BIOMASS			
METALLIC MINERALS			
NON-METALLIC MINERALS			
FOSSIL FUELS			
IMPORTS			
EXPORTS			
AIR EMISSIONS			
WASTE LANDFILLED (UNCONTROLLED)			
EMISSIONS TO WATER			
DISSIPATIVE USE OF PRODUCTS			
DISSIPATIVE LOSSES			



Thank you for your attention



Mónica Luz Ureña

monica.luzure@gmail.com